

FISCAL YEAR 2022/2023 Consolidated Annual Performance Evaluation Report (CAPER) HUD CDBG, ESG and HOME Grant Programs

City of Moreno Valley City Manager's Office Grants Division 14177 Frederick Street Moreno Valley, CA 92553

Table of Contents

Consolidated Annual Performance and Evaluation Report 2022/23

CR-05 - Goals and Outcomes	2
CR-10 - Racial and Ethnic composition of families assisted	
CR-15 - Resources and Investments 91.520(a)	9
CR-20 - Affordable Housing 91.520(b)	16
CR-25 - Homeless and Other Special Needs 91.220(d, e); 91.320(d, e); 91.520(c)	19
CR-30 - Public Housing 91.220(h); 91.320(j)	22
CR-35 - Other Actions 91.220(j)-(k); 91.320(i)-(j)	24
CR-40 - Monitoring 91.220 and 91.230	29
CR-45 - CDBG 91.520(c)	31
CR-50 - HOME 24 CFR 91.520(d)	32
CR-58 – Section 3	34
CR-60 - ESG 91.520(g) (ESG Recipients only)	36

Attachments

Attachment 1 - HUD ESG CAPER FY 2022, HUD ESG-CV CAPER 2022 Q8, 2023 Q9, 2023 Q10, 2023 Q11

Attachment 2 - Integrated Disbursement & Information System (IDIS) Reports, Section 3

Attachment 3 - Community Development Block Grant (CDBG) Map, FY20-21 Affordable Housing Compliance Monitoring Report

Attachment 4 - Citizen Participation, Proof of Public Notice

CR-05 - Goals and Outcomes

Progress the jurisdiction has made in carrying out its strategic plan and its action plan. 91.520(a)

This could be an overview that includes major initiatives and highlights that were proposed and executed throughout the program year.

The City of Moreno Valley (City) participates as an entitlement agency receiving direct funding from the U.S. Department of Housing and Urban Development (HUD) for the following three (3) federal entitlement programs: Community Development Block Grant (CDBG) Program, Home Investment Partnerships (HOME) Program, Emergency Solutions Grants (ESG) Program. The City also participates in two (2) CARES Act programs: Community Development Block Grant – Coronavirus (CDBG-CV) Program, Emergency Solutions Grants -Coronavirus (ESG-CV) Program. During 2022/23, Moreno Valley was committed to maximizing existing resources and opportunities to achieve a better quality of life for its low-to-moderate income residents.

At the end of the fifth year of the 2018-23 Consolidated Plan the City was successful in accomplishing the following:

Achieve Fair Housing for All: 5-Yr Goals: Provide fair housing and landlord/tenant services to 23,500 households on their rights and responsibilities. Annual Goals: Assist 4,050 households. Actual 2022/23: The City assisted 3,739 households.

Address Homelessness: 5-YR Goal: To assist 800 homeless persons and persons threatened with homelessness. Annual Goal: 15 homeless persons benefited with Homelessness Prevention. Actual 2022/23: The City provided homelessness prevention to 45 persons. Street Outreach (Other) was provided to 22 persons. Overall Goal ESG-CV: 688 persons assisted with Homelessness Prevention, 58 beds for Emergency Shelter, 56 Households assisted for Rapid Rehousing and 358 for Street Outreach. Actual: ESG-CV for 2022/23: The City assisted 153 persons assisted with Homelessness Prevention, 55 beds for Emergency Shelter, 89 persons assisted for Tenant Based Rental Assistance/Rapid Rehousing and 22 persons for Street Outreach.

During 2022/23, the City continued to struggle to spend down its ESG-CV grant funds as it approached the September 30, 2023 ESG-CV expenditure deadline due to lack of affordable housing and qualified 50% AMI applicants in the City. As of the September 30, 2023, the City had expended approximately \$1.140 million (71%) of the \$1.604 million for ESG-CV authorized activities and \$166,718 (70%) of the \$237,398 authorized for ESG-CV administration. The City is prepared for the recapture by HUD of all unexpended funds, as required by CARES Act guidance.

Improve the condition of existing housing stock: 5-YR Goals: Rehabilitate 16 rental units; rehabilitate 90 homeowner housing. Annual Goals: Rehabilitate 30 homeowner housing units. Actual 2022/23: The City rehabilitated 25 homeowner housing including 9 homes with energy efficiency solar systems. Neighborhood Cleanup benefitted 51,955 persons.

Improve the well-being of persons: 5-YR Goal: Assist 290,000 persons. Annual Goal: Benefit 92,096 persons. Actual 2022/23: The City aided 60,700 individuals through public services.

Promote Economic Development Activities: 5-YR Goals: To create or retain 100 low-to moderate income jobs and assist 390 businesses. Annual Goals: There were no goals created for 2022/23.

Public Facilities and Infrastructures: 5-YR Goals: To assist 55,000 persons through public facility/improvement projects. Annual Goals: benefit 18,980 persons. Actual 2022/23: Facilities and Infrastructure improvements completed in 2022/23 benefited cumulatively 43,620 persons.

Comparison of the proposed versus actual outcomes for each outcome measure submitted with the consolidated plan and explain, if applicable, why progress was not made toward meeting goals and objectives. 91.520(g)

Categories, priority levels, funding sources and amounts, outcomes/objectives, goal outcome indicators, units of measure, targets, actual outcomes/outputs, and percentage completed for each of the grantee's program year goals.

Goal	Category	Source / Amount	Indicator	Unit of Measure	Expected - Strategic Plan	Actual – Strategic Plan	Percent Complete	Expected - Program Year	Actual – Program Year	Percent Complete
Achieve Fair Housing for All	Non-Housing Community Development	CDBG: \$	Public service activities other than Low/Moderate Income Housing Benefit	Persons Assisted	23500	23353	99.37%	4050	3739	92.32%
Address Homelessness	Homeless	ESG: \$	Tenant-based rental assistance / Rapid Rehousing	Households Assisted	800	0	0.00%	0	0	N/A

Address Homelessness	Homeless	ESG: \$	Homelessness Prevention	Persons Assisted	800	111	13.88%	15	45	300.00%
Address Homelessness	Homeless	ESG: \$	Other	Other	1600	64	4.00%	0	22	N/A
Improve the condition of existing housing stock	Housing	CDBG: \$ / HOME: \$	Rental units rehabilitated	Household Housing Unit	16	4	25.00%	0	0	N/A
Improve the condition of existing housing stock	Housing	CDBG: \$ / HOME: \$	Homeowner Housing Rehabilitated	Household Housing Unit	90	162	180.00%	30	25	83.33%
Promote Economic Development Activities	Non-Housing Community Development and City Economic Development	CDBG: \$	Jobs created/retained	Jobs	100	50	50.00%	0	0	N/A
Promote Economic Development Activities	Non-Housing Community Development and City Economic Development	CDBG: \$	Businesses assisted	Businesses Assisted	390	426	109.23%	0	0	N/A
Public Facilities and Infrastructure Activities	Non-Housing Community Development	CDBG: \$ / HOME: \$ / ESG: \$	Public Facility or Infrastructure Activities other than Low/Moderate Income Housing Benefit	Persons Assisted	11000	622078	5,655.25%	18980	43620	229.82%

Public Services Activities	Non-Housing Community Development	CDBG: \$ / HOME: \$ / ESG: \$	Public service activities other than Low/Moderate Income Housing Benefit	Persons Assisted	300000	454024	151.34%	92096	60700	65.91%
Public Services Activities	Non-Housing Community Development	CDBG: \$ / HOME: \$ / ESG: \$	Homeless Person Overnight Shelter	Persons Assisted	0	59	N/A	0	0	N/A
Improve the condition of existing housing stock	Housing	CDBG: \$	Other	Other	0	0	N/A	0	51955	N/A

Table 1 - Accomplishments – Program Year & Strategic Plan to Date

Assess how the jurisdiction's use of funds, particularly CDBG, addresses the priorities and specific objectives identified in the plan, giving special attention to the highest priority activities identified.

The City's CDBG funds addressed the highest priority for the City's low-mod persons by providing services focused on fair housing related services, public safety and crime prevention, basic needs such as food and clothing, housing rehabilitation as well as public infrastructure improvements in low-mod communities. The City's 2022/23 achievements are commendable in the aftermath of the Coronavirus pandemic. With it CDBG funds, the City accomplished most of its public service goals to low-mod clientele for fair housing, housing rehabilitation and other basic needs. The City exceeded its goals for low-mod area activities with neighborhood cleanup and pavement rehabilitation. The City's 2022/23 ESG priorities focused on relieving homeless and the threat of homelessness. Homelessness activity goals were assisted with the winding down of the U.S Treasury's Emergency Rental Assistance (ERA) program. As such, the City was able to exceed its 2022/23 goal for homeless prevention by 373.33%.

Achieve Fair Housing for All:

The City's 5-Year 2018-23 ConPlan goal was to provide fair housing/landlord tenant services and anti-discrimination services to 23,500 low-and-moderate income persons in the City. Through its subrecipient, The Fair Housing Council of Riverside County, the City was successful in providing fair housing counseling to 23,353 low-mod persons through seminars and personal case management during the five years 2018-2023 including 3,739 persons served in 2022/23 to finish up the 5-Yr ConPlan.

Address Homelessness:

The City's 5-Year 2018-23 ConPlan goal was to assist 800 low-and-moderate income households with rapid rehousing (RRH), 800 persons with low-moderate income with homeless prevention (HP) in the form of short term rental assistance, and 1,600 persons with street outreach (SO) case management. These ESG grant programs were hampered by the Covid-19 pandemic sheltering-in-place health protocols and eviction moratorium that was active in California from early-2020 through early-2023. To exacerbate the situation, the two rounds of US Treasury Department Emergency Rental Assistance (ERA1 and ERA2) were received by the City in 2021 and allowed for a much less restrictive criteria for qualification (i.e. no eviction notice requirement) for applicants and a more extensive package of financial assistance to households who were behind in their rent due to the pandemic. Coupled with low vacancy rates and higher than expected rental rates, the City's subrecipient non-profits were impeded from assisting as many households as possible with RRH and persons with HP than anticipated at the beginning of the 5-year ConPlan. For 2022/23, the City was successful in providing HP assistance to 56 low-mod income persons, 373% over the 2022/23 goal of 15 persons assisted, and SO case management to 7 persons. Though its CARES Act ESG-CV funding the City was able to prevent, prepare for and respond to coronavirus by providing services to low-mod persons, including 22 homeless individuals with Street Outreach (SO), 153 persons with HP, 55 persons with ES and 89 persons for RRH.

Improve the condition of existing housing stock:

The City's 5-Year 2018-23 ConPlan goal was to complete 90 homeowner rehabilitation projects, primarily installation of energy efficient solar panels, and 16 rental unit rehabilitations. During 2022/23, the City provided 9 homes with energy efficiency solar systems and completed the rehabilitation of 11 single family and 5 mobile homes.

Improve the well-being of persons

The City's 5-Year 2018-23 ConPlan goal was to assist 290,000 low-mod persons through public services. The City was successful in assisting

455,194 persons over the five year period. In 2022/23, the City aided 60,700 individuals through public services with its 2022/23 CDBG entitlement funding. Individuals were served primarily through the MoVal Problem Oriented Policing (POP) program on reducing crime in the HUD low-mod census tracks in the City, as well as through senior services, employment resources, and youth services.

Promote Economic Development Activities:

The City's 5-Year 2018-23 ConPlan goal was to create 100 jobs and assist 390 businesses with employment development. COVID-19 pandemic restrictions from early 2020- through mid-2022 created barriers for creating new jobs during this period. However the City was successful in creating jobs for 50 low-mod persons and career preparedness workshops to 426 low-mod persons through its CDBG grant subrecipients. In 2022/23, no applications for this goal were received.

Public Facilities and Infrastructures

The City's 5-Year 2018-23 ConPlan goal was to assist 55,000 low-mod persons through pavement rehabilitation and ADA improvements. The City was successful during these five years in providing these infrastructure improvements in HUD low-mod census tracts serving a cumulative 622,078 persons. In 2022/23, these public improvements benefited a total of 43,620 persons in the HUD low-mod census tracts within the City. The City continues to target public works projects such as pavement rehabilitation and ADA improvements in low-mod census tract areas of the City. Additionally, through the 2019/20 CDBG-CV funding, the City continues installation of a public broadband Wi-Fi programs in 2022/23 in response to coronavirus that is expected to benefit more than 3,000 low-to- moderate income persons in the City.

CR-10 - Racial and Ethnic composition of families assisted

Describe the families assisted (including the racial and ethnic status of families assisted). 91.520(a)

	CDBG	HOME	ESG
White	2,883	8	108
Black or African American	1,776	3	178
Asian	75	2	3
American Indian or American Native	10	0	1
Native Hawaiian or Other Pacific Islander	18	0	2
Total	4,762	13	292
Hispanic	2,008	5	144
Not Hispanic	2,754	8	148

Table 2 – Table of assistance to racial and ethnic populations by source of funds

Narrative

Funding Sources CDBG, CDBG-CV

Other ethnicities not listed in detail on the above table are:

- Asian/White: 3 of which 0 are Hispanic
- Black/White: 5 of which 4 are Hispanic
- American Indian/Alaskan Native/Black: 1 of which 0 are Hispanic
- Other Multi Racial: 148 of which 47 are Hispanic

These additional counts total to 157. With the 4,762 listed above, the overall total of assisted persons is 4,930, of which 2,066 are Hispanic

Funding Source HOME

Other ethnicities not listed in detail on the above table are:

• Other Multi Racial: 1 of which 0 is Hispanic

These additional counts total to 1. With the 13 listed above, the overall total of assisted persons is 14, of which 5 are Hispanic.

Funding Sources ESG, ESG-CV

There are 93 persons identified in the ESG and ESG-CV SAGE Reports where data was unknown. The overall total of assisted persons for ESG, ESG-CV collectively is 386 persons

CR-15 - Resources and Investments 91.520(a)

Identify the resources made available

Source of Funds	Source	Resources Made Available	Amount Expended During Program Year
CDBG	public - federal	1,977,022	1,772,085
HOME	public - federal	745,929	0
ESG	public - federal	211,973	28,393

Table 3 - Resources Made Available

Narrative

Entitlement Funding

In 2022/23, the Community Development Block Grant (CDBG) program provided entitlement funding of \$1,977,022, including \$50,000 from prior years, for housing and community development activities that met the national objective of benefit to low and moderate-income households. The HOME Investment Partnerships Program (HOME) provided entitlement funding of \$745,929, for housing related activities such as affordable rental housing, home ownership through acquisition, construction, reconstruction, and/or rehabilitation of affordable housing. The Emergency Solutions Grants Program (ESG) provided \$211,97, including \$40,000 from prior years, to assist, protect, and improve living conditions for the homeless.

CARES Act Funding

The CARES Act Amendment to the 2019/20 Annual Action Plan allocated the City's entitlement formula allocation of CDBG-CV and ESG-CV funding to eligible projects. The CDBG-CV funds of \$2,293,351 were allocated to prevent, prepare for, and respond to the coronavirus among the residents and businesses in the City. The ESG-CV funds of \$1,841,204, adjusted for a \$532,787 recapture in 2021/22, were allocated to support additional homeless assistance and homelessness prevention activities to mitigate the impacts of COVID-19. Several CDBG-CV and ESG-CV activities continued to be active in 2022/23 but are expected to be fully expended in 2023/24.

Source of Funds: CDBG-CV

Source: public - federal

Resources Made Available: \$2,293,351 (2019)

Amount Expended through Program Year to date: \$187,635

Source of Funds: ESG-CV Source: public - federal

Resources Made Available: \$1,841,204 (2020)

Amount Expended through Program Year to date: \$599,674

Identify the geographic distribution and location of investments

Target Area	Planned Percentage of Allocation	Actual Percentage of Allocation	Narrative Description
CDBG TARGET AREA(S)	79	79	See Below
City-wide	21	21	See Below

Table 4 – Identify the geographic distribution and location of investments

Narrative

Moreno Valley continued to have HUD low-and-moderate income census tracts or CDBG Target Areas represented by within the City that contain at least 51% of residents who qualify as low and moderate income. In 2022/23 there were thirty-two (32) CDBG Target Areas located within four Moreno Valley Council Districts. These areas encompass neighborhoods mostly in the central and western portions of the City. In general, CDBG Target Areas typically include older sections of the City where much of the building stock and infrastructure is deteriorated or fails to meet current standards. Its structures need various levels of rehabilitation with some structures in need of extensive reconstruction. The areas tend to lack adequate drainage systems, water lines, street lighting, and infrastructure. City-Wide benefit is primarily public services programs to all eligible low and moderate persons in the City.

Historically, the City's goal has been to physically locate as many of the CDBG and HOME projects to within the established CDBG Target Areas as possible. During the fiscal year, the City's projects and activities undertaken by CDBG and HOME have benefitted the CDBG Target Areas in one or both of the following manners: either by being physically located within a qualified census tract(s) or providing a service to low-to-moderate income persons residing within those tracts.

During 2022/23, approximately 76% of the non-administration CDBG funds were allocated for public works projects, primarily pavement rehabilitation benefiting HUD low-mod census tracts target areas in the City. Furthermore, pavement rehab projects from 2021/22 totaling over \$1.7 million were completed in 2022/23 benefitting 24,640 low-mod persons.

Leveraging

Explain how federal funds leveraged additional resources (private, state and local funds), including a description of how matching requirements were satisfied, as well as how any publicly owned land or property located within the jurisdiction that were used to address the needs identified in the plan.

The City continually makes its best effort to leverage the Federal funding it receives through the use of other local and State funding in order to support its projects. The City was able to leverage its homeless and housing programs with programs offered with the County of Riverside such as: Riverside County Emergency Solutions Grants (ESG); the County's Section 8 Housing Choice Voucher program; Homebuyer Assistance Housing for Persons with AIDS (HOPWA); and Mortgage Credit Certificate (MCC) Program. The City also received County transportation and capital improvement funding through the Department of Justice and leverages those grant monies with CDBG in order to achieve 5-year Consolidated Planning goals listed under its Public Facilities and Infrastructures Goal. The State of California also offered leveraging opportunities via the Low-income Housing Tax Credit (LIHTC); the Multi-Family Housing Program (MHP); the California Housing Finance Agency (CalHFA) Multi-Family Programs; and the CalHome Program. For 2022/23, Moreno Valley was able to coordinate and/or partner with over 11 non-profit organizations to help facilitate the various social services and housing activities included in the City's Consolidated Plan. In addition, the City staff pursue every opportunity to leverage funds with additional funding, volunteer labor, and other community resources. With respect to public services and projects funded with CDBG funds, the City requires all subrecipients to identify other resources to be utilize during the program year to operate and implement CDBG supported activities. The City intends to ensure adequate nonfederal and private funds are available, thus minimizing the dependence on federal funds and helping to ensure the viability and continuity of the proposed activity. To best leverage the City's available resources, the City will continue to look for opportunities to layer private and nonfederal resources with federal resources and require that CDBG subrecipients demonstrate sufficient committed non CDBG funding so that projects and services will have the best results for the low and very low-income residents they are intended to serve. HUD memorandum "Availability of Waivers and Suspensions of the HOME Program Requirements in Response to COVID -19 Pandemic" dated April 10, 2020 reduced the HOME match for PJ's in areas covered by a major disaster declaration by 100% for FY 2020, FY 2021 and FY 2022. The state of California was declared a disaster area by FEMA under Notice; California; Amendment No. 7 to Notice of a Major Disaster Declaration: Docket ID FEMA-2022-0001:Internal Agency Docket No. FEMA 4482-DR. As such, the 2022/23 HOME match liability reported is zero.

The Emergency Solutions Grants (ESG) Program leverages funds through match. The

Subrecipient must make matching contributions to supplement the Subrecipients ESG program in an amount that equals the amount of ESG funds provided by the Grantee. Matching contributions must be provided after the date HUD signs the grant agreement and may be provided from any source, including any Federal source other than the ESG program, as well as state, local, and private sources. Additional requirements apply to matching contributions from a federal source of funds as follows: the recipient must ensure the laws governing any funds to be used as matching contributions do not prohibit those funds from being used to match Emergency Solutions Grant funds. If ESG funds are used to satisfy the matching requirements of another federal program, then funding from that program may not be used to satisfy the matching requirements under this section. Emergency Solutions Grants Program as funded by the CARES Act (ESG-CV) funds are exempt from the ESG-CV match requirements.

Fiscal Year Summary – HOME Match				
1. Excess match from prior Federal fiscal year	1,581			
2. Match contributed during current Federal fiscal year	1,030			
3. Total match available for current Federal fiscal year (Line 1 plus Line 2)	2,611			
4. Match liability for current Federal fiscal year	0			
5. Excess match carried over to next Federal fiscal year (Line 3 minus Line 4)	2,611			

Table 5 – Fiscal Year Summary - HOME Match Report

			Match Contrib	oution for the Fe	deral Fiscal Yea	r		
Project No. or Other ID	Date of Contribution	Cash (non-Federal sources)	Foregone Taxes, Fees, Charges	Appraised Land/Real Property	Required Infrastructure	Site Preparation, Construction Materials, Donated labor	Bond Financing	Total Match
1088 Habitat								
for Humanity								
- Critical								
HOME								
Repairs								
Program								
2021/22	06/28/2022	0	0	0	0	648	0	648
1090 Habitat								
for Humanity								
- Mobile								
HOME								
Repairs								
Program								
2021/22	06/28/2022	0	0	0	0	382	0	382

Table 6 – Match Contribution for the Federal Fiscal Year

HOME MBE/WBE report

Program Income – Enter the program amounts for the reporting period							
Balance on hand at beginning of reporting period \$	Amount received during reporting period \$	Total amount expended during reporting period \$	Amount expended for TBRA \$	Balance on hand at end of reporting period \$			
218,147	0	0	0	218,147			

Table 7 – Program Income

Minority Busi	iness Enterprise	s and Women	Business Enter	prises – Indicat	e the number	and dollar
value of conti	racts for HOME					
	Total		•	ess Enterprises		White Non-
		Alaskan	Asian or	Black Non-	Hispanic	Hispanic
		Native or	Pacific	Hispanic		
		American Indian	Islander			
Contracts						
Dollar						
Amount	195,801	0	0	0	14,958	180,843
Number	15	0	0	0	1	14
Sub-Contract	S					
Number	0	0	0	0	0	0
Dollar						
Amount	0	0	0	0	0	0
	Total	Women Business Enterprises	Male			
Contracts						
Dollar						
Amount	195,801	0	195,801			
Number	15	0	15			
Sub-Contract	S					
Number	0	0	0			
Dollar						
Amount	0	0	0			

Table 8 - Minority Business and Women Business Enterprises

Minority Owners of Rental Property – Indicate the number of HOME assisted rental property owners and the total amount of HOME funds in these rental properties assisted Total Minority Property Owners White Non-								
						Hispanic		
Number 0 0 0 0 0 0								
Dollar								

Table 9 - Minority Owners of Rental Property

0

Amount

Relocation and Real Property Acquisition – Indicate the number of persons displaced, the cost of relocation payments, the number of parcels acquired, and the cost of acquisition

Parcels Acquired	0	0
Businesses Displaced	0	0
Nonprofit Organizations		
Displaced	0	0
Households Temporarily		
Relocated, not Displaced	0	0

Households	Total Minority Property Enterprises					White Non-	
Displaced		Alaskan Native or American Indian	Asian or Pacific Islander	Black Non- Hispanic	Hispanic	Hispanic	
Number	0	0	0	0	0	0	
Cost	0	0	0	0	0	0	

Table 10 – Relocation and Real Property Acquisition

CR-20 - Affordable Housing 91.520(b)

Evaluation of the jurisdiction's progress in providing affordable housing, including the number and types of families served, the number of extremely low-income, low-income, moderate-income, and middle-income persons served.

	One-Year Goal	Actual
Number of Homeless households to be		
provided affordable housing units	0	0
Number of Non-Homeless households to be		
provided affordable housing units	45	46
Number of Special-Needs households to be		
provided affordable housing units	0	0
Total	45	46

Table 11 - Number of Households

	One-Year Goal	Actual
Number of households supported through		
Rental Assistance	15	21
Number of households supported through		
The Production of New Units	0	0
Number of households supported through		
Rehab of Existing Units	30	25
Number of households supported through		
Acquisition of Existing Units	0	0
Total	45	46

Table 12 - Number of Households Supported

Discuss the difference between goals and outcomes and problems encountered in meeting these goals.

The City utilized 2022/23 ESG funds to provide homeless prevention to 45 persons in approximately 21 extremely low income (30% AMI) households in the City. The goal was to provide rental assistance to 15 30% AMI homes over 18 months, and the City is expected to complete this program and exceed its goal in 2023. CDBG and HOME funds were used to improve 25 homeowner single family and mobile homes with solar energy and necessary home repairs to provide low-mod families with decent, safe, and sanitary housing thereby accomplishing 83% of the 2022/23 goal to rehabilitate 30 homeowner housing.

Discuss how these outcomes will impact future annual action plans.

For future action plans the City will continue to reevaluate community needs, through dialog with its non-profit housing partners and the County departments focused on housing. Results of the evaluation will be considered as the City defines its annual goals and determines the types of projects it takes on.

Include the number of extremely low-income, low-income, and moderate-income persons served by each activity where information on income by family size is required to determine the eligibility of the activity.

Number of Households Served	CDBG Actual	HOME Actual
Extremely Low-income	1,860	4
Low-income	1,472	5
Moderate-income	1,349	5
Total	4,681	14

Table 13 – Number of Households Served

Narrative Information

During 2022/23, the City of Moreno Valley served the following households through CDBG activity:

Owner Households: 9 households were assisted with solar energy improvements including 5 Low-Income and 4 Extremely Low-Income households.

The remainder for the CDBG activity provided public services and public works projects throughout the City benefiting households with incomes ranging from extremely low to moderate income.

The City of Moreno Valley defines "Affordable Housing" or "Low-income residential housing" or "residential affordable units" as follows:

- (1) For affordable rental housing as defined in 24 CFR 92.252, the units in a rental housing project must be occupied by households that are eligible as low-income (80% of County AMI) families as determined and published annually by HUD. Income information can be found on both the City website and on the HUD website at www.huduser.org/portal/datasets/il.html. Other requirements that must be met to qualify as affordable rental housing include, but are not limited to, rent comparisons, rent limitations as a percentage of annual income, HUD FMR rent limitations, utility allowances, and period of affordability.
- (2) For for-sale housing as defined in 24 CFR 92.254, the housing that is for acquisition by a family must meet affordability requirements, be single family housing and must be modest. The housing must be acquired by a homebuyer whose family qualifies as a low-income family (80% of County AMI) as determined and published annually by HUD. Income information can be found on both the City website

and on the HUD website at www.huduser.org/portal/datasets/il.html. The housing must be the principal residence of the family throughout the period of affordability.

CR-25 - Homeless and Other Special Needs 91.220(d, e); 91.320(d, e); 91.520(c) Evaluate the jurisdiction's progress in meeting its specific objectives for reducing and ending

homelessness through:

Reaching out to homeless persons (especially unsheltered persons) and assessing their individual needs

On January 25, 2023, the Riverside County Continuum of Care (CoC) conducted the 2023 "Point-in-Time Count" (PIT) of homeless persons residing in the County. Moreno Valley had 77 unsheltered homeless persons residing within its City limits, which is unchanged from 2022. It remains a struggle to move people from street life to sheltered housing due to a variety of mental and physical barriers. Nevertheless, In line with the HUD requirements, the City has developed a comprehensive Homeless Strategy that involved reaching out to homeless persons, assessing and addressing their individual emergency/ housing needs. To reach the individuals, the City extends both CDBG, ESG and ESG-CV funding to a variety of public service subrecipients who in turn provide the direct services including street outreach, case management, housing search assistance, emergency housing/motel vouchers, food, and counseling. These social service programs are often the primary source for referrals and assistance to homeless persons, and primary contact for unsheltered individuals. Historically, City has partnered with the following non-profit agencies for its ESG and ESG-CV activities:

- United Way of the Inland Valley
- The Salvation Army
- Lutheran Social Services of Southern California

The County of Riverside CoC operates a Coordinated Entry System (CES) to link homeless families and individuals with the appropriate assistance they need to end homelessness. A CES Advisory Team, with the assistance of outreach workers, housing navigators, housing case managers, and others, formed to develop written standards, policies, and guidelines for the CES. The Advisory Team is made up of representatives from providers of permanent supportive housing, rapid re-housing, emergency shelter, and transitional housing (TH). The CES covers a large geographic area, is easily accessed by individuals and families seeking housing or services, is well advertised, and includes a comprehensive and standardized assessment tool. The Riverside University Health System (formerly the County of Riverside Department of Mental Health) is the lead agency responsible for implementing the County's Coordinated Entry System. The County of Riverside CoC plans to capitalize on the CES to strengthen service coordination and delivery for its target population including single adults, families, youth and veterans experiencing homelessness.

Addressing the emergency shelter and transitional housing needs of homeless persons

Addressing the housing needs of the homeless is the primary objective of ESG funding. ESG funding will provide the resources to address the emergency shelter and housing needs of homeless persons located

in Moreno Valley including but not limited to 77 unsheltered homeless in the City as reported in the 2023 PIT count. The ESG program serves to assist, protect, and improve living conditions for the homeless and provides for the following eligible activities:

- engage homeless individuals and families living on the street;
- improve the number and quality of emergency shelters for homeless individuals and families;
- help operate these shelters;
- · provide essential services to shelter residents,
- rapidly re-house homeless individuals and families, and
- prevent families/individuals from becoming homeless

The City has historically engaged and provided ESG funding to non-profit subrecipients, including those previously mentioned, experienced with providing the services listed above. With the City's ESG-CV funding, additional resources were provided to the following subrecipients:

- United States Veterans Initiative
- The Salvation Army

During 2022/23, no applications were received for street outreach or emergency shelter services. Only one subrecipient The Salvation Army continued to provide street outreach case management under it 2020 ESG-CV grant.

Helping low-income individuals and families avoid becoming homeless, especially extremely low-income individuals and families and those who are: likely to become homeless after being discharged from publicly funded institutions and systems of care (such as health care facilities, mental health facilities, foster care and other youth facilities, and corrections programs and institutions); and, receiving assistance from public or private agencies that address housing, health, social services, employment, education, or youth needs

The County of Riverside CoC collaborates with various key organizations and agencies to establish county-wide protocols and procedures intended to prevent people from being discharged from public and private institutions (programs) into homelessness. Agencies included are Housing, Homelessness Prevention and Workforce Solutions (HHPWS), County Department of Behavioral Health, Hospital Association of Southern California (coordinator of Riverside county hospitals), Riverside County Sheriff's Dept., Riverside County Veterans' Services, administrators of the Community Connect of Riverside County 2-1-1 telephone referral program. Once the City makes ESG services available it will contact Community Connect and other partners to formally register its programs and ensure that the public are referred to the City ESG services if needed.

Helping homeless persons (especially chronically homeless individuals and families, families with children, veterans and their families, and unaccompanied youth) make the transition to permanent housing and independent living, including shortening the period of time that individuals and families experience homelessness, facilitating access for homeless individuals and families to affordable housing units, and preventing individuals and families who were recently homeless from becoming homeless again

The County of Riverside, along with Continuum of Care partners, and the City of Moreno Valley continued to assist the homeless population and the chronically homeless to attain housing through collaboration and communication with its CoC partners. The program features coordinated entry system, a software that stores and displays housing information including vacancies, client personal information, and tracks their individual needs. The City focused on responding to Covid-19 and overall homelessness with street outreach case management, emergency sheltering for up to 60 days and rental assistance for 3 months thereby preventing homelessness and repeat episodes of homelessness. The City provided assistance or located assistance for the family or individuals and accomplished these activities through partnerships with local nonprofit agencies to including:

- United Way of the Inland Valley
- The Salvation Army
- Lutheran Social Services of Southern California

CR-30 - Public Housing 91.220(h); 91.320(j)

Actions taken to address the needs of public housing

The City of Moreno Valley is not a public housing agency. The Housing Authority of the County of Riverside (HACR) offers Project Based Voucher units that assists lower-income households with rental assistance to provide an opportunity to live in affordable, decent, safe, and sanitary housing. All Voucher recipients are below 50% of the area median income with a majority of recipients below 30% of area median income. Based on the large numbers of families waiting for assistance, the City continued to support the HACR goal to: expand the supply of assisted housing by applying for additional rental vouchers via annual competitions for the U.S. Department of Housing and Urban Development (HUD) affordable housing funding available to Public Housing Authorities; improve the quality of assisted housing; leverage private or other public funds to create additional housing opportunities; and expand and promote self-- sufficiency programs. In 2021, the City released its Housing Element 2021-29 establishing goals, policies and programs that respond to community housing conditions and needs. In 2023, the City released its Analysis of Impediments to Fair Housing to evaluate fair housing issues in the City. The City continues to pursue opportunities for local affordable housing projects as described within these reports as well as non-housing public service programs to contribute to the overall affordable housing needs of the community and ease the financial burden of its struggling, low-income, residents. The City reviews proposed development sites, the comprehensive plan, and any proposed demolition or disposition of public housing developments.

Actions taken to encourage public housing residents to become more involved in management and participate in homeownership

The HACR encourages public housing residents to become more involved in management and to participate in homeownership opportunities through the following programs:

The County of Riverside Family Self Sufficiency (FSS) Program was established to assist Section 8 residents and enable families to gain economic independence from all governmental assistance. Supportive services offered to participating families include:

- Financial assistance for higher education
- Credit repair/home ownership
- Self-esteem
- · Resume writing
- Parenting: family communication
- Stress management

Other Benefits Includes:

- Revolving Loan Fund
- Scholarship Fund

- Referrals to various community services
- Access to various job listings
- Access to job fairs and other community activities.

Actions taken to provide assistance to troubled PHAs

The City is not aware of or taken any action to assist troubled PHAs

CR-35 - Other Actions 91.220(j)-(k); 91.320(i)-(j)

Actions taken to remove or ameliorate the negative effects of public policies that serve as barriers to affordable housing such as land use controls, tax policies affecting land, zoning ordinances, building codes, fees and charges, growth limitations, and policies affecting the return on residential investment. 91.220 (j); 91.320 (i)

The City's Housing Element for the 2021-2029 cycle identified seven goals to help remove barriers to affordable housing including:

- 1. Availability of a wide range of housing by location, type of unit, and price to meet the existing and future needs of Moreno Valley residents.
- 2. Promote and preserve suitable and affordable housing for persons with special needs, including lower income households, large families, single parent households, the disabled, senior citizens and shelter for the homeless.
- 3. Removal or mitigation of constraints to the maintenance, improvement and development of affordable housing, where appropriate and legally possible.
- 4. Provide increased opportunities for homeownership.
- 5. Enhance the quality of existing residential neighborhoods in Moreno Valley, through maintenance and preservation, while minimizing displacement impacts.
- 6. Encourage energy conservation and waste reduction activities in all residential neighborhoods.
- 7. Equal housing opportunity for all residents of Moreno Valley, regardless of race, religion, sex, marital status, ancestry, national origin, color, or handicap.

Some of the actions taken by the City in 2022/23 to achieve these goals included:

- 1. Continue to expedite and prioritize permit processing and reduce developer impact fees for new construction or rehabilitation of housing for extremely low and low income households and seniors.
- 2. Continue to provide favorable home purchasing options to low and moderate income households, when funds are available, through the County of Riverside's First Time Homebuyers Down Payment Assistance Program and homeownership assistance with the County Mortgage Credit Certificate (MCC) program.
- 3. Continued to work with Habitat for Humanity toward the rehabilitation of existing homes correcting substandard living conditions for low-moderate income owner occupants.
- 4. Continued to work with GRID Alternatives to promoted energy efficiency through the installation of solar panels for low-to-moderate income single family households.
- 5. Designated a Prohousing Jurisdiction under the Prohousing Designation Program by the California Department of Housing and Community Development. The Pro-Housing Designation Program was established in the 2019-20 Budget Act to acknowledge local governments that promote housing development. The program encourages jurisdictions to pass and implement policies that accelerate

housing production, promote favorable zoning and land use, reduce construction and development costs, and provide financial subsidies.

Actions taken to address obstacles to meeting underserved needs. 91.220(k); 91.320(j)

During 2022/23, the City of Moreno Valley teamed with the Fair Housing Council of Riverside County to perform an assessment of fair housing to analyze the local fair housing needs and set fair housing priorities and goals to resolve discrimination issues and landlord disputes.

Actions taken to reduce lead-based paint hazards. 91.220(k); 91.320(j)

Federal regulations prohibit the use of lead-based paint in residential structures rehabilitated with Federal funds. www.epa.gov/getleadsafe

The Residential Lead Based Paint Hazard Reduction Act of 1992 (Title X) emphasizes prevention of childhood lead poisoning through housing-based approaches. To reduce lead-based paint hazards, the City of Moreno Valley incorporated a general condition to HUD funded Rehabilitation Program agreements that states:

"Lead-Based Paint - The AGENCY agrees that any construction or rehabilitation of residential structures with assistance provided under this Agreement shall be subject to HUD Lead-Based Paint Regulations at 24 CFR 570.608, and 24 CFR Part 35, Subpart B. Such regulations pertain to all CDBG assisted housing and require that all owners, prospective owners, and tenants of properties constructed prior to 1978 be properly notified that such properties may include lead-based paint. Such notification shall point out the hazards of lead-based paint and explain the symptoms, treatment and precautions that should be taken when dealing with lead-based paint poisoning and the advisability and availability of blood lead level screening for children under seven. The notice should also point out that if lead-based paint is found on the property, abatement measures may be undertaken. The regulations further require that, depending on the amount of Federal funds applied to a property, paint testing, risk assessment, treatment and/or abatement may be conducted."

Additionally, all homeowners participating in the City of Moreno Valley HOME repair programs, through its current subrecipient -- Habitat for Humanity, receives a copy of the booklet, "Protect Your Family from Lead in Your Home" as part of the original application packet provided by the Subrecipient. Applicants complete and sign a form entitled "Disclosure of Information on Lead-Based Paint and/or Lead-Based Paint Hazards" to certify a copy of the booklet was received. It includes a section for the owner to state the year the unit was built (to be confirmed utilizing the Certificate of Title or Registration.) If the unit was constructed after January 1, 1978, it is considered "exempt". Units built prior to January 1, 1978 require a lead inspection.

Furthermore, the City's Housing Quality Standards and HOME Rehabilitation Standards for Lead Based Paint states that all houses constructed prior to 1978 sample four (4) floors, two (2) window sills and

two (2) window troughs (all randomly selected) plus a blank sample must be submitted to an EPA accredited lead analytical laboratory and the dust samples must pass a dust wipe test for lead content as per the protocol in the HUD Guidelines. Lead safe work practices must be followed, and only certified abatement contractors may perform the work.

Actions taken to reduce the number of poverty-level families. 91.220(k); 91.320(j)

During 2022/23, the City utilizing the following programs to help reduce poverty among its population:

City Housing Programs: The City continued to work to implement strategies aimed at producing and preserving affordable housing seeking partnerships with Community Housing Development Organizations (CHDOs) to develop housing for very low-income persons.

Public Service Providers: The City continued to provide grant funding to upward of 8 public service providers to assist low-income individuals and households, special needs population, and the homeless population with critical services. These programs provided City residents opportunities to utilize programs at little or no cost, thereby reducing financial burden to the City.

Multi-Agency Coordination Efforts: The City continued to collaborate and develop relationships with governmental and other social service agencies to assure the effective delivery of such services to low-income individuals and to reduce their financial burdens. By utilizing multiple programs and working with the County, private and non-profit agencies, the City endeavors to reduce the number of households with incomes below the poverty line. During 2022/23, the City collaborated with the County of Riverside COC and over a dozen private and non-profit agencies.

City Consolidated Planning: The City continued to evaluate and monitor priority community development needs year-round, including those needs that may be currently underserved. The City also worked to identify, assess and overcome obstacles to meeting the underserved needs.

Economic Development and Job Creation/Retention: A critical component of the anti-poverty strategy is to increase the local employment base. In 2022/23, the City made a diligent attempt to create jobs while providing educational and training opportunities for the local workforce through business attraction/retention efforts in the retail, office, and industrial industries; working in coordination with the three local Chambers of Commerce, the Moreno Valley School District, and other business leaders; and through administration of workshops and trainings at the Moreno Valley Employment Resource Center. The Riverside County Housing, Homelessness Prevention and Workforce Solution (HHPWS) is considered the umbrella anti-poverty agency for the region. The goal is self-sufficiency accomplished by moving poor families out of poverty. HHPWS interacts with residents on many levels, and assisting them through childcare, education, employment, training, health and human services, homelessness and housing with available mainstream programs such as Public Housing, County Emergency Shelter Grants (ESG), Family-Self Sufficiency Program (FSS); and CalWORKs.

Actions taken to develop institutional structure. 91.220(k); 91.320(j)

Throughout 2022/23, the City enjoyed a cooperative relationship with surrounding jurisdictions and agencies, as well as nonprofit organizations. Coordination with these agencies helped establish working relationships with other service providers, that better assisted the City's low to-moderate residents. Public Agencies - City staff worked this year to strengthen its dialogue with Riverside County agencies such as the Departments of Mental Health and Public Social Services, specifically to address regional homeless issues, through the Continuum of Care. The meetings provided an opportunity for networking and coordinating resources toward a common goal. Public Housing Authority - The Riverside County Housing Authority continues to administer public housing and the Housing Choice Voucher Program (Section 8) for Moreno Valley residents. Issues relating to public housing are included in the Consolidated Plan for Riverside County. Over 2022/23, the City reviewed the County Annual Action Plan for consistency with Moreno Valley's Consolidated Plan. The review found that both the City and County have identified the same target groups (elderly and low income families at 30% and 50% of AMI) in which to focus their housing strategies. Inter-Departmental Committees - City staff, Police, and volunteers participate in a Public Safety Committee to discuss community crime in different areas of the City including Target Areas. Non-Profit Organizations - During 2022/23, the City actively continued hosting meetings with non-profit public service providers with the goal of better establishing stronger relationships and form collaborations with area non-profits in hopes to better address community needs, such as homelessness, special needs, fair housing and food distribution services. HOME funds were made available to non-profit agencies for purposes of rehabilitating or construction affordable housing. The City continues to work with Mary Erickson Community Housing, Habitat for Humanity, and other housing developers to accomplish its housing goals.

Actions taken to enhance coordination between public and private housing and social service agencies. 91.220(k); 91.320(j)

As described in the Institutional Structure section, the City coordinated effectively with its consolidated planning partners. During 2022/23, the City continued an internal Customer Care Initiative aimed at improving professional working relationships with all of its customers. Program staff participated in training which emphasized the importance of courteous and respectful treatment of residents, other professionals, and peers.

The City's Economic Development Department staff took a strong lead in this area by promoting Moreno Valley as a "Best Place to do Business." Economic Development staff:

- Updated numerous Citywide marketing and demographic materials,
- Advertised Moreno Valley business opportunities encouraging consumers to "shop local"
- Promoted Hire MoVal which offers an award-winning set of incentives for businesses located in
- Moreno Valley that hire Moreno Valley residents
- Enhanced Economic Development's presence on website/social media, and
- Continued Small Business Workshops to foster and encourage the small businesses and

entrepreneur's growth for capital infusion.

The City's Economic Development staff works with the Courtyards at Cottonwood affordable housing complex by operating a satellite office for the Moreno Valley Business & Employment Resource Center (BERC). This satellite office provides an opportunity for residents to have access to workforce and business resources services once a week.

Identify actions taken to overcome the effects of any impediments identified in the jurisdictions analysis of impediments to fair housing choice. 91.520(a)

The City's has an Analysis of Impediments (AI) to Fair Housing Choice that was updated in March 2023 for the 5-year 2023 -2028 ConPlan. The AI provides a review of impediments or barriers that affect the rights of fair housing choice and contribute to barriers to affordable housing. The AI lists the following public and private sector impediments.

- 1. Lack of balanced housing stock.
- 2. Utilization of bilingual housing materials.
- 3. Growing Homeless Population.
- 4. Absence of Moreno Valley Emergency Shelter.
- 5. Requirement to address regional housing needs fair share.
- 6. Unequal home ownership by race.
- 7. No local lead prevention program.
- 8. Rapid increase in home prices and cost burdened households.
- 9. Reduction in housing funds.
- 10. High number of cost burdened renters.

The City has identified corresponding strategic actions for consideration and implantation. These actions will be addressed over the next five years, aligning the accomplishments of the actions with the consolidated planning cycle. Although it is unlikely that all impediments will be eliminated in the span of five years, the City will strive to further fair housing and reduce these barriers to promote fair housing choice. CDBG and HOME funds will continue to be considered for eliminating the public sector impediments.

CR-40 - Monitoring 91.220 and 91.230

Describe the standards and procedures used to monitor activities carried out in furtherance of the plan and used to ensure long-term compliance with requirements of the programs involved, including minority business outreach and the comprehensive planning requirements

Monitoring serves as an effective tool that ensures expenditure of federal funds consistent with program/project goals. Moreno Valley developed a Monitoring Strategy for its CDBG, CDBG-CV, ESG, ESG-CV and HOME programs that includes (a) desk monitoring, with risk assessment, (b) on-site monitoring, (c) monitoring calendar/schedule and (d) administrative processes to be followed by staff during and after the on-site monitoring. The following is a general description of the City's monitoring procedures:

The following is a general description of the City's monitoring procedures:

- 1. CDBG / CDBG-CV Subrecipients- When an organization becomes a CDBG/CDBG-CV subrecipient, it must sign a contract in which the various scopes of work, timelines, and documentation requirements are outlined. On a monthly basis, each must submit detailed information regarding the CDBG/CDBG-CV grant related expenditures, number, ethnicity, and income level of individuals benefiting from CDBG/CDBG-CV funds. Quarterly summary reports are required of some agencies in which further information is provided on activities accomplished. The City conducts on-site inspections as needed, preferably toward the end of the subrecipients program activity.
- **2. Construction Projects** All construction projects comply with Federal Labor and Procurement Procedures as well as the various affirmative action, equal opportunity, and Section 3 requirements mandated by various federal and state laws. The City oversees and reviews contract preparation at each step from bid preparation, contract document preparation, pre-construction meetings, and ongoing project inspections. City protocol has been to complete an on-site final inspection; this requirement meets the 2013 HOME Final Rule requirement. All public notices that solicit bids for capital projects are submitted to minority newspapers such as El Chicano, Perris Progress and the San Bernardino American in order to give minority-owned businesses the opportunity to bid on the CDBG capital projects.
- **3. Multi-Family Affordable Housing Programs (HOME)** Pre 2013 Rule, the City required property owners who received HOME funds to recertify their tenants eligibility annually; this requirement will remain unchanged. Owners are required to report information and provide documentation related to the property, unit occupancy, tenant information and financial reporting. Forms and applicable documentation such as federal income tax returns are to be completed by tenants of reserved (affordable) units and submitted with the report. If the unit was occupied by multiple tenants, then a copy of the application, rental agreement and the dates of residency must be provided. In addition, a copy of Determining Affordable Rents is provided to the owner for the reserved units. A City building inspector is to conduct an on-site property inspection to determine if the property is in compliance with

code requirements and in good condition. The frequency of the on-site inspections will be revised to match the changes to Section 92.504 as will the follow-up inspections, and the sample sizes of units inspected. The monitors conducted property inspection and tenant file audits of approximately 20% of the rent-restricted units at each development to ensure regulatory compliance. In total, 218 of the 1,116 rent-restricted units were inspected during audit and inspection. A summary of the recently completed monitoring result is reported in section CR-50.

The City also utilizes its internal comprehensive monitoring checklist and as well as grant/activity specific HUD monitoring checklists provided in the CPD Monitoring Handbook (6509.2) found on HUD Exchange. These checklists assist in determining compliance with specific grant requirements and identifying concerns and findings that require remediation.

During 2022/23, the Covid-19 pandemic sheltering in place directives to prevent the spread of the virus were lifted. As a result, the City increased its level of desk monitoring for its subrecipients during 2022/23 with regular onsite monitoring resumed mid-year in 2022/23.

Citizen Participation Plan 91.105(d); 91.115(d)

Describe the efforts to provide citizens with reasonable notice and an opportunity to comment on performance reports.

As a prerequisite to submittal of the report to HUD, and in line with grant regulations and Moreno Valley's Citizen Participation Plan, the Consolidated Annual Performance and Evaluation Report (CAPER) is made available for public review and comment on the City's website during the 15-days from September 8, 2023 through September 22, 2023. Public notices were issued in the local edition of The Press Enterprise and Spanish language La Prensa at the beginning of the review period. A copy of the public notice is provided as attachment.

There were no public comments received during the public comment period.

CR-45 - CDBG 91.520(c)

Specify the nature of, and reasons for, any changes in the jurisdiction's program objectives and indications of how the jurisdiction would change its programs as a result of its experiences.

The City's 2023-2028 Consolidated Plan continues to highlight the steadfast goals and highest priorities for the City's CDBG funded programs in serving the low-to-moderate population in the City including

- 1. Improving housing stock through rehabilitation of mobile homes and single family homes;
- 2. Addressing homelessness through homeless and homeless prevention activities;
- 3. Improving public infrastructure in low-to-moderate income neighborhoods including drainage systems, water lines, traffic signals, street lights and street improvements;
- 4. Proving Public Service programs primarily to the homeless, elderly and disabled;
- 5. Providing Fair Housing Activities including anti-discrimination and landlord/tenant counseling services; and
- 6. Promoting Economic Development to attract businesses to reduce unemployment and the poverty rate.

Does this Jurisdiction have any open Brownfields Economic Development Initiative (BEDI) grants?

No

[BEDI grantees] Describe accomplishments and program outcomes during the last year.

CR-50 - HOME 24 CFR 91.520(d)

Include the results of on-site inspections of affordable rental housing assisted under the program to determine compliance with housing codes and other applicable regulations

Please list those projects that should have been inspected on-site this program year based upon the schedule in 24 CFR §92.504(d). Indicate which of these were inspected and a summary of issues that were detected during the inspection. For those that were not inspected, please indicate the reason and how you will remedy the situation.

For the 2022/23 ESG and ESG-CV rapid rehousing and homeless prevention activity, the City required the subrecipients to complete the ESG Minimum Habitability Standards for Emergency Shelters and Permanent Housing: Checklists published by HUD. This checklist was made a part of each case file for each person assisted.

Please see the attached supplemental pages, "FY20-21 Affordable Housing Compliance Monitoring Report" related to the on-site compliance inspections of affordable rental housing assisted under the program and a list of projects that were inspected showing summary of issues detected.

Provide an assessment of the jurisdiction's affirmative marketing actions for HOME units. 24 CFR 91.520(e) and 24 CFR 92.351(a)

The City is committed to furthering equal opportunity housing for its residents. The City has had an Affirmative Marketing Plan in place since 1994 that aims to apply non-discriminatory and equal opportunity practices when marketing and selecting income-qualified occupants for housing within the city. The City has taken the following steps in pursuit of equal opportunity within its housing strategy: The City continues revising its Affirmative Marketing Plan to include changes required by the 2013 HOME FINAL RULE. For over a decade Moreno Valley has contracted with an independent fair housing service provider to administer the City's fair housing program; In March 2023, the City developed and formally adopted the latest Analysis of Impediments to Fair Housing and Fair Housing Action Plan for the 2023-2028 period. Staff continues to ensure all written agreements with developers and subrecipients include Affirmative Marketing requirements. The Affirmative Marketing Plan lists methods for informing the public, owners, and potential tenants of a housing opportunity that involved support from the City such as use of the City's public cable channel/public service announcement, publication of advertisements in the Parks and Recreation Guide, etc. The City has been in the practice of imposing requirements on owners of HOME funded units such as attendance of property management staff to fair housing workshops, placement of ads in a paper of local circulation whose readers are known to be minorities, use of equal opportunity logos on marketing materials, etc. The City is committed to compliance monitoring to review the information compiled by the owners/managers, regarding the various marketing and outreach methods required under 24 CFR 92.351. The City's Fair Housing service provider the Fair Housing Council of Riverside County employs bilingual staff and maintains a website that offers information in several different languages; The City also employs multiple bilingual staff,

including Spanish, Tagalog, Arabic and one in American sign language that are able to assist residents with limited English.

Refer to IDIS reports to describe the amount and use of program income for projects, including the number of projects and owner and tenant characteristics

According to the PR-09 report for the HOME program, \$0 HOME program income was receipted in the 2022/23 program year. HOME activities in the 2023/24 Action Plan will first be funded with this available program income funds before the entitlement funds are used.

Describe other actions taken to foster and maintain affordable housing. 24 CFR 91.220(k) (STATES ONLY: Including the coordination of LIHTC with the development of affordable housing). 24 CFR 91.320(j)

In the implementation of the 2022/23 Action Plan, the City set aside \$111,890 in HOME funds to preserve and maintain affordable housing through Community Housing Development Organization (CHDO) activities. The City continues to seek developers and non-profits to construct and/or rehabilitate residential property and to identify available sites to bolster the affordable housing inventory.

CR-58 - Section 3

Identify the number of individuals assisted and the types of assistance provided

Total Labor Hours	CDBG	HOME	ESG	HOPWA	HTF
Total Number of Activities	2	0	0	0	0
Total Labor Hours	5,222	0	0	0	0
Total Section 3 Worker Hours	0	0	0	0	0
Total Targeted Section 3 Worker Hours	0	0	0	0	0

Table 14 – Total Labor Hours

Qualitative Efforts - Number of Activities by Program	CDBG	HOME	ESG	HOPWA	HTF
Outreach efforts to generate job applicants who are Public Housing	0	0	0	0	0
Targeted Workers	U	U	U	0	0
Outreach efforts to generate job applicants who are Other Funding	0	0	0	0	0
Targeted Workers.	O	_	O	0	0
Direct, on-the job training (including apprenticeships).	0	0	0	0	0
Indirect training such as arranging for, contracting for, or paying tuition	0	0	0	0	0
for, off-site training.	U	U	U	0	U
Technical assistance to help Section 3 workers compete for jobs (e.g.,	0	0	0	0	0
resume assistance, coaching).	0	0	0		U
Outreach efforts to identify and secure bids from Section 3 business	2	0	0	0	0
concerns.		U	0		U
Technical assistance to help Section 3 business concerns understand	1	0	0	0	0
and bid on contracts.	'	U	0		U
Division of contracts into smaller jobs to facilitate participation by	0	0	0	0	0
Section 3 business concerns.	U	U	U		U
Provided or connected residents with assistance in seeking employment					
including: drafting resumes,preparing for interviews, finding job	0	0	0	0	0
opportunities, connecting residents to job placement services.					
Held one or more job fairs.	0	0	0	0	0
Provided or connected residents with supportive services that can	0	0	0	0	0
provide direct services or referrals.	U	U	U		U
Provided or connected residents with supportive services that provide					
one or more of the following: work readiness health screenings,	0	0	0	0	0
interview clothing, uniforms, test fees, transportation.					
Assisted residents with finding child care.	0	0	0	0	0
Assisted residents to apply for, or attend community college or a four	0	0	0	0	0
year educational institution.	U	U	U		U
Assisted residents to apply for, or attend vocational/technical training.	0	0	0	0	0
Assisted residents to obtain financial literacy training and/or coaching.	0	0	0	0	0
Bonding assistance, guaranties, or other efforts to support viable bids	0	0	0	0	0
from Section 3 business concerns.	U	0	U	0	0
Provided or connected residents with training on computer use or online	_	0	_	0	
technologies.	0	0	0	0	0
Promoting the use of a business registry designed to create	_	0	_	0	^
opportunities for disadvantaged and small businesses.	0	0	0	0	0
Outreach, engagement, or referrals with the state one-stop system, as					
designed in Section 121(e)(2) of the Workforce Innovation and	0	0	0	0	0
Opportunity Act.					
Other.	0	0	0	0	0

Table 15 – Qualitative Efforts - Number of Activities by Program

Narrative

The City of Moreno Valley has two activities subject to Section 3. In both activities, the prime contractor made several outreach efforts to identify and secure bids from Section 3 Business Concerns. An outreach invitation was sent via email and fax seeking qualified Minority and Women Business Enterprise and Section 3 Business Concerns. Advertising was also placed in the DBE GoodFaith, DBE Journal publications as well as social media on Twitter. The pavement contractor provided technical assistance to help Section 3 business concerns understand and bid on contracts by providing a Section 3 FAQ for reference.

CR-60 - ESG 91.520(g) (ESG Recipients only)

ESG Supplement to the CAPER in e-snaps

For Paperwork Reduction Act

1. Recipient Information—All Recipients Complete

Basic Grant Information

Recipient Name MORENO VALLEY

Organizational DUNS Number 177134186

UEI

EIN/TIN Number 330076484

Identify the Field Office LOS ANGELES

Identify CoC(s) in which the recipient or

subrecipient(s) will provide ESG

assistance

Riverside City & County CoC

ESG Contact Name

Prefix Mr.
First Name Brian

Middle Name

Last Name Mohan

Suffix

Title Assistant City Manager

ESG Contact Address

Street Address 1 14177 Frederick Street

Street Address 2

City Moreno Valley

 State
 CA

 ZIP Code
 92552

 Phone Number
 9514133519

Extension

Fax Number

Email Address brianm@moval.org

ESG Secondary Contact

Prefix

First Name Viviana
Last Name McDaniel

Suffix Title

Phone Number 9514133098

Extension

Email Address vivianam@moval.org

CAPER 36

2. Reporting Period—All Recipients Complete

Program Year Start Date 07/01/2022 Program Year End Date 06/30/2023

3a. Subrecipient Form – Complete one form for each subrecipient

Subrecipient or Contractor Name: LUTHERAN SOCIAL SERVICES OF SOUTHERN CALIFORNIA

City: MORENO VALLEY

State: CA
Zip Code: ,
DUNS Number:

UEI:

Is subrecipient a victim services provider: N

Subrecipient Organization Type: Faith-Based Organization

ESG Subgrant or Contract Award Amount: 50000

Subrecipient or Contractor Name: City of Moreno Valley

City: Moreno Valley

State: CA

Zip Code: 92553, 9014 **DUNS Number:** 177134186

UEI:

Is subrecipient a victim services provider: N

Subrecipient Organization Type: Unit of Government **ESG Subgrant or Contract Award Amount:** 12897

Subrecipient or Contractor Name: Housing, Homelessness Prevention & Workforce Solutions

City: Riverside State: CA

Zip Code: 92501, 3659 **DUNS Number:** 117544418

UEI:

Is subrecipient a victim services provider: N

Subrecipient Organization Type: Unit of Government **ESG Subgrant or Contract Award Amount:** 33000

City of Moreno Valley

FY 22/23 Consolidated Annual Performance Evaluation Report (CAPER) Attachments

Attachment 1

ESG CAPER FY 2022

ESG-CV Quarterly Reporting FY2022 Q8 FY2023 Q9 FY2023 Q10 FY2023 Q11



HUD ESG CAPER

Report: CAPER

Period: 7/1/2022 - 6/30/2023

Your user level here: Data Entry

Contains all user-entered forms and aggregate CAPER-CSV data.

Report Date Range

7/1/2022 to 6/30/2023

Contact Information

First Name	Rina
Middle Name	
Last Name	Galit
Suffix	
Title	Grant Analyst
Street Address 1	14177 Frederick Street
Street Address 2	
City	Moreno Valley
City State	Moreno Valley California
,	
State	California
State ZIP Code	California 92553
State ZIP Code E-mail Address	California 92553 rinag@moval.org

Project types carried out during the program year

Components	Projects	Total Persons Reported	Total Households Reported
Emergency Shelter	0	0	0
Day Shelter	0	0	0
Transitional Housing	0	0	0
Total Emergency Shelter Component	0	0	0
Total Street Outreach	1	22	22
Total PH - Rapid Re-Housing	0	0	0
Total Homelessness Prevention	1	45	20

Grant Information

Emergency Shelter Rehab/Conversion	
Did you create additional shelter beds/units through an ESG-funded rehab project	No
Did you create additional shelter beds/units through an ESG-funded conversion project	No
Data Participation Information	
Are there any funded projects, except HMIS or Admin, which are not listed on the Project, Links and Uploads form? This includes projects in the HMIS and from VSP	No

Sage: Reports: HUD ESG CAPER

Project Outcomes

Project outcomes are required for all CAPERS where the program year start date is 1-1-2021 or later. This form replaces the narrative in CR-70 of the eCon Planning Suite.

From the Action Plan that covered ESG for this reporting period copy and paste or retype the information in Question 5 on screen AP-90: "Describe performance standards for evaluating ESG."

The City shall work with the one (1) ESG subrecipient to form the appropriate performance standards customized for the specific ESG activity being carried out. These agreed upon standards will need to be consistent with ESG regulations, City's 2018-2023 Consolidated Plan, and the adopted ESG written standards. The ESG performance standards shall be included in the subrecipient's FY 22-23 grant agreement. Because ESG is a newer program for Moreno Valley, the City fully expects that the performance standards will evolve over time. For now, the City shall continue to consult with the CoC members to discuss the ESG program including performance standards.

Based on the information from the Action Plan response previously provided to HUD:

1. Briefly describe how you met the performance standards identified in A-90 this program year. If they are not measurable as written type in N/A as the answer.

During 2022/23, the City worked with its sole ESG subrecipient to form the appropriate performance standards customized for the specific ESG activity being carried out. These agreed upon standards were incorporated into the subrecipient's grant agreement that included ESG regulations and the City's adopted ESG Policies and Procedures. The City provided ESG technical assistance to the subrecipient through video training, phone meetings and emails as well as perform desk monitoring of payments made to assure the highest possible number of qualifying households served and to meet HUD reporting compliance with the Riverside County Continuum of Care HMIS.

2. Briefly describe what you did not meet and why. If they are not measurable as written type in N/A as the answer.

Although the City performed extensive desk monitoring of the ESG subrecipient's payment requests, it did not perform an onsite monitoring for the ESG subrecipient during 2022/23 due to the administrative demands of the City's Emergency Rental Assistance (ERA) grant. The desk monitoring included a thorough review of ESG homelessness prevention documentation and addressing any deficiencies or requests for information with technical assistance. An onsite monitoring of the subrecipient will be considered during the 2023/24.

OR

3. If your standards were not written as measurable, provide a sample of what you will change them to in the future? If they were measurable and you answered above type in N/A as the answer.

N/A

Financial Information

Sage: Reports: HUD ESG CAPER

ESG Information from IDIS

As of 9/22/2023

FY	Grant Number	Current Authorized Amount	Funds Committed By Recipient	Funds Drawn	Balance Remaining	Obligation Date	Expenditure Deadline
2022	E22MC060567	\$171,973.00	\$62,897.00	\$28,392.58	\$143,580.42	9/14/2022	9/14/2024
2021	E21MC060567	\$173,604.00	\$136,020.00	\$136,020.00	\$37,584.00	9/15/2021	9/15/2023
2020	E20MC060567	\$182,943.00	\$98,720.00	\$98,720.00	\$84,223.00	8/12/2020	8/12/2022
2019	E19MC060567	\$178,214.00	\$123,214.00	\$123,214.00	\$55,000.00	7/31/2019	7/31/2021
2018	E18MC060567	\$174,726.00	\$125,793.56	\$125,793.56	\$48,932.44	9/12/2018	9/12/2020
2017	E17MC060567	\$174,002.00	\$174,002.00	\$174,002.00	\$0	10/19/2017	10/19/2019
2016	E16MC060567	\$167,938.35	\$167,938.35	\$167,938.35	\$0	9/14/2016	9/14/2018
2015	E15MC060567	\$173,123.80	\$173,123.80	\$173,123.80	\$0	9/29/2015	9/29/2017
Total		\$1,662,864.42	\$1,328,048.98	\$1,293,544.56	\$369,319.86		

Expenditures	2022 Yes	2021 _{No}	2020 _{No}	2019 No	2018 No	2017 No	2016 No	2015 No
	FY2022 Annual ESG Funds for							
Homelessness Prevention	Non-COVID							
Rental Assistance	5,497.52							
Relocation and Stabilization Services - Financial Assistance	<u> </u>							
Relocation and Stabilization Services - Services	9,998.06							
Hazard Pay (unique activity)								
Landlord Incentives (unique activity)								
Volunteer Incentives (unique activity)								
Training (unique activity)								
Homeless Prevention Expenses	15.495.58							
	FY2022 Annual ESG Funds for							
Rapid Re-Housing	Non-COVID							
Rental Assistance								
Relocation and Stabilization Services - Financial Assistance								
Relocation and Stabilization Services - Services								
Hazard Pay (unique activity)								
Landlord Incentives (unique activity)								
Volunteer Incentives (unique activity)								
Training (unique activity)								
RRH Expenses	0.00							
	FY2022 Annual ESG Funds for							
Emergency Shelter	Non-COVID							
Essential Services								
Operations								
Renovation								
Major Rehab								
Conversion								
Hazard Pay (unique activity)								
Volunteer Incentives (unique activity)								
Training (unique activity)								
Emergency Shelter Expenses	0.00							
	FY2022 Annual ESG Funds for							
Temporary Emergency Shelter	Non-COVID							
	NOIFCOVID							
Essential Services								
Operations								
Leasing existing real property or temporary structures								
Acquisition								
Renovation								
Hazard Pay (unique activity)								
Volunteer Incentives (unique activity)								
Training (unique activity)								
Other Shelter Costs								
Temporary Emergency Shelter Expenses								
	FY2022 Annual ESG Funds for							
Street Outreach	Non-COVID							
Essential Services								
Hazard Pay <i>(unique activity)</i>								
Volunteer Incentives (unique activity)								

	· .	
Training (unique activity)		
Handwashing Stations/Portable Bathrooms (unique activity)		
Street Outreach Expenses	0.00	
	FY2022 Annual ESG Funds for	
Other ESG Expenditures	Non-COVID	
Cell Phones - for persons in CoC/YHDP funded projects (unique activity)		
Coordinated Entry COVID Enhancements (unique activity)		
Training (unique activity)		
Vaccine Incentives (unique activity)		
HMIS		
Administration	12,897.00	
Other Expenses	12,897.00	
	FY2022 Annual ESG Funds for	
	Non-COVID	
Total Expenditures	28,392.58	
Match	28,392.58	
Total ESG expenditures plus match	56,785.16	

Total expenditures plus match for all years

56,785.16

Sources of Match

	FY2022	FY2021	FY2020	FY2019	FY2018	FY2017	FY2016	FY2015
Total regular ESG plus COVID expenditures brought forward	\$28,392.58	\$0.00	\$0.00	\$0.00	\$0.00	\$0.00	\$0.00	\$0.00
Total ESG used for COVID brought forward	\$0.00	\$0.00	\$0.00	\$0.00	\$0.00	\$0.00	\$0.00	\$0.00
Total ESG used for regular expenses which requires a match	\$28,392.58	\$0.00	\$0.00	\$0.00	\$0.00	\$0.00	\$0.00	\$0.00
Match numbers from financial form	\$28,392.58	\$0.00	\$0.00	\$0.00	\$0.00	\$0.00	\$0.00	\$0.00
Match Percentage	100.00%	0%	0%	0%	0%	0%	0%	0%

Match Source FY2022 FY2021 FY2020 FY2019 FY2018 FY2017 FY2016 FY2015

0.00

Other Non-ESG HUD Funds 12,897.00

Other Federal Funds State Government Local Government

Private Funds 15,495.58

28,392.58

0.00

Other

Program Income

Total Cash Match

28,392.58 0.00 0.00 0.00 0.00 0.00 0.00 0.00 0.00

0.00

0.00

0.00

0.00

Non Cash Match Total Match

9/27/23, 3:43 PM Sage: Reports: HUD ESG-CV



HUD ESG-CV

Report: ESG-CV

Period: 7/1/2022 - 9/30/2022 (FY2022 Q8)

Your user level here: Data Entry

Report Date Range

7/1/2022 to 9/30/2022

Report first submitted to HUD on

10/28/2022

Reporting Requirements Identified

Identify the expenditures made to date	Admin, Landlord Incentives, Emergency Shelter, Street Outreach, Rapid Re-Housing, Homelessness Prevention
Have you made any expenditures?	Yes
Have you executed your ESG-CV Grant Agreement?	Yes

HMIS/VSP Contacts Identified

Organization	HMIS/VSP ID	VSP?	Contact Name	Contact Email	Contact Phone
County of Riverside Housing, Homelessness Prevention and Workforce Solutions Department	RivCo	No	Gordon Kuang	gkuang@rivco.org	(951)343-5421

23, 3.43 PIVI Project and Bund	la l iet				Say	е. Кер	JI 18. T 10	D ESG-CV					
Component Type	Subrecipient	Sub- subrecipint	Project Name	Carried Forward?	Start Date	End Date	HMIS ID	HMIS Full Name	VSP?	Bundle - Quarterly	Bundle Sent?	Bundle - Cumulative	Bundle Sent?
Emergency Shelter (CV)	The Salvation Army		The Salvation Army ESG-CV Emergency Shelter City of Moreno Valley	Υ	12/1/2021		RivCo	County of Riverside Housing, Homelessness Prevention and Workforce Solutions Department	No	RivCo- ES-CV-1	Yes	RivCo-ES- CV-3	Yes
Emergency Shelter (CV)	United States Veterans Initiative		US Vets ESG- CV Emergency Shelter MV	Y	7/1/2020		RivCo	County of Riverside Housing, Homelessness Prevention and Workforce Solutions Department	No	RivCo- ES-CV-1	Yes	RivCo-ES- CV-2	Yes
Homelessness Prevention	Inland Socal United Way		United Way I.V. ESG Cares HP MV Rental Rescue	Y	10/1/2020		RivCo	County of Riverside Housing, Homelessness Prevention and Workforce Solutions Department	No	<u>RivCo-</u> HP-1	Yes	RivCo-HP- 3	Yes
Homelessness Prevention	Lutheran Social Services of Southern California		Lutheran Social Services ESG- CV MV HP Rental	Y	7/1/2020		RivCo	County of Riverside Housing, Homelessness Prevention and Workforce Solutions Department	No	RivCo- HP-1	Yes	RivCo-HP- 2	Yes
Homelessness Prevention	The Salvation Army		The Salvation Army ESG-CV Homeless Prevention MV	Y	7/1/2020		RivCo	County of Riverside Housing, Homelessness Prevention and Workforce Solutions Department	No	RivCo- HP-1	Yes	RivCo-HP- 2	Yes
Homelessness Prevention	United States Veterans Initiative		US Vets ESG- CV Homelessness Prevention MV	Υ	7/1/2020		RivCo	County of Riverside Housing, Homelessness Prevention and Workforce Solutions Department	No	RivCo- HP-1	Yes	RivCo-HP- 2	Yes
PH - Rapid Re- Housing	Inland Socal United Way		United Way I.V. ESG Cares RR MV Rental Rescue	Υ	10/1/2020		RivCo	County of Riverside Housing, Homelessness Prevention and Workforce Solutions Department	No	RivCo- RRH-1	Yes	RivCo- RRH-3	Yes
PH - Rapid Re- Housing	The Salvation Army		The Salvation Army ESG-CV Rapid Rehousing MV	Y	7/1/2020		RivCo	County of Riverside Housing, Homelessness Prevention and Workforce Solutions Department	No	RivCo- RRH-1	Yes	RivCo- RRH-2	Yes
Street Outreach	Remnant of Life Worship Center		RoL Street Outreach ESG- CV MV	Y	4/1/2021		RivCo	County of Riverside Housing, Homelessness Prevention and Workforce Solutions Department	No	RivCo- SO-1	Yes	RivCo-SO- 3	Yes

Component Type	Subrecipient	Sub- subrecipint	Project Name	Carried Forward?	Start Date	End Date	HMIS ID	HMIS Full Name	VSP?	Bundle - Quarterly	Bundle Sent?	Bundle - Cumulative	Bundle Sent?
Street Outreach	United States Veterans Initiative		US Vets Street Outreach MV	Y	7/1/2020		RivCo	County of Riverside Housing, Homelessness Prevention and Workforce Solutions Department	No	RivCo- SO-1	Yes	RivCo-SO- 2	Yes

CUMULATIVE Projects carried out during the program year (according to files that have been uploaded)

Components	Projects	Total Persons Reported	Total Households Reported
Emergency Shelter/Temporary Emergency Shelter	2	25	25
Day Shelter	0	0	0
Transitional Housing	0	0	0
Total Emergency Shelter Component	2	25	25
Total Street Outreach	2	16	16
Total PH - Rapid Re-Housing	2	39	39
Total Homelessness Prevention	4	175	86

QUARTERLY Projects carried out during the program year (according to files that have been uploaded)

Components	Projects	Total Persons Reported	Total Households Reported
Emergency Shelter/Temporary Emergency Shelter	2	7	7
Day Shelter	0	0	0
Transitional Housing	0	0	0
Total Emergency Shelter Component	2	7	7
Total Street Outreach	2	1	1
Total PH - Rapid Re-Housing	2	31	31
Total Homelessness Prevention	4	152	70

Narrative for Projects Missing on Previous Submission

Temporary Emergency Shelters – essential services

- no data -

Information on Allowable Activities

Temporary Emergency Shelters – operating costs	No
Temporary Emergency Shelters – leasing existing real property or temporary structures	No
Temporary Emergency Shelters – acquisition of real property	No
Temporary Emergency Shelters – renovation of real property	No
Training	No
Hazard Pay	No
Handwashing Stations, Portable Bathrooms, Laundry Service	No
Landlord Incentives	Yes
Briefly describe what you provided through this service, including how you used these services to prevent, prepare for, and respond to the COVID-19 response and recovery and why you believe it was necessary for your crisis response effort.	Landlord Incentive payments of up to 3 times the rental fee to expedite placement of homeless or at risk of homelessness persons impacted by COVID-19. It was necessary to have them placed and removed from a congregate setting to reduce the spread of COVID-19.
Volunteer Incentives	No
Transportation (community-wide transport for testing or vaccination)	No
Vaccine Incentives	No
Coordinated Entry COVID Enhancements	No
I have completed all the fields on this form relevant to this submission	Yes

No

Financial Information

Category	This Quarter	Total Previous Submissions	Total Current + Previous
Expenditures for Homelessness Prevention			
Rental Housing	183,174.70	146,973.68	330,148.38
Relocation and Stabilization Services - Financial Assistance		0.00	0.00
Relocation and Stabilization Services - Services	2,005.53	81,719.69	83,725.22
Hazard Pay (unique activity)		0.00	0.00
Landlord Incentives (unique activity)		0.00	0.00
Volunteer Incentives (unique activity)		0.00	0.00
Training (unique activity)		0.00	0.00
Subtotal Homelessness Prevention	185,180.23	228,693.37	413,873.60
Expenditures for Rapid Rehousing			
Rental Housing	89,775.91	139,607.67	229,383.58
Relocation and Stabilization Services - Financial Assistance		0.00	0.00
Relocation and Stabilization Services - Services	34,156.62	178,957.13	213,113.75
Hazard Pay (unique activity)		0.00	0.00
Landlord Incentives (unique activity)	19,912.00	17,250.00	37,162.00
Volunteer Incentives (unique activity)		0.00	0.00
Training (unique activity)		0.00	0.00
Subtotal Rapid Rehousing	143,844.53	335,814.80	479,659.33
Expenditures for Emergency Shelter (Normal)			
Essential Services	27,845.82	43,309.29	71,155.11
Operations		40,794.11	40,794.11
Renovation		0.00	0.00
Major Rehab		0.00	0.00
Conversion		0.00	0.00
Hazard Pay (unique activity)		0.00	0.00
Volunteer Incentives (unique activity)		0.00	0.00
Training (unique activity)		0.00	0.00
Subtotal Emergency Shelter	27,845.82	84,103.40	111,949.22
Expenditures for Temporary Emergency Shelter			
Essential Services		0.00	0.00
Operations		0.00	0.00
Leasing existing real property or temporary structures		0.00	0.00
Acquisition		0.00	0.00
Renovation		0.00	0.00
Hazard Pay (unique activity)		0.00	0.00
Volunteer Incentives (unique activity)		0.00	0.00
Training (unique activity)		0.00	0.00
Other Shelter Costs		0.00	0.00
Subtotal Temporary Emergency Shelter	0.00	0.00	0.00
Expenditures for Street Outreach			
Essential Services		58,658.37	58,658.37
Hazard Pay (unique activity)		0.00	0.00
Handwashing Stations, Portable Bathrooms, Laundry Services (unique activity,)	0.00	0.00
Volunteer Incentives (unique activity)		0.00	0.00
Training (unique activity)		0.00	0.00
Subtotal Street Outreach	0.00	58,658.37	58,658.37

Other ESG-CV Expenditures

Cell Phones - for persons in Coc/YHDP funded projects (unique activity)		0.00	0.00
Coordinated Entry COVID Enhancements (unique activity)		0.00	0.00
Training (unique activity)		0.00	0.00
Vaccine Incentives (unique activity)		0.00	0.00
HMIS		0.00	0.00
Administration	11,861.25	70,254.66	82,115.91
Subtotal Other Expenditures	11,861.25	70,254.66	82,115.91

Total ESG-CV Expenditures

368,731.83 777,524.60 1,146,256.43

CLOSE OUT

IS THIS THE FINAL REPORT? No

Contact Information

Prefix Mrs
First Name Rina

Middle Name

Last Name Galit

Suffix

Organization Willdan - City of Moreno Valley

Department

Title Analyst

Street Address 1 14177 Frederick St

Street Address 2

City Moreno Valley
State / Territory California
ZIP Code 92553

E-mail Address rgalit@moval.org
Confirm E-mail Address rgalit@moval.org
Phone Number (619)944-0373

Extension Fax Number

Additional Comments

June expenditures were included in this reporting period due to data received after prior quarter report submission.

Total June Expenditures = \$61,988.24

Breakdown:

Emergency Shelter - Services Total = \$12,366.80

Rapid Rehousing Total = \$49,621.44 Rental Housing = \$40,453.34 Services = \$9,168.10

This optional form is provided for recipients to provide any explanations or other information they believe would be helpful to HUD as they review this submission.

9/27/23, 3:45 PM Sage: Reports: HUD ESG-CV



HUD ESG-CV

Report: ESG-CV Period: 10/1/2022 - 12/31/2022 (FY2023 Q9) Your user level here: Data Entry

Report Date Range

10/1/2022 to 12/31/2022

Report first submitted to HUD on

1/30/2023

Reporting	Requirements	Identified
-----------	--------------	------------

Have you executed your ESG-CV Grant Agreement?	Yes
Have you made any expenditures?	Yes
Identify the expenditures made to date	Admin, Landlord Incentives, Emergency Shelter, Street Outreach, Rapid Re-Housing, Homelessness Prevention

HMIS/VSP Contacts Identified

Organization	HMIS/VSP ID	VSP?	Contact Name	Contact Email	Contact Phone
County of Riverside Housing, Homelessness Prevention and Workforce Solutions Department	RivCo	No	Gordon Kuang	gkuang@rivco.org	(951)343-5421

Project and Bundl Component Type	e List Subrecipient	Sub- subrecipint	Project Name	Carried Forward?	Start Date	End Date	HMIS ID	HMIS Full Name	VSP?	Bundle - Quarterly	Bundle Sent?	Bundle - Cumulative	Bundle Sent?
Emergency Shelter (CV)	The Salvation Army		The Salvation Army ESG-CV Emergency Shelter City of Moreno Valley	Υ	12/1/2021		RivCo	County of Riverside Housing, Homelessness Prevention and Workforce Solutions Department	No	RivCo- ES-CV-1	Yes	RivCo-ES- CV-3	Yes
Emergency Shelter (CV)	United States Veterans Initiative		US Vets ESG- CV Emergency Shelter MV	Y	7/1/2020	6/30/2022	RivCo	County of Riverside Housing, Homelessness Prevention and Workforce Solutions Department	No			RivCo-ES- CV-2	Yes
Homelessness Prevention	Inland Socal United Way		United Way I.V. ESG Cares HP MV Rental Rescue	Y	10/1/2020	9/30/2022	RivCo	County of Riverside Housing, Homelessness Prevention and Workforce Solutions Department	No			RivCo-HP- 4	Yes
Homelessness Prevention	Lutheran Social Services of Southern California		Lutheran Social Services ESG- CV MV HP Rental	Y	7/1/2020	7/31/2022	RivCo	County of Riverside Housing, Homelessness Prevention and Workforce Solutions Department	No			RivCo-HP- 2	Yes
Homelessness Prevention	The Salvation Army		The Salvation Army ESG-CV Homeless Prevention MV	Y	7/1/2020	9/30/2022	RivCo	County of Riverside Housing, Homelessness Prevention and Workforce Solutions Department	No			RivCo-HP- 3	Yes
Homelessness Prevention	United States Veterans Initiative		US Vets ESG- CV Homelessness Prevention MV	Y	7/1/2020	6/30/2022	RivCo	County of Riverside Housing, Homelessness Prevention and Workforce Solutions Department	No			RivCo-HP- 1	Yes
PH - Rapid Re- Housing	Inland Socal United Way		United Way I.V. ESG Cares RR MV Rental Rescue	Y	10/1/2020	6/30/2022	RivCo	County of Riverside Housing, Homelessness Prevention and Workforce Solutions Department	No			RivCo- RRH-3	Yes
PH - Rapid Re- Housing	The Salvation Army		The Salvation Army ESG-CV Rapid Rehousing MV	Υ	7/1/2020	9/30/2022	RivCo	County of Riverside Housing, Homelessness Prevention and Workforce Solutions Department	No			RivCo- RRH-2	Yes
PH - Rapid Re- Housing	The Salvation Army		The Salvation Army ESG-CV Rapid Rehousing MV#2	N	12/1/2021		RivCo	County of Riverside Housing, Homelessness Prevention and Workforce Solutions Department	No	RivCo- RRH-1	Yes	RivCo- RRH-4	Yes
Street Outreach	Remnant of Life Worship Center		RoL Street Outreach ESG- CV MV	Y	4/1/2021	4/30/2021	RivCo	County of Riverside Housing, Homelessness Prevention and Workforce Solutions Department	No			RivCo-SO- 2	Yes

Compon Type	ent Subrecipient	Sub- subrecipint	Project Name	Carried Forward?	Start Date	End Date	HMIS ID	HMIS Full Name	VSP?	Bundle - Quarterly	Bundle Sent?	Bundle - Cumulative	Bundle Sent?
Street Outreach	United States Veterans Initiative		US Vets Street Outreach MV	Y	7/1/2020	6/30/2022	RivCo	County of Riverside Housing, Homelessness Prevention and Workforce Solutions Department	No			RivCo-SO- 1	Yes

CUMULATIVE Projects carried out during the program year (according to files that have been uploaded)

Components	Projects	Total Persons Reported	Total Households Reported
Emergency Shelter/Temporary Emergency Shelter	2	30	26
Day Shelter	0	0	0
Transitional Housing	0	0	0
Total Emergency Shelter Component	2	30	26
Total Street Outreach	2	16	16
Total PH - Rapid Re-Housing	3	86	83
Total Homelessness Prevention	4	168	83

QUARTERLY Projects carried out during the program year (according to files that have been uploaded)

Components	Projects	Total Persons Reported	Total Households Reported
Emergency Shelter/Temporary Emergency Shelter	1	11	7
Day Shelter	0	0	0
Transitional Housing	0	0	0
Total Emergency Shelter Component	1	11	7
Total PH - Rapid Re-Housing	1	29	26

Narrative for Projects Missing on Previous Submission

Explain why there are projects newly-entered in this submission which started in the previous period and were not reported then

Per Gordon's request, add exact project name to clarify data.

Information on Allowable Activities

Vaccine Incentives

Coordinated Entry COVID Enhancements

I have completed all the fields on this form relevant to this submission

Temporary Emergency Shelters – essential services	No
Temporary Emergency Shelters – operating costs	No
Temporary Emergency Shelters – leasing existing real property or temporary structures	No
Temporary Emergency Shelters – acquisition of real property	No
Temporary Emergency Shelters – renovation of real property	No
Training	No
Hazard Pay	No
Handwashing Stations, Portable Bathrooms, Laundry Service	No
Landlord Incentives	Yes
Briefly describe what you provided through this service, including how you used these services to prevent, prepare for, and respond to the COVID-19 response and recovery and why you believe it was necessary for your crisis response effort.	Land or at plac
Volunteer Incentives	No
Transportation (community-wide transport for testing or vaccination)	No

ndlord Incentive payments of up to 3 times the rental fee to expedite placement of homeless at risk of homelessness persons impacted by COVID-19. It was necessary to have them ced and removed from a congregate setting to reduce the spread of COVID-19.

No

No

Yes

Financial Information

Category	This Quarter	Total Previous Submissions	Total Current + Previous
Expenditures for Homelessness Prevention			
Rental Housing		330,148.38	330,148.38
Relocation and Stabilization Services - Financial Assistance		0.00	0.00
Relocation and Stabilization Services - Services		83,725.22	83,725.22
Hazard Pay (unique activity)		0.00	0.00
Landlord Incentives (unique activity)		0.00	0.00
Volunteer Incentives (unique activity)		0.00	0.00
Training (unique activity)		0.00	0.00
Subtotal Homelessness Prevention	0.00	413,873.60	413,873.60
Expenditures for Rapid Rehousing			
Rental Housing		229,383.58	229,383.58
Relocation and Stabilization Services - Financial Assistance		0.00	0.00
Relocation and Stabilization Services - Services	87,326.67	213,113.75	300,440.42
Hazard Pay (unique activity)		0.00	0.00
Landlord Incentives (unique activity)		37,162.00	37,162.00
Volunteer Incentives (unique activity)		0.00	0.00
Training (unique activity)		0.00	0.00
Subtotal Rapid Rehousing	87,326.67	479,659.33	566,986.00
Expenditures for Emergency Shelter (Normal)			
Essential Services	4,092.92	71,155.11	75,248.03
Operations		40,794.11	40,794.11
Renovation		0.00	0.00
Major Rehab		0.00	0.00
Conversion		0.00	0.00
Hazard Pay (unique activity)		0.00	0.00
Volunteer Incentives (unique activity)		0.00	0.00
Training (unique activity)		0.00	0.00
Subtotal Emergency Shelter	4,092.92	111,949.22	116,042.14
Expenditures for Temporary Emergency Shelter			
Essential Services		0.00	0.00
Operations		0.00	0.00
Leasing existing real property or temporary structures		0.00	0.00
Acquisition		0.00	0.00
Renovation		0.00	0.00
Hazard Pay (unique activity)		0.00	0.00
Volunteer Incentives (unique activity)		0.00	0.00
Training (unique activity)		0.00	0.00
Other Shelter Costs		0.00	0.00
Subtotal Temporary Emergency Shelter	0.00	0.00	0.00
Expenditures for Street Outreach			
Essential Services		58,658.37	58,658.37
Hazard Pay (unique activity)		0.00	0.00
Handwashing Stations, Portable Bathrooms, Laundry Services (unique activity))	0.00	0.00
Volunteer Incentives (unique activity)		0.00	0.00
Training (unique activity)		0.00	0.00
Subtotal Street Outreach	0.00	58,658.37	58,658.37
Other ESG-CV Expenditures			
Cell Phones - for persons in Coc/YHDP funded projects (unique activity)		0.00	0.00
· · · · · · · · · · · · · · · · · · ·		2.00	2.30

Coordinated Entry COVID Enhancements (unique activity)		0.00	0.00	
Training (unique activity)		0.00	0.00	
Vaccine Incentives (unique activity)		0.00	0.00	
HMIS		0.00	0.00	
Administration	31,828.00	82,115.91	113,943.91	
Subtotal Other Expenditures	31,828.00	82,115.91	113,943.91	

Total ESG-CV Expenditures

123,247.59 1,146,256.43 1,269,504.02

CLOSE OUT

IS THIS THE FINAL REPORT? No

Contact Information

Prefix Mrs First Name Rina

Middle Name

Last Name Galit

Suffix

Organization Willdan Financial Services

Department

Title Analyst

Street Address 1 27368 Via Industria

Suite 200 Street Address 2 City Temecula State / Territory California ZIP Code 92590

E-mail Address rinag@moval.org Confirm E-mail Address rinag@moval.org (619)944-0373 Phone Number

Extension Fax Number

Additional Comments

- no data -

9/27/23, 3:46 PM Sage: Reports: HUD ESG-CV



HUD ESG-CV

Report: ESG-CV Period: 1/1/2023 - 3/31/2023 (FY2023 Q10)

Your user level here: Data Entry

Report Date Range

1/1/2023 to 3/31/2023

Report first submitted to HUD on

4/28/2023

Reporting Requirements Identified

Have you executed your ESG-CV Grant Agreement?	Yes
Have you made any expenditures?	Yes
Identify the expenditures made to date	Admin, Landlord Incentives, Emergency Shelter, Street Outreach, Rapid Re-Housing, Homelessness Prevention

HMIS/VSP Contacts Identified

Organization	HMIS/VSP ID	VSP?	Contact Name	Contact Email	Contact Phone
County of Riverside Housing, Homelessness Prevention and Workforce Solutions Department	RivCo	No	Gordon Kuang	gkuang@rivco.org	(951)343-5421

Project and Bundle	e List												
Component Type	Subrecipient	Sub- subrecipint	Project Name	Carried Forward?	Start Date	End Date	HMIS ID	HMIS Full Name	VSP?	Bundle - Quarterly	Bundle Sent?	Bundle - Cumulative	Bundle Sent?
Emergency Shelter (CV)	The Salvation Army		The Salvation Army ESG-CV Emergency Shelter City of Moreno Valley	Y	12/1/2021		RivCo	County of Riverside Housing, Homelessness Prevention and Workforce Solutions Department	No	RivCo- ES-CV-1	Yes	RivCo-ES- CV-3	Yes
Emergency Shelter (CV)	United States Veterans Initiative		US Vets ESG- CV Emergency Shelter MV	Y	7/1/2020	6/30/2022	RivCo	County of Riverside Housing, Homelessness Prevention and Workforce Solutions Department	No			RivCo-ES- CV-2	Yes
Homelessness Prevention	Inland Socal United Way		United Way I.V. ESG Cares HP MV Rental Rescue	Y	10/1/2020	9/30/2022	RivCo	County of Riverside Housing, Homelessness Prevention and Workforce Solutions Department	No			RivCo-HP- 4	Yes
Homelessness Prevention	Lutheran Social Services of Southern California		Lutheran Social Services ESG- CV MV HP Rental	Y	7/1/2020	7/31/2022	RivCo	County of Riverside Housing, Homelessness Prevention and Workforce Solutions Department	No			RivCo-HP- 2	Yes
Homelessness Prevention	The Salvation Army		The Salvation Army ESG-CV Homeless Prevention MV	Y	7/1/2020	9/30/2022	RivCo	County of Riverside Housing, Homelessness Prevention and Workforce Solutions Department	No			RivCo-HP- 3	Yes
Homelessness Prevention	United States Veterans Initiative		US Vets ESG- CV Homelessness Prevention MV	Υ	7/1/2020	6/30/2022	RivCo	County of Riverside Housing, Homelessness Prevention and Workforce Solutions Department	No			RivCo-HP- 1	Yes
PH - Rapid Re- Housing	Inland Socal United Way		United Way I.V. ESG Cares RR MV Rental Rescue	Υ	10/1/2020	6/30/2022	RivCo	County of Riverside Housing, Homelessness Prevention and Workforce Solutions Department	No			RivCo- RRH-3	Yes
PH - Rapid Re- Housing	The Salvation Army		The Salvation Army ESG-CV Rapid Rehousing MV	Y	7/1/2020	9/30/2022	RivCo	County of Riverside Housing, Homelessness Prevention and Workforce Solutions Department	No			RivCo- RRH-2	Yes
PH - Rapid Re- Housing	The Salvation Army		The Salvation Army ESG-CV Rapid Rehousing MV#2	Υ	12/1/2021		RivCo	County of Riverside Housing, Homelessness Prevention and Workforce Solutions Department	No	RivCo- RRH-1	Yes	RivCo- RRH-4	Yes
Street Outreach	Remnant of Life Worship Center		RoL Street Outreach ESG- CV MV	Y	4/1/2021	4/30/2021	RivCo	County of Riverside Housing, Homelessness Prevention and Workforce Solutions Department	No			RivCo-SO- 3	Yes

Component Type	Subrecipient	Sub- subrecipint	Project Name	Carried Forward?	Start Date	End Date	HMIS ID	HMIS Full Name	VSP?	Bundle - Quarterly	Bundle Sent?	Bundle - Cumulative	Bundle Sent?
Street Outreach	The Salvation Army		The Salvation Army ESG-CV Street Outreach MV#2	N	1/1/2023		RivCo	County of Riverside Housing, Homelessness Prevention and Workforce Solutions Department	No	RivCo- SO-1	Yes	RivCo-SO- 4	Yes
Street Outreach	United States Veterans Initiative		US Vets Street Outreach MV	Y	7/1/2020	6/30/2022	RivCo	County of Riverside Housing, Homelessness Prevention and Workforce Solutions Department	No			RivCo-SO- 2	Yes

CUMULATIVE Projects carried out during the program year (according to files that have been uploaded)

Components	Projects	Total Persons Reported	Total Households Reported
Emergency Shelter/Temporary Emergency Shelter	2	42	36
Day Shelter	0	0	0
Transitional Housing	0	0	0
Total Emergency Shelter Component	2	42	36
Total Street Outreach	3	27	27
Total PH - Rapid Re-Housing	3	90	87
Total Homelessness Prevention	4	168	83

QUARTERLY Projects carried out during the program year (according to files that have been uploaded)

Components	Projects	Total Persons Reported	Total Households Reported
Emergency Shelter/Temporary Emergency Shelter	1	17	14
Day Shelter	0	0	0
Transitional Housing	0	0	0
Total Emergency Shelter Component	1	17	14
Total Street Outreach	1	11	11
Total PH - Rapid Re-Housing	1	22	22

Narrative for Projects Missing on Previous Submission

Explain why there are projects newly-entered in this submission which started in the previous period and were not reported then

Added 'The Salvation Army ESG-CV Rapid Rehousing MV' as this was shown as ended in SAGE, however this is an ongoing project

Information on Allowable Activities

Temporary Emergency Shelters – essential services	No
Temporary Emergency Shelters – operating costs	No
Temporary Emergency Shelters – leasing existing real property or temporary structures	No
Temporary Emergency Shelters – acquisition of real property	No
Temporary Emergency Shelters – renovation of real property	No
Training	No
Hazard Pay	No
Handwashing Stations, Portable Bathrooms, Laundry Service	No
Landlord Incentives	Yes
Briefly describe what you provided through this service, including how you used these services to prevent, prepare for, and respond to the COVID-19 response and recovery and why you believe it was necessary for your crisis response effort.	Landlord Incentive payments of up to 3 times the rental fee to expedite placement of homeless or at risk of homelessness persons impacted by COVID-19. It was necessary to have them placed and removed from a congregate setting to reduce the spread of COVID-19.
Volunteer Incentives	No
Transportation (community-wide transport for testing or vaccination)	No
Vaccine Incentives	No
Coordinated Entry COVID Enhancements	No
I have completed all the fields on this form relevant to this submission	Yes

Financial Information

Category	This Quarter	Total Previous Submissions	Total Current + Previous
Expenditures for Homelessness Prevention			
Rental Housing		330,148.38	330,148.38
Relocation and Stabilization Services - Financial Assistance		0.00	0.00
Relocation and Stabilization Services - Services		83,725.22	83,725.22
Hazard Pay (unique activity)		0.00	0.00
Landlord Incentives (unique activity)		0.00	0.00
Volunteer Incentives (unique activity)		0.00 0.00	0.00 0.00
Training (unique activity) Subtotal Homelessness Prevention	0.00	413,873.60	413,873.60
Expenditures for Rapid Rehousing			
Rental Housing	1,885.00	229,383.58	231,268.58
Relocation and Stabilization Services - Financial Assistance	.,000.00	0.00	0.00
Relocation and Stabilization Services - Services		300,440.42	300,440.42
Hazard Pay (unique activity)		0.00	0.00
Landlord Incentives (unique activity)		37,162.00	37,162.00
Volunteer Incentives (unique activity)		0.00	0.00
Training (unique activity)		0.00	0.00
Subtotal Rapid Rehousing	1,885.00	566,986.00	568,871.00
Expenditures for Emergency Shelter (Normal)			
Essential Services	10,596.00	75,248.03	85,844.03
Operations		40,794.11	40,794.11
Renovation		0.00	0.00
Major Rehab		0.00	0.00
Conversion		0.00	0.00
Hazard Pay (unique activity)		0.00	0.00
Volunteer Incentives (unique activity) Training (unique activity)		0.00	0.00 0.00
Subtotal Emergency Shelter	10,596.00	116,042.14	126,638.14
Expenditures for Temporary Emergency Shelter			
Essential Services		0.00	0.00
Operations		0.00	0.00
Leasing existing real property or temporary structures		0.00	0.00
Acquisition		0.00	0.00
Renovation		0.00	0.00
Hazard Pay (unique activity)		0.00	0.00
Volunteer Incentives (unique activity)		0.00	0.00
Training (unique activity)		0.00	0.00
Other Shelter Costs Subtotal Temporary Emergency Shelter	0.00	0.00	0.00
Expenditures for Street Outreach			
Essential Services	1,886.00	58,658.37	60,544.37
Hazard Pay (unique activity)	1,000.00	0.00	0.00
Handwashing Stations, Portable Bathrooms, Laundry Services (unique activity,)	0.00	0.00
Volunteer Incentives (unique activity)		0.00	0.00
Training (unique activity)		0.00	0.00
Subtotal Street Outreach	1,886.00	58,658.37	60,544.37
Other ESG-CV Expenditures			
Cell Phones - for persons in Coc/YHDP funded projects (unique activity)		0.00	0.00

Coordinated Entry COVID Enhancements (unique activity)		0.00	0.00	
Training (unique activity)		0.00	0.00	
Vaccine Incentives (unique activity)		0.00	0.00	
HMIS		0.00	0.00	
Administration	16,511.58	113,943.91	130,455.49	
Subtotal Other Expenditures	16,511.58	113,943.91	130,455.49	

Total ESG-CV Expenditures

30,878.58 1,269,504.02 1,300,382.60

CLOSE OUT

IS THIS THE FINAL REPORT? No

Contact Information

Prefix

First Name Rina

Middle Name

Last Name Galit

Suffix

Organization Willdan Financial Services

Department

Title Consultant
Street Address 1 27368 Via Industria

 Street Address 2
 Suite 200

 City
 Temecula

 State / Territory
 California

 ZIP Code
 92590

E-mail Address rinag@moval.org
Confirm E-mail Address rinag@moval.org
Phone Number (619)944-0373

Extension Fax Number

Additional Comments

This optional form is provided for recipients to provide any explanations or other information they believe would be helpful to HUD as they review this submission.

9/27/23, 3:47 PM Sage: Reports: HUD ESG-CV



HUD ESG-CV

Report: ESG-CV

Period: 4/1/2023 - 6/30/2023 (FY2023 Q11)

Your user level here: Data Entry

Report Date Range

4/1/2023 to 6/30/2023

Report first submitted to HUD on

7/27/2023

Reporting Requirements Identified

Have you executed your ESG-CV Grant Agreement?	Yes
Have you made any expenditures?	Yes
Identify the expenditures made to date	Admin, Landlord Incentives, Emergency Shelter, Street Outreach, Rapid Re-Housing, Homelessness Prevention

HMIS/VSP Contacts Identified

Organization	HMIS/VSP ID	VSP?	Contact Name	Contact Email	Contact Phone
County of Riverside Housing, Homelessness Prevention and Workforce Solutions Department	RivCo	No	Gordon Kuang	gkuang@rivco.org	(951)343-5421

D	-1:-4												
Project and Bundle Component Type	e List Subrecipient	Sub- subrecipint	Project Name	Carried Forward?	Start Date	End Date	HMIS ID	HMIS Full Name	VSP?	Bundle - Quarterly	Bundle Sent?	Bundle - Cumulative	Bundle Sent?
Emergency Shelter (CV)	The Salvation Army		The Salvation Army ESG-CV Emergency Shelter City of Moreno Valley	Y	12/1/2021		RivCo	County of Riverside Housing, Homelessness Prevention and Workforce Solutions Department	No	RivCo- ES-CV-1	Yes	RivCo-ES- CV-3	Yes
Emergency Shelter (CV)	United States Veterans Initiative		US Vets ESG- CV Emergency Shelter MV	Υ	7/1/2020	6/30/2022	RivCo	County of Riverside Housing, Homelessness Prevention and Workforce Solutions Department	No			RivCo-ES- CV-2	Yes
Homelessness Prevention	Inland Socal United Way		United Way I.V. ESG Cares HP MV Rental Rescue	Y	10/1/2020	9/30/2022	RivCo	County of Riverside Housing, Homelessness Prevention and Workforce Solutions Department	No			RivCo-HP- 5	Yes
Homelessness Prevention	Inland Social United Way		City of Moreno Valley ESG-CV	N	10/1/2020		RivCo	County of Riverside Housing, Homelessness Prevention and Workforce Solutions Department	No	RivCo- HP-1	Yes	RivCo-HP- 6	Yes
Homelessness Prevention	Lutheran Social Services of Southern California		Lutheran Social Services ESG- CV MV HP Rental	Y	7/1/2020	7/31/2022	RivCo	County of Riverside Housing, Homelessness Prevention and Workforce Solutions Department	No			RivCo-HP- 3	Yes
Homelessness Prevention	The Salvation Army		The Salvation Army ESG-CV Homeless Prevention MV	Y	7/1/2020	9/30/2022	RivCo	County of Riverside Housing, Homelessness Prevention and Workforce Solutions Department	No			RivCo-HP- 4	Yes
Homelessness Prevention	United States Veterans Initiative		US Vets ESG- CV Homelessness Prevention MV	Y	7/1/2020	6/30/2022	RivCo	County of Riverside Housing, Homelessness Prevention and Workforce Solutions Department	No			RivCo-HP- 2	Yes
PH - Rapid Re- Housing	Inland Socal United Way		United Way I.V. ESG Cares RR MV Rental Rescue	Υ	10/1/2020	6/30/2022	RivCo	County of Riverside Housing, Homelessness Prevention and Workforce Solutions Department	No			RivCo- RRH-3	Yes
PH - Rapid Re- Housing	The Salvation Army		The Salvation Army ESG-CV Rapid Rehousing MV	Y	7/1/2020	9/30/2022	RivCo	County of Riverside Housing, Homelessness Prevention and Workforce Solutions Department	No			RivCo- RRH-2	Yes
PH - Rapid Re- Housing	The Salvation Army		The Salvation Army ESG-CV Rapid Rehousing MV#2	Υ	12/1/2021		RivCo	County of Riverside Housing, Homelessness Prevention and Workforce Solutions Department	No	RivCo- RRH-1	Yes	RivCo- RRH-4	Yes

Component Type	Subrecipient	Sub- subrecipint	Project Name	Carried Forward?	Start Date	End Date	HMIS ID	HMIS Full Name	VSP?	Bundle - Quarterly	Bundle Sent?	Bundle - Cumulative	Bundle Sent?
Street Outreach	Remnant of Life Worship Center		RoL Street Outreach ESG- CV MV	Y	4/1/2021	4/30/2021	RivCo	County of Riverside Housing, Homelessness Prevention and Workforce Solutions Department	No			RivCo-SO- 3	Yes
Street Outreach	The Salvation Army		The Salvation Army ESG-CV Street Outreach MV#2	Y	1/1/2023		RivCo	County of Riverside Housing, Homelessness Prevention and Workforce Solutions Department	No	RivCo- SO-1	Yes	RivCo-SO- 4	Yes
Street Outreach	United States Veterans Initiative		US Vets Street Outreach MV	Y	7/1/2020	6/30/2022	RivCo	County of Riverside Housing, Homelessness Prevention and Workforce Solutions Department	No			RivCo-SO- 2	Yes

CUMULATIVE Projects carried out during the program year (according to files that have been uploaded)

Components	Projects	Total Persons Reported	Total Households Reported
Emergency Shelter/Temporary Emergency Shelter	2	58	43
Day Shelter	0	0	0
Transitional Housing	0	0	0
Total Emergency Shelter Component	2	58	43
Total Street Outreach	3	29	29
Total PH - Rapid Re-Housing	3	91	87
Total Homelessness Prevention	5	183	98

QUARTERLY Projects carried out during the program year (according to files that have been uploaded)

Components	Projects	Total Persons Reported	Total Households Reported
Emergency Shelter/Temporary Emergency Shelter	1	20	10
Day Shelter	0	0	0
Transitional Housing	0	0	0
Total Emergency Shelter Component	1	20	10
Total Street Outreach	1	10	10
Total PH - Rapid Re-Housing	1	7	6
Total Homelessness Prevention	1	1	1

Narrative for Projects Missing on Previous Submission

Explain why there are projects newly-entered in this submission which started in the previous period and were Inland SoCal United Way reported data for May which needs to be included not reported then in this report.

Information on Allowable Activities

Vaccine Incentives

Coordinated Entry COVID Enhancements

I have completed all the fields on this form relevant to this submission $% \left\{ \left(1\right) \right\} =\left\{ \left(1\right)$

Temporary Emergency Shelters – essential services	No
Temporary Emergency Shelters – operating costs	No
Temporary Emergency Shelters – leasing existing real property or temporary structures	No
Temporary Emergency Shelters – acquisition of real property	No
Temporary Emergency Shelters – renovation of real property	No
Training	No
Hazard Pay	No
Handwashing Stations, Portable Bathrooms, Laundry Service	No
Landlord Incentives	Yes
Briefly describe what you provided through this service, including how you used these services to prevent, prepare for, and respond to the COVID-19 response and recovery and why you believe it was necessary for your crisis response effort.	Landlord Incenti or at risk of horr placed and remo
Volunteer Incentives	No
Transportation (community-wide transport for testing or vaccination)	No

itive payments of up to 3 times the rental fee to expedite placement of homeless melessness persons impacted by COVID-19. It was necessary to have them noved from a congregate setting to reduce the spread of COVID-19.

No No

Yes

Financial Information

Category	This Quarter	Total Previous Submissions	Total Current + Previous
Expenditures for Homelessness Prevention			
		330,148.38	220 140 20
Rental Housing Relocation and Stabilization Services - Financial Assistance	11,560.55	0.00	330,148.38 11,560.55
Relocation and Stabilization Services - Services	11,000.00	83,725.22	83,725.22
Hazard Pay (unique activity)		0.00	0.00
Landlord Incentives (unique activity)		0.00	0.00
Volunteer Incentives (unique activity)		0.00	0.00
Training (unique activity)		0.00	0.00
Subtotal Homelessness Prevention	11,560.55	413,873.60	425,434.15
Expenditures for Rapid Rehousing			
Rental Housing	25,051.12	231,268.58	256,319.70
Relocation and Stabilization Services - Financial Assistance		0.00	0.00
Relocation and Stabilization Services - Services		300,440.42	300,440.42
Hazard Pay (unique activity)		0.00	0.00
Landlord Incentives (unique activity)		37,162.00	37,162.00
Volunteer Incentives (unique activity)		0.00	0.00
Training (unique activity)		0.00	0.00
Subtotal Rapid Rehousing	25,051.12	568,871.00	593,922.12
Expenditures for Emergency Shelter (Normal)			
Essential Services	106,473.52	85,844.03	192,317.55
Operations		40,794.11	40,794.11
Renovation		0.00	0.00
Major Rehab		0.00	0.00
Conversion		0.00	0.00
Hazard Pay (unique activity)		0.00	0.00
Volunteer Incentives (unique activity)		0.00	0.00
Training (unique activity)		0.00	0.00
Subtotal Emergency Shelter	106,473.52	126,638.14	233,111.66
Expenditures for Temporary Emergency Shelter			
Essential Services		0.00	0.00
Operations		0.00	0.00
Leasing existing real property or temporary structures		0.00	0.00
Acquisition		0.00	0.00
Renovation		0.00	0.00
Hazard Pay (unique activity)		0.00	0.00
Volunteer Incentives (unique activity)		0.00	0.00
Training (unique activity)		0.00	0.00
Other Shelter Costs		0.00	0.00
Subtotal Temporary Emergency Shelter	0.00	0.00	0.00
Expenditures for Street Outreach			
·	4 007 04	60 F44 07	66 7F1 74
Essential Services	6,207.34	60,544.37	66,751.71
Hazard Pay (unique activity)		0.00	0.00
Handwashing Stations, Portable Bathrooms, Laundry Services (unique activity)		0.00	0.00
Volunteer Incentives (unique activity)		0.00	0.00
Training (unique activity)		0.00	0.00
Subtotal Street Outreach	6,207.34	60,544.37	66,751.71
Other ESG-CV Expenditures			
Cell Phones - for persons in Coc/YHDP funded projects (unique activity)		0.00	0.00

Coordinated Entry COVID Enhancements (unique activity)		0.00	0.00	
Training (unique activity)		0.00	0.00	
Vaccine Incentives (unique activity)		0.00	0.00	
HMIS		0.00	0.00	
Administration	15,297.12	130,455.49	145,752.61	
Subtotal Other Expenditures	15,297.12	130,455.49	145,752.61	

Total ESG-CV Expenditures

164,589.65 1,300,382.60 1,464,972.25

CLOSE OUT

IS THIS THE FINAL REPORT? No

Contact Information

Prefix Mrs First Name Rina

Middle Name

Last Name Galit

Suffix

Organization Willdan Financial Services

Department

Title Consultant 14177 Frederick St Street Address 1

Street Address 2

City Moreno Valley State / Territory California ZIP Code 92553

E-mail Address rinag@moval.org Confirm E-mail Address rinag@moval.org (619)944-0373 Phone Number

Extension Fax Number

Additional Comments

- no data -

Attachment 2

Integrated Disbursement & Information System (IDIS) Reports

- PR01 HUD Grants and Program Income
- PR01 HUD Grants and Program Income
- PR03 CDBG Activity Summary Report (GPR) for Program Year 2022
- PR22 Status of HOME HOME-ARP TCAP Activities Entitlement
- PR23 CDBG Summary of Accomplishments
- PR23 CDBG-CV Summary of Accomplishments
- PR26 CDBG Financial Summary Report
- PR26 CDBG Activity Summary by Selected Grant
- PR26 CDBG-CV Financial Summary Report
- PR33 Home Matching Liability Report
- **PR91 ESG Financial Summary**
- PR91 ESG-CV Financial Summary

Section 3 Report

DATE: 9/25/2023 TIME: 9:11:28 PM PAGE: 1/3

U.S. DEPARTMENT OF HOUSING AND URBAN DEVELOPMENT OFFICE OF COMMUNITY PLANNING AND DEVELOPMENT PR01 - HUD Grants and Program Income

IDIS

Progran	n Fund Type	Grantee Name	Grantee State Code Grant	Year Grant Number	Authorized Amount	Suballocated Amount	Amount Committed to Activities	Net Drawn Amount	FY YTD Net Draw Amount	Available to Commit	Available to	pture Amount
CDBG	EN	MORENO VALLEY	CA 1988	B88MC060567		\$0.00	\$399,000.00		\$0.00	\$0.00	\$0.00	•
CDBG	□IN	WOREING VALLET	1989	B89MC060567	\$399,000.00 \$415,000.00	\$0.00	\$415,000.00	\$399,000.00 \$415,000.00	\$0.00	\$0.00 \$0.00	\$0.00	\$0.00 \$0.00
			1990	B90MC060567	\$500,556.00	\$0.00	\$500,556.00	\$500,556.00	\$0.00	\$0.00	\$0.00	\$0.00
			1991	B91MC060567	\$496,000.00	\$0.00	\$496,000.00	\$496,000.00	\$0.00	\$0.00	\$0.00	\$0.00
			1992	B92MC060567	\$603,000.00	\$0.00	\$603,000.00	\$603,000.00	\$0.00	\$0.00	\$0.00	\$0.00
			1993	B93MC060567	\$1,016,000.00	\$0.00	\$1,016,000.00	\$1,016,000.00	\$0.00	\$0.00	\$0.00	\$0.00
			1994	B94MC060567	\$1,106,000.00	\$0.00	\$1,106,000.00	\$1,106,000.00	\$0.00	\$0.00	\$0.00	\$0.00
			1995	B95MC060567	\$1,583,000.00	\$0.00	\$1,583,000.00	\$1,583,000.00	\$0.00	\$0.00	\$0.00	\$0.00
			1996	B96MC060567	\$1,553,000.00	\$0.00	\$1,553,000.00	\$1,553,000.00	\$0.00	\$0.00	\$0.00	\$0.00
			1997	B97MC060567	\$1,529,000.00	\$0.00	\$1,529,000.00	\$1,529,000.00	\$0.00	\$0.00	\$0.00	\$0.00
			1998	B98MC060567	\$1,477,000.00	\$0.00	\$1,477,000.00	\$1,477,000.00	\$0.00	\$0.00	\$0.00	\$0.00
			1999	B99MC060567	\$1,487,000.00	\$0.00	\$1,487,000.00	\$1,487,000.00	\$0.00	\$0.00	\$0.00	\$0.00
			2000	B00MC060567	\$1,487,000.00	\$0.00	\$1,487,000.00	\$1,487,000.00	\$0.00	\$0.00	\$0.00	\$0.00
			2001	B01MC060567	\$1,548,000.00	\$0.00	\$1,548,000.00	\$1,548,000.00	\$0.00	\$0.00	\$0.00	\$0.00
			2002	B02MC060567	\$1,486,000.00	\$0.00	\$1,486,000.00	\$1,486,000.00	\$0.00	\$0.00	\$0.00	\$0.00
			2003	B03MC060567	\$2,114,000.00	\$0.00	\$2,114,000.00	\$2,114,000.00	\$0.00	\$0.00	\$0.00	\$0.00
			2004	B04MC060567	\$2,082,000.00	\$0.00	\$2,082,000.00	\$2,082,000.00	\$0.00	\$0.00	\$0.00	\$0.00
			2005	B05MC060567	\$1,984,308.00	\$0.00	\$1,984,308.00	\$1,984,308.00	\$0.00	\$0.00	\$0.00	\$0.00
			2006	B06MC060567	\$1,802,216.00	\$0.00	\$1,802,216.00	\$1,802,216.00	\$0.00	\$0.00	\$0.00	\$0.00
			2007	B07MC060567	\$1,822,049.00	\$0.00	\$1,822,049.00	\$1,822,049.00	\$0.00	\$0.00	\$0.00	\$0.00
			2008	B08MC060567	\$1,764,616.00	\$0.00	\$1,764,616.00	\$1,764,616.00	\$0.00	\$0.00	\$0.00	\$0.00
			2009	B09MC060567	\$1,793,917.00	\$0.00	\$1,793,917.00	\$1,793,917.00	\$0.00	\$0.00	\$0.00	\$0.00
			2010	B10MC060567	\$1,941,611.00	\$0.00	\$1,941,611.00	\$1,941,611.00	\$0.00	\$0.00	\$0.00	\$0.00
			2011	B11MC060567	\$1,618,700.00	\$0.00	\$1,618,700.00	\$1,618,700.00	\$0.00	\$0.00	\$0.00	\$0.00
			2012	B12MC060567	\$1,858,467.00	\$0.00	\$1,858,467.00	\$1,858,467.00	\$0.00	\$0.00	\$0.00	\$0.00
			2013	B13MC060567	\$1,915,206.00	\$0.00	\$1,915,206.00	\$1,915,206.00	\$0.00	\$0.00	\$0.00	\$0.00
			2014	B14MC060567	\$1,970,284.00	\$0.00	\$1,970,284.00	\$1,970,284.00	\$0.00	\$0.00	\$0.00	\$0.00
			2015	B15MC060567	\$2,020,124.00	\$0.00	\$2,020,124.00	\$2,020,124.00	\$0.00	\$0.00	\$0.00	\$0.00
			2016	B16MC060567	\$1,932,762.00	\$0.00	\$1,932,762.00	\$1,932,762.00	\$0.00	\$0.00	\$0.00	\$0.00
			2017	B17MC060567	\$1,940,916.00	\$0.00	\$1,940,916.00	\$1,940,916.00	\$0.00	\$0.00	\$0.00	\$0.00
			2018	B18MC060567	\$2,100,293.00	\$0.00	\$2,100,293.00	\$2,100,293.00	\$0.00	\$0.00	\$0.00	\$0.00
			2019	B19MC060567	\$2,082,025.00	\$0.00	\$2,082,025.00	\$2,082,025.00	\$0.00	\$0.00	\$0.00	\$0.00
			2020	B20MC060567	\$2,035,315.00	\$0.00	\$1,654,167.98	\$1,654,167.98	\$613,585.49	\$381,147.02	\$381,147.02	\$0.00
			2021	B21MC060567	\$2,045,825.00	\$0.00	\$1,964,370.18	\$1,964,370.18	\$1,248,725.16	\$81,454.82	\$81,454.82	\$0.00
			2022	B22MC060567	\$1,927,022.00	\$0.00	\$1,872,085.42	\$1,772,085.42	\$1,772,085.42	\$54,936.58	\$154,936.58	\$0.00
			MORI	ENO VALLEY (\$55,437,212.00	\$0.00	\$54,919,673.58	\$54,819,673.58	\$3,634,396.07	\$517,538.42	\$617,538.42	\$0.00
		EN Subtotal:			\$55,437,212.00	\$0.00	\$54,919,673.58	\$54,819,673.58	\$3,634,396.07	\$517,538.42	\$617,538.42	\$0.00
	PI	MORENO VALLEY	CA 1997	B97MC060567	\$12,761.64	\$0.00	\$12,761.64	\$12,761.64	\$0.00	\$0.00	\$0.00	\$0.00
			2004	B04MC060567	\$940.00	\$0.00	\$940.00	\$940.00	\$0.00	\$0.00	\$0.00	\$0.00
			2005	B05MC060567	\$19,063.58	\$0.00	\$19,063.58	\$19,063.58	\$0.00	\$0.00	\$0.00	\$0.00
			2006	B06MC060567	\$20,882.30	\$0.00	\$20,882.30	\$20,882.30	\$0.00	\$0.00	\$0.00	\$0.00
			2007	B07MC060567	\$1,370.94	\$0.00	\$1,370.94	\$1,370.94	\$0.00	\$0.00	\$0.00	\$0.00
			2008	B08MC060567	\$2,602.88	\$0.00	\$2,602.88	\$2,602.88	\$0.00	\$0.00	\$0.00	\$0.00
			2009	B09MC060567	\$2,312.62	\$0.00	\$2,312.62	\$2,312.62	\$0.00	\$0.00	\$0.00	\$0.00
			2010	B10MC060567	\$3,697.00	\$0.00	\$3,697.00	\$3,697.00	\$0.00	\$0.00	\$0.00	\$0.00
			2013	B13MC060567	\$6,216.64	\$0.00	\$6,216.64	\$6,216.64	\$0.00	\$0.00	\$0.00	\$0.00
			2014	B14MC060567	\$89,985.72	\$0.00	\$89,985.72	\$89,985.72	\$0.00	\$0.00	\$0.00	\$0.00
			2016	B16MC060567	\$65,650.68	\$0.00	\$65,650.68	\$65,650.68	\$0.00	\$0.00	\$0.00	\$0.00
			MORI	ENO VALLEY (\$225,484.00	\$0.00	\$225,484.00	\$225,484.00	\$0.00	\$0.00	\$0.00	\$0.00
		PI Subtotal:			\$225,484.00	\$0.00	\$225,484.00	\$225,484.00	\$0.00	\$0.00	\$0.00	\$0.00
CDBG-F	R EN	MORENO VALLEY	CA 2009	B09MY060567	\$479,290.86	\$0.00	\$479,290.86	\$479,290.86	\$0.00	\$0.00	\$0.00	\$0.00
			MORI	ENO VALLEY !	\$479,290.86	\$0.00	\$479,290.86	\$479,290.86	\$0.00	\$0.00	\$0.00	\$0.00

DATE: 9/25/2023 TIME: 9:11:28 PM PAGE: 2/3

U.S. DEPARTMENT OF HOUSING AND URBAN DEVELOPMENT OFFICE OF COMMUNITY PLANNING AND DEVELOPMENT PR01 - HUD Grants and Program Income

IDIS

ogram Fund Type	Grantee Name	Grantee State Code Grant Year	Grant Number	Authorized Amount	Suballocated Amount	Amount Committed to Activities	Net Drawn Amount	FY YTD Net Draw Amount	Available to Commit	Available to Draw R	ecapture Amour
SG EN	MORENO VALLEY	CA 2013	E13MC060567	\$135,581.00	\$10,168.58	\$125,412.42	\$125,412.42	\$0.00	\$0.00	\$0.00	\$0.0
		2014	E14MC060567	\$130,759.27	\$11,669.00	\$119,090.27	\$119,090.27	\$0.00	\$0.00	\$0.00	\$0.0
		2015	E15MC060567	\$173,123.80	\$13,171.80	\$159,952.00	\$159,952.00	\$0.00	\$0.00	\$0.00	\$0.0
		2016	E16MC060567	\$167,938.35	\$13,638.90	\$154,299.45	\$154,299.45	\$0.00	\$0.00	\$0.00	\$0.0
		2017	E17MC060567	\$174,002.00	\$13,050.15	\$160,951.85	\$160,951.85	\$0.00	\$0.00	\$0.00	\$0.0
		2018	E18MC060567	\$174,726.00	\$13,104.45	\$112,689.11	\$112,689.11	\$0.00	\$48,932.44	\$48,932.44	\$0.0
		2019	E19MC060567	\$178,214.00	\$13,366.05	\$109,847.95	\$109,847.95	\$0.00	\$55,000.00	\$55,000.00	\$0.0
		2020	E20MC060567	\$182,943.00	\$13,720.00	\$85,000.00	\$85,000.00	\$0.00	\$84,223.00	\$84,223.00	\$0.0
		2021	E21MC060567	\$173,604.00	\$13,020.00	\$123,000.00	\$123,000.00	\$50,020.86	\$37,584.00	\$37,584.00	\$0.0
		2022	E22MC060567	\$171,973.00	\$12,897.00	\$50,000.00	\$15,495.58	\$15,495.58	\$109,076.00	\$143,580.42	\$0.0
		MORENO VA	ALLEY (\$1,662,864.42	\$127,805.93	\$1,200,243.05	\$1,165,738.63	\$65,516.44	\$334,815.44	\$369,319.86	\$0.0
	EN Subtotal:			\$1,662,864.42	\$127,805.93	\$1,200,243.05	\$1,165,738.63	\$65,516.44	\$334,815.44	\$369,319.86	\$0.0
AD	MORENO VALLEY	CA 2013	E13MC060567	\$10,168.58	\$0.00	\$10,168.58	\$10,168.58	\$0.00	\$0.00	\$0.00	\$0.0
		2014	E14MC060567	\$11,669.00	\$0.00	\$11,669.00	\$11,669.00	\$0.00	\$0.00	\$0.00	\$0.0
		2015	E15MC060567	\$13,171.80	\$0.00	\$13,171.80	\$13,171.80	\$0.00	\$0.00	\$0.00	\$0.0
		2016	E16MC060567	\$13,638.90	\$0.00	\$13,638.90	\$13,638.90	\$0.00	\$0.00	\$0.00	\$0.0
		2017	E17MC060567	\$13,050.15	\$0.00	\$13,050.15	\$13,050.15	\$0.00	\$0.00	\$0.00	\$0.0
		2018	E18MC060567	\$13,104.45	\$0.00	\$13,104.45	\$13,104.45	\$0.00	\$0.00	\$0.00	\$0.0
		2019	E19MC060567	\$13,366.05	\$0.00	\$13,366.05	\$13,366.05	\$0.00	\$0.00	\$0.00	\$0.0
		2020	E20MC060567	\$13,720.00	\$0.00	\$13,720.00	\$13,720.00	\$0.00	\$0.00	\$0.00	\$0.0
		2021	E21MC060567	\$13,020.00	\$0.00	\$13,020.00	\$13,020.00	\$0.00	\$0.00	\$0.00	\$0.0
		2022	E22MC060567	\$12,897.00	\$0.00	\$12,897.00	\$12,897.00	\$12,897.00	\$0.00	\$0.00	\$0.0
		MORENO VA	ALLEY :	\$127,805.93	\$0.00	\$127,805.93	\$127,805.93	\$12,897.00	\$0.00	\$0.00	\$0.0
	AD Subtotal:			\$127,805.93	\$0.00	\$127,805.93	\$127,805.93	\$12,897.00	\$0.00	\$0.00	\$0.0
OME EN	MORENO VALLEY	CA 1995	M95MC060551	\$500,000.00	\$125,000.00	\$375,000.00	\$375,000.00	\$0.00	\$0.00	\$0.00	\$0.0
		1996	M96MC060551	\$375,000.00	\$93,750.00	\$281,250.00	\$281,250.00	\$0.00	\$0.00	\$0.00	\$0.0
		1997	M97MC060551	\$365,000.00	\$91,250.00	\$273,750.00	\$273,750.00	\$0.00	\$0.00	\$0.00	\$0.0
		1998	M98MC060551	\$383,000.00	\$95,750.00	\$287,250.00	\$287,250.00	\$0.00	\$0.00	\$0.00	\$0.0
		1999	M99MC060551	\$413,000.00	\$103,250.00	\$309,750.00	\$309,750.00	\$0.00	\$0.00	\$0.00	\$0.0
		2000	M00MC060551	\$412,000.00	\$103,000.00	\$309,000.00	\$309,000.00	\$0.00	\$0.00	\$0.00	\$0.0
		2001	M01MC060551	\$459,000.00	\$114,750.00	\$344,250.00	\$344,250.00	\$0.00	\$0.00	\$0.00	\$0.0
		2002	M02MC060551	\$457,000.00	\$114,250.00	\$342,750.00	\$342,750.00	\$0.00	\$0.00	\$0.00	\$0.0
		2003	M03MC060551	\$698,335.00	\$174,583.75	\$523,751.25	\$523,751.25	\$0.00	\$0.00	\$0.00	\$0.0
		2004	M04MC060551	\$694,928.00	\$173,732.00	\$521,196.00	\$521,196.00	\$0.00	\$0.00	\$0.00	\$0.0
		2005	M05MC060551	\$673,958.00	\$164,590.50	\$509,367.50	\$509,367.50	\$0.00	\$0.00	\$0.00	\$0.0
		2006	M06MC060551	\$631,222.00	\$155,860.00	\$475,362.00	\$475,362.00	\$0.00	\$0.00	\$0.00	\$0.0
		2007	M07MC060551	\$627,682.00	\$154,975.00	\$472,707.00	\$472,707.00	\$0.00	\$0.00	\$0.00	\$0.0
		2008	M08MC060551	\$602,756.00	\$149,903.00	\$452,853.00	\$452,853.00	\$0.00	\$0.00	\$0.00	\$0.0
		2009	M09MC060551	\$666,444.00	\$166,611.00	\$499,833.00	\$499,833.00	\$0.00	\$0.00	\$0.00	\$0.0
		2010	M10MC060551	\$666,589.00	\$166,647.25	\$499,941.75	\$499,941.75	\$0.00	\$0.00	\$0.00	\$0.0
		2011	M11MC060551	\$588,285.00	\$147,071.25	\$441,213.75	\$441,213.75	\$0.00	\$0.00	\$0.00	\$0.0
		2012	M12MC060551	\$468,974.00	\$117,243.50	\$351,730.50	\$351,730.50	\$0.00	\$0.00	\$0.00	\$0.0
		2013	M13MC060551	\$216,643.00	\$123,314.75	\$93,328.25	\$93,328.25	\$0.00	\$0.00	\$0.00	\$0.0
		2014	M14MC060551	\$525,622.00	\$134,442.25	\$391,179.75	\$391,179.75	\$0.00	\$0.00	\$0.00	\$0.0
		2015	M15MC060551	\$516,846.00	\$129,211.50	\$387,634.50	\$387,634.50	\$0.00	\$0.00	\$0.00	\$0.0
		2016	M16MC060551	\$530,093.00	\$132,523.25	\$390,724.47	\$390,724.47	\$0.00	\$6,845.28	\$6,845.28	\$0.0
		2017	M17MC060551	\$533,301.00	\$133,325.25	\$399,975.75	\$399,975.75	\$0.00	\$0.00	\$0.00	\$0.0
		2018	M18MC060551	\$744,392.00	\$186,098.00	\$71,587.64	\$71,587.64	\$0.00	\$486,706.36	\$486,706.36	\$0.0
		2019	M19MC060551	\$474,166.00	\$168,041.50	\$0.00	\$0.00	\$0.00	\$306,124.50	\$306,124.50	\$0.0
		2020	M20MC060551	\$692,227.00	\$173,082.55	\$0.00	\$0.00	\$0.00	\$519,144.45	\$519,144.45	\$0.0
		2021	M21MC060551	\$669,754.00	\$167,217.10	\$224,067.98	\$224,067.98	\$173,669.48	\$278,468.92	\$278,468.92	\$0.0
			M21MP060551	\$121,370.05	\$121,370.05	\$0.00	\$0.00	\$0.00	\$0.00	\$0.00	\$0.0
				Ψ121,070.00	Ψ121,010.00	Ψ0.00	Ψ0.00	φσ.σσ	φ0.00	Ψ0.00	****

DATE: 9/25/2023 TIME: 9:11:28 PM PAGE: 3/3

U.S. DEPARTMENT OF HOUSING AND URBAN DEVELOPMENT OFFICE OF COMMUNITY PLANNING AND DEVELOPMENT PR01 - HUD Grants and Program Income

IDIS

Progran	Fund Type	Grantee Name	Grantee	State Code Grant Year	Grant Number	Authorized Amount	Suballocated Amount	Amount Committed to Activities	Net Drawn Amount	FY YTD Net Draw Amount	Available to Commit	Available to Draw Reca	pture Amount
HOME	EN	MORENO VALLEY	CA	MORENO VALL	EY (\$15,453,516.05	\$4,067,325.70	\$9,426,307.29	\$9,229,454.09	\$173,669.48	\$1,959,883.06	\$2,156,736.26	\$0.00
		EN Subtotal:				\$15,453,516.05	\$4,067,325.70	\$9,426,307.29	\$9,229,454.09	\$173,669.48	\$1,959,883.06	\$2,156,736.26	\$0.00
	RL	MORENO VALLEY	CA	2002	M02MC060551	\$0.00	\$0.00	\$0.00	\$0.00	\$0.00	\$0.00	\$0.00	\$0.00
				MORENO VALL	EY (\$0.00	\$0.00	\$0.00	\$0.00	\$0.00	\$0.00	\$0.00	\$0.00
		RL Subtotal:				\$0.00	\$0.00	\$0.00	\$0.00	\$0.00	\$0.00	\$0.00	\$0.00
	PI	MORENO VALLEY	CA	2002	M02MC060551	\$671.00	\$0.00	\$671.00	\$671.00	\$0.00	\$0.00	\$0.00	\$0.00
				2005	M05MC060551	\$15,554.19	\$0.00	\$15,554.19	\$15,554.19	\$0.00	\$0.00	\$0.00	\$0.00
				2007	M07MC060551	\$28,502.65	\$0.00	\$28,502.65	\$28,502.65	\$0.00	\$0.00	\$0.00	\$0.00
				2009	M09MC060551	\$7,624.40	\$0.00	\$7,624.40	\$7,624.40	\$0.00	\$0.00	\$0.00	\$0.00
				2011	M11MC060551	\$10,346.00	\$0.00	\$10,346.00	\$10,346.00	\$0.00	\$0.00	\$0.00	\$0.00
				2013	M13MC060551	\$8,024.40	\$0.00	\$8,024.40	\$8,024.40	\$0.00	\$0.00	\$0.00	\$0.00
				2014	M14MC060551	\$288,966.82	\$0.00	\$288,966.82	\$288,966.82	\$0.00	\$0.00	\$0.00	\$0.00
				2015	M15MC060551	\$511,065.15	\$30,326.67	\$480,738.48	\$480,738.48	\$0.00	\$0.00	\$0.00	\$0.00
				2016	M16MC060551	\$17,050.20	\$0.00	\$17,050.20	\$17,050.20	\$0.00	\$0.00	\$0.00	\$0.00
				2017	M17MC060551	\$82,954.09	\$8,295.41	\$74,658.68	\$74,658.68	\$0.00	\$0.00	\$0.00	\$0.00
				2018	M18MC060551	\$71,492.90	\$0.00	\$71,492.90	\$71,492.90	\$0.00	\$0.00	\$0.00	\$0.00
				2019	M19MC060551	\$75,528.48	\$0.00	\$75,528.48	\$75,528.48	\$0.00	\$0.00	\$0.00	\$0.00
				2021	M21MC060551	\$218,146.80	\$0.00	\$218,146.80	\$77,068.89	\$77,068.89	\$0.00	\$141,077.91	\$0.00
				MORENO VALL	EY (\$1,335,927.08	\$38,622.08	\$1,297,305.00	\$1,156,227.09	\$77,068.89	\$0.00	\$141,077.91	\$0.00
		PI Subtotal:				\$1,335,927.08	\$38,622.08	\$1,297,305.00	\$1,156,227.09	\$77,068.89	\$0.00	\$141,077.91	\$0.00
	PA	MORENO VALLEY	CA	2015	M15MC060551	\$30,326.67	\$0.00	\$30,326.67	\$30,326.67	\$0.00	\$0.00	\$0.00	\$0.00
				2017	M17MC060551	\$8,295.41	\$0.00	\$8,295.41	\$8,295.41	\$0.00	\$0.00	\$0.00	\$0.00
				MORENO VALL	EY (\$38,622.08	\$0.00	\$38,622.08	\$38,622.08	\$0.00	\$0.00	\$0.00	\$0.00
		PA Subtotal:				\$38,622.08	\$0.00	\$38,622.08	\$38,622.08	\$0.00	\$0.00	\$0.00	\$0.00
	IU	MORENO VALLEY	CA	2019	M19MC060551	\$263,000.00	\$0.00	\$263,000.00	\$263,000.00	\$0.00	\$0.00	\$0.00	\$0.00
				MORENO VALL	EY (\$263,000.00	\$0.00	\$263,000.00	\$263,000.00	\$0.00	\$0.00	\$0.00	\$0.00
		IU Subtotal:				\$263,000.00	\$0.00	\$263,000.00	\$263,000.00	\$0.00	\$0.00	\$0.00	\$0.00
HPRP	EN	MORENO VALLEY	CA	2009	S09MY060567	\$732,872.00	\$0.00	\$732,872.00	\$732,872.00	\$0.00	\$0.00	\$0.00	\$0.00
				MORENO VALL	EY (\$732,872.00	\$0.00	\$732,872.00	\$732,872.00	\$0.00	\$0.00	\$0.00	\$0.00
		EN Subtotal:				\$732,872.00	\$0.00	\$732,872.00	\$732,872.00	\$0.00	\$0.00	\$0.00	\$0.00
GRANT	EE					\$75,756,594.42	\$4,233,753.71	\$68,710,603.79	\$68,238,168.26	\$3,963,547.88	\$2,812,236.92	\$3,284,672.45	\$0.00

DATE: 9/25/2023 TIME: 9:12:42 PM PAGE: 1/1

U.S. DEPARTMENT OF HOUSING AND URBAN DEVELOPMENT OFFICE OF COMMUNITY PLANNING AND DEVELOPMENT PR01 - HUD Grants and Program Income

IDIS

Program	Fund Type	Grantee Name	Grantee State	Code Grant Year	Grant Number	Authorized Amount	Suballocated Amount	Amount Committed to Activities	Net Drawn Amount	FY YTD Net Draw Amount	Available to Commit	Available to Draw Reca	oture Amount
CDBG	EN	MORENO VALLEY	CA	2020	B20MW060567	\$2,293,351.00	\$0.00	\$2,293,351.00	\$2,004,371.45	\$187,634.88	\$0.00	\$288,979.55	\$0.00
				MORENO VA	LLEY (\$2,293,351.00	\$0.00	\$2,293,351.00	\$2,004,371.45	\$187,634.88	\$0.00	\$288,979.55	\$0.00
		EN Subtotal:				\$2,293,351.00	\$0.00	\$2,293,351.00	\$2,004,371.45	\$187,634.88	\$0.00	\$288,979.55	\$0.00
HESG	EN	MORENO VALLEY	CA	2020	E20MW060567	\$1,841,203.96	\$237,398.00	\$1,603,805.96	\$1,131,144.49	\$231,665.61	\$0.00	\$472,661.47	\$0.00
				MORENO VA	LLEY (\$1,841,203.96	\$237,398.00	\$1,603,805.96	\$1,131,144.49	\$231,665.61	\$0.00	\$472,661.47	\$0.00
		EN Subtotal:				\$1,841,203.96	\$237,398.00	\$1,603,805.96	\$1,131,144.49	\$231,665.61	\$0.00	\$472,661.47	\$0.00
	AD	MORENO VALLEY	CA	2020	E20MW060567	\$237,398.00	\$0.00	\$237,398.00	\$157,278.24	\$80,937.08	\$0.00	\$80,119.76	\$0.00
				MORENO VA	LLEY !	\$237,398.00	\$0.00	\$237,398.00	\$157,278.24	\$80,937.08	\$0.00	\$80,119.76	\$0.00
		AD Subtotal:				\$237,398.00	\$0.00	\$237,398.00	\$157,278.24	\$80,937.08	\$0.00	\$80,119.76	\$0.00
GRANTE	E					\$4,371,952.96	\$237,398.00	\$4,134,554.96	\$3,292,794.18	\$500,237.57	\$0.00	\$841,760.78	\$0.00



Date: 25-Sep-2023

Time: 20:36 Page: 1

PGM Year: 2019

Project: 0029 - CV - CDBG Program Administration

IDIS Activity: 1047 - CDBG-CV Program Administration

Status: Objective: Open Outcome: Location:

> National Objective: Matrix Code: General Program Administration (21A)

Activity to prevent, prepare for, and respond to Coronavirus: Yes

Initial Funding Date: 12/08/2020

Description:

Overall program administration, management, monitoring and evaluation to prevent, prepare for, and respond to the coronavirus (COVID-19).

Financing

	Fund Type	Grant Year	Grant	Funded Amount	Drawn In Program Year	Drawn Thru Program Year
CDBG	EN	2020	B20MW060567	\$385,708.53	\$29,000.43	\$149,011.19
Total	Total			\$385,708.53	\$29,000.43	\$149,011.19

Proposed Accomplishments

Actual Accomplishments

Number interest	(Owner	Ren	ter	Total		Person	
Number assisted:	Total	Hispanic	Total	Hispanic	Total	Hispanic	Total	Hispanic
White:					0	0		
Black/African American:					0	0		
Asian:					0	0		
American Indian/Alaskan Native:					0	0		
Native Hawaiian/Other Pacific Islander:					0	0		
American Indian/Alaskan Native & White:					0	0		
Asian White:					0	0		
Black/African American & White:					0	0		
American Indian/Alaskan Native & Black/African American:					0	0		
Other multi-racial:					0	0		
Asian/Pacific Islander:					0	0		
Hispanic:					0	0		
Total:	0	0	0	0	0	0	0	0
Female-headed Households:					0			

Page: 1 of 30 PR03 - MORENO VALLEY



Date: 25-Sep-2023 Time: 20:36

Page: 2

Income Category:	Owner	Renter	Total	Person
Extremely Low			0	
Low Mod			0	
Moderate			0	
Non Low Moderate			0	
Total	0	0	0	0
Percent Low/Mod				

Annual Accomplishments

No data returned for this view. This might be because the applied filter excludes all data.

PR03 - MORENO VALLEY Page: 2 of 30



Date: 25-Sep-2023

Time: 20:36 Page: 3

PGM Year: 2020

Project: 0016 - HABITAT FOR HUMANITY, A BRUSH WITH KINDNESS 2020

IDIS Activity: 1054 - Habitat for Humanity - A Brush with Kindness CDBG Program 2020

Status: Completed 6/30/2023 12:00:00 AM

25350 Santiago Dr Spc 153 #153 Moreno Valley, CA

92551-4681

Objective: Create suitable living environments

Outcome: Availability/accessibility

Matrix Code: Rehab; Single-Unit Residential (14A)

National Objective: LMH

Activity to prevent, prepare for, and respond to Coronavirus: No

Initial Funding Date: 12/15/2020

Description:

A Brush with Kindness is an exterior home preservation services that offers exterior painting, landscaping, and minor exterior repairs for homeowners in need.

Financing

Location:

	Fund Type	Grant Year	Grant	Funded Amount	Drawn In Program Year	Drawn Thru Program Year
CDBG	EN	2020	B20MC060567	\$8,601.86	\$2,608.74	\$8,601.86
Total	Total			\$8,601.86	\$2,608.74	\$8,601.86

Proposed Accomplishments

Housing Units: 5

Actual Accomplishments

Number assisted	(Owner	Rent	er	Total Person			erson
White: Black/African American: Asian: American Indian/Alaskan Native: Native Hawaiian/Other Pacific Islander: American Indian/Alaskan Native & White: Asian White: Black/African American & White: American Indian/Alaskan Native & Black/African American: Other multi-racial: Asian/Pacific Islander: Hispanic: Total:	Total	Hispanic	Total	Hispanic	Total	Hispanic	Total	Hispanic
White:	1	0	0	0	1	0	0	0
Black/African American:	0	0	0	0	0	0	0	0
Asian:	0	0	0	0	0	0	0	0
American Indian/Alaskan Native:	0	0	0	0	0	0	0	0
Native Hawaiian/Other Pacific Islander:	0	0	0	0	0	0	0	0
American Indian/Alaskan Native & White:	0	0	0	0	0	0	0	0
Asian White:	0	0	0	0	0	0	0	0
Black/African American & White:	0	0	0	0	0	0	0	0
American Indian/Alaskan Native & Black/African American:	0	0	0	0	0	0	0	0
Other multi-racial:	1	1	0	0	1	1	0	0
Asian/Pacific Islander:	0	0	0	0	0	0	0	0
Hispanic:	0	0	0	0	0	0	0	0
Total:	2	1	0	0	2	1	0	0

PR03 - MORENO VALLEY Page: 3 of 30



Date: 25-Sep-2023

Time: 20:36 Page: 4

Female-headed Households: 1 0 1

Income Category: Renter Total Person Owner Extremely Low 0 0 1 Low Mod 0 0 0 Moderate 0 0 Non Low Moderate 0 0 0 0 Total 0 2 0 Percent Low/Mod 100.0% 100.0%

Annual Accomplishments

Years Accomplishment Narrative # Benefitting

2020 2021

2021

2022

PR03 - MORENO VALLEY Page: 4 of 30



Date: 25-Sep-2023

Time: 20:36 Page: 5

PGM Year: 2020

Project: 0017 - THE SALVATION ARMY, HOMELESS TO WORK PROGRAM 2020

IDIS Activity: 1069 - The Salvation Army - Neighborhood Cleanup 2020

Status: Completed 6/30/2023 12:00:00 AM

Location: 14068 Graham St Moreno Valley, CA 92553-8830

Objective: Create suitable living environments

Outcome: Availability/accessibility

Matrix Code: Interim Assistance (06) National Objective: LMA

Activity to prevent, prepare for, and respond to Coronavirus: No

Initial Funding Date: 03/10/2021

Description:

This program is to provide clean-up services throughout the City of Moreno Valley.

The sites will be identified by Waste and Management.

Salvation Army will provide transportation and supervision to the employees hired to do the cleanup.

Salvation Army hopes to provide at least 90 days of cleanup throughout the year.

This will help to beautify the city.

Financing

	Fund Type	Grant Year	Grant	Funded Amount	Drawn In Program Year	Drawn Thru Program Year
CDBG	EN	2020	B20MC060567	\$30,000.00	\$4,216.21	\$30,000.00
Total	Total			\$30,000.00	\$4,216.21	\$30,000.00

Proposed Accomplishments

People (General): 35,575

Total Population in Service Area: 51,955 Census Tract Percent Low / Mod: 67.62

Annual Accomplishments

Years	Accomplishment Narrative	# Benefitting
2020	test	
2021		
2022		

Page: 5 of 30 PR03 - MORENO VALLEY



Date: 25-Sep-2023

Time: 20:36 Page: 6

PGM Year: 2021

Project: 0016 - GRID ALTERNATIVES, LOW INCOME SOLAR ENERGY ASSISTANCE PROGRAM 2021

IDIS Activity: 1077 - Grid Alternatives - Solar Energy Assistance Program (2021)

Status: Completed 6/30/2023 12:00:00 AM

24275 Bostwick Dr Moreno Valley, CA 92553-3531

Objective: Provide decent affordable housing
Outcome: Affordability

Matrix Code: Energy Efficiency Improvements (14F)

National Objective: LMH

Activity to prevent, prepare for, and respond to Coronavirus: No

Initial Funding Date: 11/02/2021

Description:

Provide affordable, clean, renewable energy option to low-income homeowners by installing solar electric systems.

Financing

Location:

	Fund Type	Grant Year	Grant	Funded Amount	Drawn In Program Year	Drawn Thru Program Year
CDBG	EN	2021	B21MC060567	\$96,215.63	\$96,215.63	\$96,215.63
Total	Total			\$96,215.63	\$96,215.63	\$96,215.63

Proposed Accomplishments

Housing Units: 10

Actual Accomplishments

Number assisted	C)wner	Rent	er	,	Total Per		erson
White: Black/African American: Asian: American Indian/Alaskan Native: Native Hawaiian/Other Pacific Islander: American Indian/Alaskan Native & White: Asian White: Black/African American & White: American Indian/Alaskan Native & Black/African American: Other multi-racial: Asian/Pacific Islander: Hispanic: Total:	Total	Hispanic	Total	Hispanic	Total	Hispanic	Total	Hispanic
White:	7	6	0	0	7	6	0	0
Black/African American:	1	0	0	0	1	0	0	0
Asian:	1	0	0	0	1	0	0	0
American Indian/Alaskan Native:	0	0	0	0	0	0	0	0
Native Hawaiian/Other Pacific Islander:	0	0	0	0	0	0	0	0
American Indian/Alaskan Native & White:	0	0	0	0	0	0	0	0
Asian White:	0	0	0	0	0	0	0	0
Black/African American & White:	0	0	0	0	0	0	0	0
American Indian/Alaskan Native & Black/African American:	0	0	0	0	0	0	0	0
Other multi-racial:	0	0	0	0	0	0	0	0
Asian/Pacific Islander:	0	0	0	0	0	0	0	0
Hispanic:	0	0	0	0	0	0	0	0
Total:	9	6	0	0	9	6	0	0

PR03 - MORENO VALLEY Page: 6 of 30



3

0

0

Date: 25-Sep-2023

Time: 20:36 Page: 7

Income Category: Renter Total Person Owner Extremely Low 0 4 0 Low Mod 0 5 0 Moderate 0 0 0 0

0

 Total
 9
 0
 9

 Percent Low/Mod
 100.0%
 100.0%

0

0

Annual Accomplishments

Non Low Moderate

Female-headed Households:

Years Accomplishment Narrative # Benefitting

0

3

2022

PR03 - MORENO VALLEY Page: 7 of 30



Objective:

Date: 25-Sep-2023

Time: 20:36 Page: 8

PGM Year: 2019

Project: 0027 - CV - Expand Public Wifi Network 2019

IDIS Activity: 1087 - CDBG-CV Expand Public WiFi Network Two Parks

Location: 14177 Frederick St Moreno Valley, CA 92553-9014 Outcome: Availability/accessibility

Matrix Code: Other Public Improvements Not Listed National Objective: LMA

in 03A-03S (03Z)

Create suitable living environments

Activity to prevent, prepare for, and respond to Coronavirus: Yes

Initial Funding Date: 11/10/2021

Open

Description:

Financing

Status:

	Fund Type	Grant Year	Grant	Funded Amount	Drawn In Program Year	Drawn Thru Program Year
CDBG	EN	2020	B20MW060567	\$350,000.00	\$158,634.45	\$297,717.79
Total	Total			\$350,000.00	\$158,634.45	\$297,717.79

Proposed Accomplishments

People (General): 3,075

Total Population in Service Area: 3,075 Census Tract Percent Low / Mod: 70.57

Annual Accomplishments

Years	Accomplishment Narrative	# Benefitting
2021	During the third quarter ending September 30, 2022 the project served a total of 5,907 unique persons/residents in the City of Moreno Valley.	

PR03 - MORENO VALLEY
Page: 8 of 30



Objective:

Date: 25-Sep-2023

Time: 20:36 Page: 9

PGM Year: 2021

Project: 0017 - PAVEMENT REHABILITATION FOR VARIOUS LOCAL STREETS 2021

IDIS Activity: 1092 - Pavement Rehab for Various Local Streets - Construction (2021)

Status: Completed 6/30/2023 12:00:00 AM

Outcome:

Availability/accessibility Location: 14177 Frederick St Moreno Valley, CA 92553-9014

> Matrix Code: Street Improvements (03K) National Objective: LMA

Create suitable living environments

Activity to prevent, prepare for, and respond to Coronavirus: No

Initial Funding Date: 12/08/2021

Description:

This activity will provide pavement rehabilitation for a total of approximately 54 local streets within the Citys HUD-CDBG LowMod Census Tract areas.

Financing

	Fund Type	Grant Year	Grant	Funded Amount	Drawn In Program Year	Drawn Thru Program Year
CDBG	EN	2020	B20MC060567	\$563,068.67	\$556,760.54	\$563,068.67
CDBG	□IN	2021	B21MC060567	\$1,152,116.33	\$1,152,116.33	\$1,152,116.33
Total	Total			\$1,715,185.00	\$1,708,876.87	\$1,715,185.00

Proposed Accomplishments

People (General): 10,450

Total Population in Service Area: 16,365 Census Tract Percent Low / Mod: 63.86

Annual Accomplishments

Years	Accomplishment Narrative	# Benefitting
2021	The design is in process and to be completed in May 2022. Construction is to start in September 2022.	
2022	The City of Moreno Valleys 21/22 Pavement Rehabilitation Construction activity was completed by the contractor on December 6, 2022. The Notice of Completion was recorded on December 13, 2022	

Page: 9 of 30 PR03 - MORENO VALLEY



Date: 25-Sep-2023

Time: 20:36 Page: 10

PGM Year: 2021

Project: 0017 - PAVEMENT REHABILITATION FOR VARIOUS LOCAL STREETS 2021

IDIS Activity: 1093 - Pavement Rehab for Various Local Streets - Design (2021)

Status: Completed 6/30/2023 12:00:00 AM

14177 Frederick St Moreno Valley, CA 92553-9014

Objective: Create suitable living environments Availability/accessibility

Matrix Code: Street Improvements (03K) National Objective: LMA

Activity to prevent, prepare for, and respond to Coronavirus: No

Initial Funding Date: 12/13/2021

Description:

Location:

This project will provide pavement rehabilitation design for a total of 18 local streets within the Citys HUD 2021 CDBG LowMod Census Tract areas.

The project will be designed in accordance with the Citys standard plans and States specifications that are already established for pavement rehabilitation.

The long term benefit of this project is to improve the street pavement and extend the service life of the pavement while enhancing the safety and aesthetic appearance within the selected CDBG LowMod areas.

Outcome:

Financing

	Fund Type	Grant Year	Grant	Funded Amount	Drawn In Program Year	Drawn Thru Program Year
CDBG	EN	2021	B21MC060567	\$13,771.36	\$393.20	\$13,771.36
Total	Total			\$13,771.36	\$393.20	\$13,771.36

Proposed Accomplishments

People (General): 5,590

Total Population in Service Area: 8,275 Census Tract Percent Low / Mod: 67.55

Annual Accomplishments

Years	Accomplishment Narrative	# Benefitting
2021	The design has been completed as of 3/10/22.	
2022	The City of Moreno Valleys 21/22 Pavement Rehabilitation Design activity was completed in August 2022. The project was advertised for contruction bids on August 11, 2022, bid opening was September 2, 2022. The City Council awarded the construction contract on October 4, 2022.	

Page: 10 of 30 PR03 - MORENO VALLEY



Date: 25-Sep-2023

Time: 20:36 Page: 11

PGM Year: 2022

Project: 0010 - ASSISTANCE LEAGUE OF RIVERSIDE, OPERATION SCHOOL BELL (2022)

IDIS Activity: 1096 - Assistance League of Riverside 2022

Status: Completed 6/30/2023 12:00:00 AM

Location: 3707 Sunnyside Dr Riverside, CA 92506-2418

Objective: Create suitable living environments

Outcome: Availability/accessibility

Matrix Code: Health Services (05M) National Objective: LMC

Activity to prevent, prepare for, and respond to Coronavirus: No

Initial Funding Date: 12/16/2022

Description:

Operation School Bell is a program provided to elementary, middle, and high school students with a goal of assisting them in removing barriers to learning.

The program provides new school clothes and dental kits to homeless and economically disadvantaged children

Financing

	Fund Type	Grant Year	Grant	Funded Amount	Drawn In Program Year	Drawn Thru Program Year
CDBG	EN	2022	B22MC060567	\$30,000.00	\$30,000.00	\$30,000.00
Total	Total			\$30,000.00	\$30,000.00	\$30,000.00

Proposed Accomplishments

People (General): 330

Actual Accomplishments

Number assisted	C	Owner	Renter		Total		Person	
Number assisted:	Total	Hispanic	Total	Hispanic	Total	Hispanic	Total	Hispanic
White:	0	0	0	0	0	0	314	292
Black/African American:	0	0	0	0	0	0	53	6
Asian:	0	0	0	0	0	0	3	0
American Indian/Alaskan Native:	0	0	0	0	0	0	0	0
Native Hawaiian/Other Pacific Islander:	0	0	0	0	0	0	6	0
American Indian/Alaskan Native & White:	0	0	0	0	0	0	0	0
Asian White:	0	0	0	0	0	0	0	0
Black/African American & White:	0	0	0	0	0	0	3	2
American Indian/Alaskan Native & Black/African American:	0	0	0	0	0	0	0	0
Other multi-racial:	0	0	0	0	0	0	64	47
Asian/Pacific Islander:	0	0	0	0	0	0	0	0
Hispanic:	0	0	0	0	0	0	0	0

PR03 - MORENO VALLEY Page: 11 of 30



Date: 25-Sep-2023

Time: 20:36 Page: 12

Total:				0	0	0	0	0	0	443	347	
Female-headed Househol	ds:			0		0		0				
Income Category:	Owner	Renter	Total	Person								

moomo Gatogory.	Owner	Renter	Total	Person
Extremely Low	0	0	0	298
Low Mod	0	0	0	145
Moderate	0	0	0	0
Non Low Moderate	0	0	0	0
Total	0	0	0	443
Percent Low/Mod				100.0%

Annual Accomplishments

Years Accomplishment Narrative # Benefitting

The Assistance League of Riverside surpassed the targeted goal. There seemed to be a lot of extra need this grant year.

PR03 - MORENO VALLEY Page: 12 of 30



Date: 25-Sep-2023

Time: 20:36 Page: 13

PGM Year: 2022

Project: 0013 - FAIR HOUSING COUNCIL OF RIVERSIDE COUNTY DISCRIMINATION AND LANDLORD-TENANT SERVICES (2022)

IDIS Activity: 1097 - Fair Housing Council of Riverside County 2022

Status: Completed 6/30/2023 12:00:00 AM

PO Box 1068 Riverside, CA 92502-1068

Outcome: Affordability

Objective:

Matrix Code: Tenant/Landlord Counseling (05K) Nation

Provide decent affordable housing

National Objective: LMC

Activity to prevent, prepare for, and respond to Coronavirus: No

Initial Funding Date: 12/16/2022

Description:

Location:

The Fair Housing Council of Riverside County, Inc.

(FHCRC) proposes to offer a full menu of fair housing services which affirmatively address and promote fair housing rights and obligations as defined and articulated under the Federal Fair Housing Act and the California State Law Enactments under the Rumford and Unruh Civil Rights Acts.

Financing

	Fund Type	Grant Year	Grant	Funded Amount	Drawn In Program Year	Drawn Thru Program Year
CDBG	EN	2022	B22MC060567	\$68,081.51	\$68,081.51	\$68,081.51
Total	Total			\$68,081.51	\$68,081.51	\$68,081.51

Proposed Accomplishments

People (General): 4,050

Actual Accomplishments

Number assisted	Owner		Renter		Total		Person	
Number assisted:	Total	Hispanic	Total	Hispanic	Total	Hispanic	Total	Hispanic
White:	0	0	0	0	0	0	2,108	1,334
Black/African American:	0	0	0	0	0	0	1,560	0
Asian:	0	0	0	0	0	0	41	0
American Indian/Alaskan Native:	0	0	0	0	0	0	4	0
Native Hawaiian/Other Pacific Islander:	0	0	0	0	0	0	12	0
American Indian/Alaskan Native & White:	0	0	0	0	0	0	0	0
Asian White:	0	0	0	0	0	0	0	0
Black/African American & White:	0	0	0	0	0	0	0	0
American Indian/Alaskan Native & Black/African American:	0	0	0	0	0	0	0	0
Other multi-racial:	0	0	0	0	0	0	14	0
Asian/Pacific Islander:	0	0	0	0	0	0	0	0
Hispanic:	0	0	0	0	0	0	0	0

PR03 - MORENO VALLEY Page: 13 of 30



Date: 25-Sep-2023

Time: 20:36 Page: 14

Total:	0	0	0	0	0	0	3,739	1,334
Female-headed Households:	0		0		0			

Income Category:

meome dategory.	Owner	Renter	Total	Person	
Extremely Low	0	0	0	1,557	
Low Mod	0	0	0	1,322	
Moderate	0	0	0	613	
Non Low Moderate	0	0	0	247	
Total	0	0	0	3,739	
Percent Low/Mod				93.4%	

assist all persons in obtaining equal housing opportunities.

Annual Accomplishments

Years Accomplishment Narrative # Benefitting

The Fair Housing Council of Riverside County, Inc, landlord tenant and anti-discrimination services are ongoing. Individuals and/or households received vital information regarding their housing rights, received mediation services and/or referrals for additional assistance. The education provided to tenants assists them in being knowledgeable of their rights and aware of the options that are available to them to resolve their housing disputes. The services provided to renters and housing providers will not only prevent individuals from becoming homeless but will also

PR03 - MORENO VALLEY Page: 14 of 30



Date: 25-Sep-2023

Time: 20:36 Page: 15

PGM Year: 2022

Project: 0004 - CDBG PROGRAM ADMINISTRATION (2022)

IDIS Activity: 1098 - CDBG Administration (2022)

Status: Completed 6/30/2023 12:00:00 AM

Location: ,

Objective: Outcome:

Matrix Code: General Program Administration (21A)

National Objective:

Activity to prevent, prepare for, and respond to Coronavirus: No

Initial Funding Date: 12/30/2022

Description:

Comprehensive planning and administration of the CDBG program.

Financing

	Fund Type	Grant Year	Grant	Funded Amount	Drawn In Program Year	Drawn Thru Program Year
CDBG	EN	2022	B22MC060567	\$385,404.00	\$385,404.00	\$385,404.00
Total	Total			\$385,404.00	\$385,404.00	\$385,404.00

Proposed Accomplishments

Actual Accomplishments

Number istade	Owner		Renter		Total		Person	
Number assisted:	Total	Hispanic	Total	Hispanic	Total	Hispanic	Total	Hispanic
White:					0	0		
Black/African American:					0	0		
Asian:					0	0		
American Indian/Alaskan Native:					0	0		
Native Hawaiian/Other Pacific Islander:					0	0		
American Indian/Alaskan Native & White:					0	0		
Asian White:					0	0		
Black/African American & White:					0	0		
American Indian/Alaskan Native & Black/African American:					0	0		
Other multi-racial:					0	0		
Asian/Pacific Islander:					0	0		
Hispanic:					0	0		
Total:	0	0	0	0	0	0	0	0
Female-headed Households:					0			

PR03 - MORENO VALLEY Page: 15 of 30



Date: 25-Sep-2023 Time: 20:36

Page: 16

Income Category:	Owner	Renter	Total	Person
Extremely Low			0	
Low Mod			0	
Moderate			0	
Non Low Moderate			0	
Total	0	0	0	0
Percent Low/Mod				

Annual Accomplishments

No data returned for this view. This might be because the applied filter excludes all data.

PR03 - MORENO VALLEY Page: 16 of 30



Date: 25-Sep-2023

Time: 20:36 Page: 17

PGM Year: 2022

Project: 0005 - FAMILY SERVICE ASSOCIATION, SENIOR NUTRITION PROGRAM (2022)

IDIS Activity: 1099 - FAMILY SERVICE ASSOCIATION SENIOR NUTRITION PROGRAM 2022

Status: Completed 6/30/2023 12:00:00 AM

21250 Box Springs Rd Moreno Valley, CA 92557-8705

Objective: Create suitable living environments Outcome: Availability/accessibility

Matrix Code: Senior Services (05A) National Objective: LMC

Activity to prevent, prepare for, and respond to Coronavirus: No

Initial Funding Date: 12/30/2022

Description:

Location:

Family Service Association (FSA) Senior Nutrition Program provides seniors with one nutritionally balanced meal Monday- Friday.

Financing

	Fund Type	Grant Year	Grant	Funded Amount	Drawn In Program Year	Drawn Thru Program Year
CDBG	EN	2022	B22MC060567	\$20,000.00	\$20,000.00	\$20,000.00
Total	Total			\$20,000.00	\$20,000.00	\$20,000.00

Proposed Accomplishments

People (General): 430

Actual Accomplishments

Number assisted	Owner		Renter		Total		Person	
Number assisted:	Total	Hispanic	Total	Hispanic	Total	Hispanic	Total	Hispanic
White:	0	0	0	0	0	0	355	282
Black/African American:	0	0	0	0	0	0	92	2
Asian:	0	0	0	0	0	0	21	0
American Indian/Alaskan Native:	0	0	0	0	0	0	6	3
Native Hawaiian/Other Pacific Islander:	0	0	0	0	0	0	0	0
American Indian/Alaskan Native & White:	0	0	0	0	0	0	0	0
Asian White:	0	0	0	0	0	0	3	0
Black/African American & White:	0	0	0	0	0	0	0	0
American Indian/Alaskan Native & Black/African American:	0	0	0	0	0	0	1	0
Other multi-racial:	0	0	0	0	0	0	68	0
Asian/Pacific Islander:	0	0	0	0	0	0	0	0
Hispanic:	0	0	0	0	0	0	0	0
Total:	0	0	0	0	0	0	546	287

Page: 17 of 30 PR03 - MORENO VALLEY



Date: 25-Sep-2023

Time: 20:36 Page: 18

Female-headed Housel	holds:			0	0	0
Income Category:	Owner	Renter	Total	Person		
Extremely Low	0	0	0	0		
Low Mod	0	0	0	0		
Moderate	0	0	0	544		
Non Low Moderate	0	0	0	2		
Total	0	0	0	546		
Percent Low/Mod				99.6%		

Annual Accomplishments

2022

Years Accomplishment Narrative # Benefitting

FSA has served 546 new, unduplicated seniors at the Moreno Valley Senior Center, located at 25075 Fir Ave, in Moreno Valley, CA. FSA delivered meals to qualifying seniors who are homebound. Hot lunches were served in the dining room at the senior center, and frozen meals, plus milk, bread and fruit were delivered to qualifying participants who are Moreno Valley residents, 62 years of age and above.

PR03 - MORENO VALLEY Page: 18 of 30



Date: 25-Sep-2023

Time: 20:36 Page: 19

PGM Year: 2022

Project: 0006 - OPERATION SAFEHOUSE, INC. EMERGENCY SHELTER FOR YOUTH (2022)

IDIS Activity: 1100 - Operation Safehouse Emergency Shelter for Youth (2022)

Status: Completed 6/30/2023 12:00:00 AM

Location: 9685 Hayes St Riverside, CA 92503-3660

Objective: Create suitable living environments

Outcome: Availability/accessibility

Matrix Code: Operating Costs of Homeless/AIDS

Patients Programs (03T)

National Objective: LMC

Activity to prevent, prepare for, and respond to Coronavirus: No

Initial Funding Date: 12/30/2022

Description:

CDBG funds will be used to provide direct services to a minimum of 20 City of Moreno Valley youth who enter our emergency shelter. About 95% of these Moreno Valley youth will exit into a safe and stableenvironment.

Financing

	Fund Type	Grant Year	Grant	Funded Amount	Drawn In Program Year	Drawn Thru Program Year
CDBG	EN	2022	B22MC060567	\$15,000.00	\$15,000.00	\$15,000.00
Total	Total			\$15,000.00	\$15,000.00	\$15,000.00

Proposed Accomplishments

People (General): 20

Actual Accomplishments

Niveshau assistad	Owner		Renter		Total		Person	
Number assisted:	Total	Hispanic	Total	Hispanic	Total	Hispanic	Total	Hispanic
White:	0	0	0	0	0	0	10	10
Black/African American:	0	0	0	0	0	0	6	0
Asian:	0	0	0	0	0	0	1	0
American Indian/Alaskan Native:	0	0	0	0	0	0	0	0
Native Hawaiian/Other Pacific Islander:	0	0	0	0	0	0	0	0
American Indian/Alaskan Native & White:	0	0	0	0	0	0	0	0
Asian White:	0	0	0	0	0	0	0	0
Black/African American & White:	0	0	0	0	0	0	2	2
American Indian/Alaskan Native & Black/African American:	0	0	0	0	0	0	0	0
Other multi-racial:	0	0	0	0	0	0	2	0
Asian/Pacific Islander:	0	0	0	0	0	0	0	0
Hispanic:	0	0	0	0	0	0	0	0

PR03 - MORENO VALLEY Page: 19 of 30



Date: 25-Sep-2023

Time: 20:36 Page: 20

Total:	0	0	0	0	0	0	21	12
Female-headed Households:	0		0		0			

Income Category:				
	Owner	Renter	Total	Person
Extremely Low	0	0	0	0
Low Mod	0	0	0	0
Moderate	0	0	0	21
Non Low Moderate	0	0	0	0
Total	0	0	0	21
Percent Low/Mod				100.0%

Annual Accomplishments

Years Accomplishment Narrative # Benefitting

Operation SafeHouse has provided 21 youth from the City of Moreno Valley with 181 days of shelter, food, basic needs and 118.5 hours of individual counseling, 13.5 hours of family counseling and educational assistance and life skills.

PR03 - MORENO VALLEY Page: 20 of 30



Date: 25-Sep-2023

Time: 20:36 Page: 21

PGM Year: 2022

Project: 0007 - MORENO VALLEY SHERIFF'S STATION, COMMUNITY BETTERMENT AND PROBLEM ORIENTED POLICING (2022)

IDIS Activity: 1101 - MVSS Community Betterment and Problem Oriented Policing (2022)

Status: Completed 6/30/2023 12:00:00 AM

22850 Calle San Juan De Los Lagos Moreno Valley, CA

92553-9045

Objective: Create suitable living environments

Outcome: Availability/accessibility

Matrix Code: Crime Awareness (05I) National Objective: LMA

Activity to prevent, prepare for, and respond to Coronavirus: No

Initial Funding Date: 12/31/2022

Description:

The CDBG grant funds will be used to provide added enforcement support through overtime hours worked in the CDBG target areas.

Financing

Location:

	Fund Type	Grant Year	Grant	Funded Amount	Drawn In Program Year	Drawn Thru Program Year
CDBG	EN	2022	B22MC060567	\$40,878.00	\$40,878.00	\$40,878.00
Total	Total			\$40,878.00	\$40,878.00	\$40,878.00

Proposed Accomplishments

People (General): 67,430

Total Population in Service Area: 42,250 Census Tract Percent Low / Mod: 68.02

Annual Accomplishments

Years	Accomplishment Narrative	# Benefitting
2022	The Moreno Valley Sheriffs Station conducted Problem Oriented Policing (POP) and Community Services Unit (CSU) activities. The POP team conduct proactive policing in areas impacted. by crime. This type of enforcement helps to improve the community by making it safer for the residents that live there. The CSU team were able to provide hands on training to the Explorers and Volunteers. The program emphasizes ethics, personal integrity, and respect. Through the program, Explorers develop self-confidence, the ability to make positive decisions and the qualities needed for leadership.	

PR03 - MORENO VALLEY Page: 21 of 30



Date: 25-Sep-2023 Time: 20:36

Page: 22

PGM Year: 2022

Project: 0011 - RIVERSIDE AREA RAPE CRISIS CENTER, SAFE COMMUNITIES PROJECT (2022)

IDIS Activity: 1102 - Riverside Area Rape Crisis Center, Safe Communities Project (2022)

Status: Completed 6/30/2023 12:00:00 AM

> 1845 Chicago Ave Ste A Riverside, CA 92507-2366 Outcome:

Create suitable living environments

Availability/accessibility

Matrix Code: Crime Awareness (05I) National Objective: LMA

Activity to prevent, prepare for, and respond to Coronavirus: No

Initial Funding Date: 12/31/2022

Description:

Location:

Riverside Area Rape Crises Center (RARCC) Safe Communities Project is a community outreach program to promote health and wellness within families and eliminate the prevalence of gender-based violence in low-to-moderate income communities.

Objective:

Program objectives have additionally been expanded to include gender-based violence prevention, family resiliency, and the ending of generational cycles of trauma.

Financing

	Fund Type	Grant Year	Grant	Funded Amount	Drawn In Program Year	Drawn Thru Program Year
CDBG	EN	2022	B22MC060567	\$15,000.00	\$15,000.00	\$15,000.00
Total	Total			\$15,000.00	\$15,000.00	\$15,000.00

Proposed Accomplishments

People (General): 23,725

Total Population in Service Area: 17.270 Census Tract Percent Low / Mod: 69.89

Annual Accomplishments

Years Accomplishment Narrative # Benefitting 2022

Riverside Area Rape Crises Center (RARCC) focused on completing 2022-23 grant period and setting a strong foundation for the upcoming fiscal year and the new program goals. This month Outreach and Education Manager reached out to partnerships currently serving the target populations for our prevention and education services. Collaborations with organizations like Head Start and DPSS will aid in building consistency and reputability in the educational resource for parents seeking assistance and support that is low/no cost, efficient, and accommodating. In addition to outreach efforts, the CE department worked towards developing crime prevention education and marketing materials to distribute to the community. With these materials Moreno Valley residents gain quick access to additional support services. The materials include postcards that can assist with quick registration for free online and virtual education services, a newsletter that will give insight into fundamental topics for crime prevention, and brochures that direct recipients to additional agency information. Furthermore, RARRCC is completing the education portal and setting dates for the upcoming year to provide Child Abuse prevention courses for parents and caregivers. These planning steps will allow the opportunity to jump into the next fiscal year by focusing on engaging the Moreno Valley residents in our services and building consistency with partnership that have populations who would especially benefit from our gender-based violence prevention services.

Page: 22 of 30 PR03 - MORENO VALLEY



Date: 25-Sep-2023

Time: 20:36 Page: 23

PGM Year: 2022

Project: 0009 - FRIENDS OF MORENO VALLEY SENIOR CENTER, MO-VAN SENIOR TRANSPORTATION PROGRAM (2022)

IDIS Activity: 1103 - Friends of Moreno Valley Senior Center - MoVan 2022

Status: Completed 6/30/2023 12:00:00 AM

Location: 25075 Fir Ave Moreno Valley, CA 92553-4118

Objective: Create suitable living environments
Outcome: Availability/accessibility

14 () 0 | 0 | 0 | (0 | 1)

Matrix Code: Senior Services (05A) National Objective: LMC

Activity to prevent, prepare for, and respond to Coronavirus: No

Initial Funding Date: 01/02/2023

Description:

MoVan is a transportation van for twelve passengers plus 2 wheelchairs, provided Monday through Friday, 8:15 a.m-4:45 p.m.

The MoVan is a safe, convenient form of transit service specially designed to meet mobility needs of Moreno Valley seniors 60 years or older and disabled adult residents

Financing

	Fund Type	Grant Year	Grant	Funded Amount	Drawn In Program Year	Drawn Thru Program Year
CDBG	EN	2022	B22MC060567	\$70,000.00	\$70,000.00	\$70,000.00
Total	Total			\$70,000.00	\$70,000.00	\$70,000.00

Proposed Accomplishments

People (General): 146

Actual Accomplishments

Number againted	C	Owner	Renter		Total		Person	
Number assisted:	Total	Hispanic	Total	Hispanic	Total	Hispanic	Total	Hispanic
White:	0	0	0	0	0	0	89	63
Black/African American:	0	0	0	0	0	0	57	0
Asian:	0	0	0	0	0	0	9	9
American Indian/Alaskan Native:	0	0	0	0	0	0	0	0
Native Hawaiian/Other Pacific Islander:	0	0	0	0	0	0	0	0
American Indian/Alaskan Native & White:	0	0	0	0	0	0	0	0
Asian White:	0	0	0	0	0	0	0	0
Black/African American & White:	0	0	0	0	0	0	0	0
American Indian/Alaskan Native & Black/African American:	0	0	0	0	0	0	0	0
Other multi-racial:	0	0	0	0	0	0	0	0
Asian/Pacific Islander:	0	0	0	0	0	0	0	0
Hispanic:	0	0	0	0	0	0	0	0

PR03 - MORENO VALLEY Page: 23 of 30



Date: 25-Sep-2023

Time: 20:36 Page: 24

Total:	0	0	0	0	0	0	155	72	
Female-headed Households:	0		0		0				
Income Category:									

income Category:	0	Dantan	Tatal	Davasa
	Owner	Renter	Total	Person
Extremely Low	0	0	0	0
Low Mod	0	0	0	0
Moderate	0	0	0	155
Non Low Moderate	0	0	0	0
Total	0	0	0	155
Percent Low/Mod				100.0%

Annual Accomplishments

Program.

Years Accomplishment Narrative # Benefitting

The Friends of Moreno Valley Senior Center provided transportation for Senior day trips, all Senior Center events along with City of Moreno Valley events which increased trips and number of passengers, resulting in an increase to driver overtime wages. The goal has been exceed for New/Unduplicated persons served during fiscal year ending June 2023. The number of passengers have met capacity when being transported to and from the Senior Center. The Friends of Moreno Valley Senior Center presence on Social Media, partnership with the Chamber of Commerce and distribution of MoVan Brochures city wide have assisted in the popularity of the MoVan Senior Transportation

PR03 - MORENO VALLEY Page: 24 of 30



Date: 25-Sep-2023

Time: 20:36 Page: 25

PGM Year: 2022

Project: 0012 - VOICES FOR CHILDREN, COURT APPOINTED SPECIAL ADVOCATES (CASA) PROGRAM (2022)

IDIS Activity: 1104 - Voices for Children Court Appointed Special Advocates (CASA) Program 2022

Status: Completed 6/30/2023 12:00:00 AM

PO Box 7219 Riverside, CA 92513-7219

Objective: Create suitable living environments

Outcome: Availability/accessibility

Matrix Code: Abused and Neglected Children (05N) National Objective: LMC

Activity to prevent, prepare for, and respond to Coronavirus: No

Initial Funding Date: 01/02/2023

Description:

Location:

Voices for Children's Court Appointed Special Advocate (CASA) program will address the needs of abused and neglected City of Moreno Valley youth in foster care by providing them with the comprehensive, individualized advocacy of a CASA volunteer in court and throughout the community.

Financing

	Fund Type	Grant Year	Grant	Funded Amount	Drawn In Program Year	Drawn Thru Program Year
CDBG	EN	2022	B22MC060567	\$30,000.00	\$30,000.00	\$30,000.00
Total	Total			\$30,000.00	\$30,000.00	\$30,000.00

Proposed Accomplishments

People (General): 15

Actual Accomplishments

Niverbou appleted.	C	Owner	Renter		Total		Person	
Number assisted:	Total	Hispanic	Total	Hispanic	Total	Hispanic	Total	Hispanic
White:	0	0	0	0	0	0	7	7
Black/African American:	0	0	0	0	0	0	8	0
Asian:	0	0	0	0	0	0	0	0
American Indian/Alaskan Native:	0	0	0	0	0	0	0	0
Native Hawaiian/Other Pacific Islander:	0	0	0	0	0	0	0	0
American Indian/Alaskan Native & White:	0	0	0	0	0	0	0	0
Asian White:	0	0	0	0	0	0	0	0
Black/African American & White:	0	0	0	0	0	0	0	0
American Indian/Alaskan Native & Black/African American:	0	0	0	0	0	0	0	0
Other multi-racial:	0	0	0	0	0	0	0	0
Asian/Pacific Islander:	0	0	0	0	0	0	0	0
Hispanic:	0	0	0	0	0	0	0	0

Page: 25 of 30 PR03 - MORENO VALLEY



Date: 25-Sep-2023

Time: 20:36 Page: 26

Total:	0	0	0	0	0	0	15	7
Female-headed Households:	0		0		0			

Income Category:				
0 7	Owner	Renter	Total	Person
Extremely Low	0	0	0	0
Low Mod	0	0	0	0
Moderate	0	0	0	15
Non Low Moderate	0	0	0	0
Total	0	0	0	15
Percent Low/Mod				100.0%

Annual Accomplishments

Years Accomplishment Narrative # Benefitting

Voices for Children (VFC) has matched 15 children in foster care with Court Appointed Special Advocate (CASA) volunteers. Throughout the year, these children will continue to receive CASA support and advocacy in court, healthcare facilities, school, and throughout the community. CASAs link children with critical resources that help them to establish safety and stability, heal from past trauma, and create brighter futures.

PR03 - MORENO VALLEY Page: 26 of 30



Date: 25-Sep-2023

Time: 20:36 Page: 27

PGM Year: 2022

Project: 0014 - GRID ALTERNATIVES, LOW INCOME SOLAR ENERGY ASSISTANCE PROGRAM (2022)

IDIS Activity: 1105 - Grid Alternatives - Solar Energy Assistance Program (2022)

Status: Open

oen Objective: Provide decent affordable housing

Location: 2100 Atlanta Ave Riverside, CA 92507-2482

Outcome: Affordability

Matrix Code: Energy Efficiency Improvements (14F)

National Objective: LMH

Activity to prevent, prepare for, and respond to Coronavirus: No

Initial Funding Date: 01/02/2023

Description:

GRID Alternatives Inland Empire will install solar electric systems in Moreno Valley for 10 low-income homeowners earning no more than 80% of AMI.

Financing

	Fund Type	Grant Year	Grant	Funded Amount	Drawn In Program Year	Drawn Thru Program Year
CDBG	EN	2022	B22MC060567	\$100,000.00	\$0.00	\$0.00
Total	Total			\$100,000.00	\$0.00	\$0.00

Proposed Accomplishments

Housing Units: 10

Actual Accomplishments

Number assisted	Owner		Renter		Total		Person	
Number assisted:	Total	Hispanic	Total	Hispanic	Total	Hispanic	Total	Hispanic
White:	0	0	0	0	0	0		0
Black/African American:	0	0	0	0	0	0	0	0
Asian:	0	0	0	0	0	0	0	0
American Indian/Alaskan Native:	0	0	0	0	0	0	0	0
Native Hawaiian/Other Pacific Islander:	0	0	0	0	0	0	0	0
American Indian/Alaskan Native & White:	0	0	0	0	0	0	0	0
Asian White:	0	0	0	0	0	0	0	0
Black/African American & White:	0	0	0	0	0	0	0	0
American Indian/Alaskan Native & Black/African American:	0	0	0	0	0	0	0	0
Other multi-racial:	0	0	0	0	0	0	0	0
Asian/Pacific Islander:	0	0	0	0	0	0	0	0
Hispanic:	0	0	0	0	0	0	0	0
Total:	0	0	0	0	0	0	0	0

PR03 - MORENO VALLEY Page: 27 of 30



Date: 25-Sep-2023

Time: 20:36 Page: 28

Female-headed Housel	nolds:			0	0	0
Income Category:	Owner	Renter	Total	Person		
Extremely Low	0	0	0	0		
Low Mod	0	0	0	0		
Moderate	0	0	0	0		
Non Low Moderate	0	0	0	0		
Total	0	0	0	0		
Percent Low/Mod						

Annual Accomplishments

No data returned for this view. This might be because the applied filter excludes all data.

PR03 - MORENO VALLEY Page: 28 of 30



Objective:

Date: 25-Sep-2023

Time: 20:36 Page: 29

PGM Year: 2022

Project: 0015 - PAVEMENT REHABILITATION FOR VARIOUS LOCAL STREETS (2022)

IDIS Activity: 1109 - Pavement Rehab for Various Local Streets - (2022)

Status: Completed 6/30/2023 12:00:00 AM

Outcome: Availability/accessibility 14177 Frederick St Moreno Valley, CA 92553-9014

> Matrix Code: Street Improvements (03K) National Objective: LMA

Create suitable living environments

Activity to prevent, prepare for, and respond to Coronavirus: No

Initial Funding Date: 01/09/2023

Description:

This project will provide pavement rehabilitation within the City's HUD-CDBG target areas

Financing

Location:

	Fund Type	Grant Year	Grant	Funded Amount	Drawn In Program Year	Drawn Thru Program Year
CDBG	EN	2020	B20MC060567	\$50,000.00	\$50,000.00	\$50,000.00
		2022	B22MC060567	\$1,097,721.91	\$1,097,721.91	\$1,097,721.91
Total	Total			\$1,147,721.91	\$1,147,721.91	\$1,147,721.91

Proposed Accomplishments

People (General): 18,980

Total Population in Service Area: 18,980 Census Tract Percent Low / Mod: 67.94

Annual Accomplishments

Years	Accomplishment Narrative	# Benefitting

2022 The City of Moreno Valley's Contractor completed the pavement rehabilitation on February 10, 2023. The Notice of Completion was filed on February 23, 2023.

Page: 29 of 30 PR03 - MORENO VALLEY



Date: 25-Sep-2023

Time: 20:36 Page: 30

Total Funded Amount:\$4,521,567.80Total Drawn Thru Program Year:\$4,132,588.25Total Drawn In Program Year:\$3,822,030.95

PR03 - MORENO VALLEY Page: 30 of 30



U.S. Department of Housing and Urban Development Office of Community Planning and Development Integrated Disbursement and Information System

Status of HOME Activities - Entitlement MORENO VALLEY, CA

IDIS - PR22

Note:

WAED - Written Agreement Execution Date IFD - Initial Funding Date

DATE:

TIME:

PAGE:

09-25-23

20:14

Tenure Type	Activity Type	IDIS Activity	Activity Address	Activity Status	Status Date	Total Units	Home To Units As		Commitment Date	Commitment Date Type	Committed Amount	Drawn Amount PCT
Homeowner Reha	b REHABILITATION	1088	2180 Iowa Ave , Riverside CA, 92507	Completed	08/30/23	9	9	N/A	10/29/21	WAED	\$145,000.00	\$145,000.00 100.00%
Homeowner Reha	b REHABILITATION	1090	2180 Iowa Ave , Riverside CA, 92507	Completed	08/30/23	5	5	N/A	10/28/21	WAED	\$79,067.98	\$79,067.98 100.00%
Homeowner Reha	b REHABILITATION	1111	2180 Iowa Ave , Riverside CA, 92507	Open	08/07/23	5	5	N/A	11/30/22	WAED	\$415,000.00	\$77,068.89 18.57%
AD/CO/CC	AD/CO/CC	1032	, ,	Completed	08/29/23	0	0	0	10/05/20	IFD	\$69,222.70	\$69,222.70 100.00%
AD/CO/CC	AD/CO/CC	1074	, ,	Completed	09/06/23	0	0	0	10/28/21	IFD	\$66,754.00	\$66,754.00 100.00%
AD/CO/CC	AD/CO/CC	1110	, ,	Open	09/05/23	0	0	0	01/09/23	IFD	\$74,592.00	\$26,829.12 35.97%



U.S. Department of Housing and Urban Development Office of Community Planning and Development Integrated Disbursement and Information System CDBG Summary of Accomplishments

and Information System

DATE:

TIME:

PAGE:

09-25-23

21:17

Program Year: 2022

MORENO VALLEY

Count of CDBG Activities with Disbursements by Activity Group & Matrix Code

Activity Group	Activity Category	Open Count	Open Activities Disbursed	Completed Count	Completed Activities Disbursed	Program Year Count	Total Activities Disbursed
Housing	Rehab; Single-Unit Residential (14A)	0	\$0.00	1	\$2,608.74	1	\$2,608.74
	Energy Efficiency Improvements (14F)	1	\$0.00	1	\$96,215.63	2	\$96,215.63
	Total Housing	1	\$0.00	2	\$98,824.37	3	\$98,824.37
Public Facilities and Improvement	ents Street Improvements (03K)	0	\$0.00	3	\$2,856,991.98	3	\$2,856,991.98
	Total Public Facilities and Improvements	0	\$0.00	3	\$2,856,991.98	3	\$2,856,991.98
Public Services	Operating Costs of Homeless/AIDS Patients Programs (03T)	0	\$0.00	1	\$15,000.00	1	\$15,000.00
	Senior Services (05A)	0	\$0.00	2	\$90,000.00	2	\$90,000.00
	Crime Awareness (051)	0	\$0.00	2	\$55,878.00	2	\$55,878.00
	Tenant/Landlord Counseling (05K)	0	\$0.00	1	\$68,081.51	1	\$68,081.51
	Health Services (05M)	0	\$0.00	1	\$30,000.00	1	\$30,000.00
	Abused and Neglected Children (05N)	0	\$0.00	1	\$30,000.00	1	\$30,000.00
	Total Public Services	0	\$0.00	8	\$288,959.51	8	\$288,959.51
General Administration and	General Program Administration (21A)	0	\$0.00	1	\$385,404.00	1	\$385,404.00
Planning	Total General Administration and Planning	0	\$0.00	1	\$385,404.00	1	\$385,404.00
Other	Interim Assistance (06)	0	\$0.00	1	\$4,216.21	1	\$4,216.21
	Total Other	0	\$0.00	1	\$4,216.21	1	\$4,216.21
Grand Total		1	\$0.00	15	\$3,634,396.07	16	\$3,634,396.07



U.S. Department of Housing and Urban Development Office of Community Planning and Development Integrated Disbursement and Information System CDBG Summary of Accomplishments

DATE: 09-25-23 TIME: 21:17 PAGE: 2

Program Year: 2022

MORENO VALLEY

CDBG Sum of Actual Accomplishments by Activity Group and Accomplishment Type

Activity Group	Matrix Code	Accomplishment Type	Open Count Com	nloted Count	Program Year Totals
			Open Count Com	pieteu count	101815
Housing	Rehab; Single-Unit Residential (14A)	Housing Units	0	3	3
	Energy Efficiency Improvements (14F)	Housing Units	0	9	9
	Total Housing		0	12	12
Public Facilities and	Street Improvements (03K)	Persons	0	43,620	43,620
Improvements	Total Public Facilities and Improvements		0	43,620	43,620
Public Services	Operating Costs of Homeless/AIDS Patients Programs (03T)	Persons	0	21	21
	Senior Services (05A)	Persons	0	701	701
	Crime Awareness (051)	Persons	0	59,520	59,520
	Tenant/Landlord Counseling (05K)	Persons	0	3,739	3,739
	Health Services (05M)	Persons	0	443	443
	Abused and Neglected Children (05N)	Persons	0	15	15
	Total Public Services		0	64,439	64,439
Other	Interim Assistance (06)	Persons	0	51,955	51,955
	Total Other		0	51,955	51,955
Grand Total			0	160,026	160,026



U.S. Department of Housing and Urban Development Office of Community Planning and Development Integrated Disbursement and Information System

CDBG Summary of Accomplishments
Program Year: 2022

DATE: 09-25-23 TIME: 21:17 PAGE: 3

MORENO VALLEY

CDBG Beneficiaries by Racial / Ethnic Category

Housing-Non Housing	Race	Total Persons	Total Hispanic Persons	Total Households	Total Hispanic Households
Housing	White	0	0	8	6
	Black/African American	0	0	1	0
	Asian	0	0	1	0
	Other multi-racial	0	0	1	1
	Total Housing	0	0	11	7
Non Housing	White	2,883	1,988	0	0
	Black/African American	1,776	8	0	0
	Asian	75	9	0	0
	American Indian/Alaskan Native	10	3	0	0
	Native Hawaiian/Other Pacific Islander	18	0	0	0
	Asian & White	3	0	0	0
	Black/African American & White	5	4	0	0
	Amer. Indian/Alaskan Native & Black/African Amer.	1	0	0	0
	Other multi-racial	148	47	0	0
	Total Non Housing	4,919	2,059	0	0
Grand Total	White	2,883	1,988	8	6
	Black/African American	1,776	8	1	0
	Asian	75	9	1	0
	American Indian/Alaskan Native	10	3	0	0
	Native Hawaiian/Other Pacific Islander	18	0	0	0
	Asian & White	3	0	0	0
	Black/African American & White	5	4	0	0
	Amer. Indian/Alaskan Native & Black/African Amer.	1	0	0	0
	Other multi-racial	148	47	1	1
	Total Grand Total	4,919	2,059	11	7



U.S. Department of Housing and Urban Development Office of Community Planning and Development Integrated Disbursement and Information System CDBG Summary of Accomplishments Program Year: 2022

DATE: 09-25-23 TIME: PAGE:

21:17

MORENO VALLEY

CDBG Beneficiaries by	Income Category	(Click here to view activities)

	Income Levels	Owner Occupied	Renter Occupied	Persons
Housing	Extremely Low (<=30%)	5	0	0
	Low (>30% and <=50%)	5	0	0
	Mod (>50% and <=80%)	1	0	0
	Total Low-Mod	11	0	0
	Non Low-Mod (>80%)	0	0	0
	Total Beneficiaries	11	0	0
Non Housing	Extremely Low (<=30%)	0	0	1,855
	Low (>30% and <=50%)	0	0	1,467
	Mod (>50% and <=80%)	0	0	1,348
	Total Low-Mod	0	0	4,670
	Non Low-Mod (>80%)	0	0	249
	Total Beneficiaries	0	0	4,919



DATE: 09-25-23 TIME: PAGE:

21:18

MORENO VALLEY

Count of CDBG-CV Activities with Disbursements by Activity Group & Matrix Code

Activity Group	Activity Category	Open Count	Open Activities Disbursed	Completed Count	Completed Activities Disbursed	Program Year Count	Total Activities Disbursed
Public Facilities and Improvements Other Public Improvements Not Listed in 03A-03S (03Z)		1	\$158,634.45	0	\$0.00	1	\$158,634.45
	Total Public Facilities and Improvements	1	\$158,634.45	0	\$0.00	1	\$158,634.45
General Administration and	General Program Administration (21A)	1	\$29,000.43	0	\$0.00	1	\$29,000.43
Planning	Total General Administration and Planning	1	\$29,000.43	0	\$0.00	1	\$29,000.43
Grand Total		2	\$187,634.88	0	\$0.00	2	\$187,634.88



DATE: 09-25-23 TIME: PAGE:

21:18

MORENO VALLEY

CDBG-CV Sum of Actual Accomplishments by Activity Group and Accomplishment Type

Activity Group	Matrix Code	Accomplishment Type	Open Count Completed Count		Program Year Totals
Public Facilities and Improvements	Other Public Improvements Not List (03Z)	ted in 03A-03S Persons	3,075	0	3,075
	Total Public Facilities and Impr	ovements	3,075	0	3,075
Grand Total			3,075	0	3,075



DATE: 09-25-23 TIME: 21:18 PAGE: 3

MORENO VALLEY

CDBG-CV Beneficiaries by Racial / Ethnic Category

No data returned for this view. This might be because the applied filter excludes all data.



DATE: 09-25-23 TIME: PAGE:

21:18

MORENO VALLEY

CDBG-CV Beneficiaries by Income Category

(Click here to view activities)

No data returned for this view. This might be because the applied filter excludes all data.



44 ADJUSTMENT TO COMPUTE TOTAL SUBJECT TO PA CAP

46 PERCENT FUNDS OBLIGATED FOR PA ACTIVITIES (LINE 41/LINE 45)

45 TOTAL SUBJECT TO PA CAP (SUM, LINES 42-44)

Office of Community Planning and Development

U.S. Department of Housing and Urban Development

Integrated Disbursement and Information System

PR26 - CDBG Financial Summary Report

Program Year 2022 MORENO VALLEY, CA DATE: TIME: PAGE: 09-25-23 20:29

0.00

20.00%

1,927,022.00

PART I: SUMMARY OF CDBG RESOURCES	
01 UNEXPENDED CDBG FUNDS AT END OF PREVIOUS PROGRAM YEAR	2.324.912.49
02 ENTITLEMENT GRANT	1,927,022.00
03 SURPLUS URBAN RENEWAL	0.00
04 SECTION 108 GUARANTEED LOAN FUNDS	0.00
05 CURRENT YEAR PROGRAM INCOME	0.00
05a CURRENT YEAR SECTION 108 PROGRAM INCOME (FOR SI TYPE)	0.00
06 FUNDS RETURNED TO THE LINE-OF-CREDIT	0.00
06a FUNDS RETURNED TO THE LOCAL CDBG ACCOUNT	0.00
07 ADJUSTMENT TO COMPUTE TOTAL AVAILABLE	0.00
08 TOTAL AVAILABLE (SUM, LINES 01-07)	4,251,934.49
PART II: SUMMARY OF CDBG EXPENDITURES	
09 DISBURSEMENTS OTHER THAN SECTION 108 REPAYMENTS AND PLANNING/ADMINISTRATION	3,248,992.07
10 ADJUSTMENT TO COMPUTE TOTAL AMOUNT SUBJECT TO LOW/MOD BENEFIT	0.00
11 AMOUNT SUBJECT TO LOW/MOD BENEFIT (LINE 09 + LINE 10)	3,248,992.07
12 DISBURSED IN IDIS FOR PLANNING/ADMINISTRATION	385,404.00
13 DISBURSED IN IDIS FOR SECTION 108 REPAYMENTS	0.00
14 ADJUSTMENT TO COMPUTE TOTAL EXPENDITURES	0.00
15 TOTAL EXPENDITURES (SUM, LINES 11-14)	3,634,396.07
16 UNEXPENDED BALANCE (LINE 08 - LINE 15)	617,538.42
PART III: LOWMOD BENEFIT THIS REPORTING PERIOD	
17 EXPENDED FOR LOW/MOD HOUSING IN SPECIAL AREAS	0.00
18 EXPENDED FOR LOW/MOD MULTI-UNIT HOUSING	0.00
19 DISBURSED FOR OTHER LOW/MOD ACTIVITIES	3,248,992.07
20 ADJUSTMENT TO COMPUTE TOTAL LOW/MOD CREDIT	0.00
21 TOTAL LOW/MOD CREDIT (SUM, LINES 17-20)	3,248,992.07
22 PERCENT LOW/MOD CREDIT (LINE 21/LINE 11)	100.00%
LOW/MOD BENEFIT FOR MULTI-YEAR CERTIFICATIONS	
23 PROGRAM YEARS(PY) COVERED IN CERTIFICATION	PY: PY: PY:
24 CUMULATIVE NET EXPENDITURES SUBJECT TO LOW/MOD BENEFIT CALCULATION	0.00
25 CUMULATIVE EXPENDITURES BENEFITING LOW/MOD PERSONS	0.00
26 PERCENT BENEFIT TO LOW/MOD PERSONS (LINE 25/LINE 24)	0.00%
PART IV: PUBLIC SERVICE (PS) CAP CALCULATIONS	
27 DISBURSED IN IDIS FOR PUBLIC SERVICES	288,959.51
28 PS UNLIQUIDATED OBLIGATIONS AT END OF CURRENT PROGRAM YEAR	0.00
29 PS UNLIQUIDATED OBLIGATIONS AT END OF PREVIOUS PROGRAM YEAR	0.00
30 ADJUSTMENT TO COMPUTE TOTAL PS OBLIGATIONS	0.00
31 TOTAL PS OBLIGATIONS (LINE 27 + LINE 28 - LINE 29 + LINE 30)	288,959.51
32 ENTITLEMENT GRANT	1,927,022.00
33 PRIOR YEAR PROGRAM INCOME	0.00
34 ADJUSTMENT TO COMPUTE TOTAL SUBJECT TO PS CAP	0.00
35 TOTAL SUBJECT TO PS CAP (SUM, LINES 32-34)	1,927,022.00
36 PERCENT FUNDS OBLIGATED FOR PS ACTIVITIES (LINE 31/LINE 35)	15.00%
PART V: PLANNING AND ADMINISTRATION (PA) CAP	
37 DISBURSED IN IDIS FOR PLANNING/ADMINISTRATION	385,404.00
38 PA UNLIQUIDATED OBLIGATIONS AT END OF CURRENT PROGRAM YEAR	0.00
39 PA UNLIQUIDATED OBLIGATIONS AT END OF PREVIOUS PROGRAM YEAR	0.00
40 ADJUSTMENT TO COMPUTE TOTAL PA OBLIGATIONS	0.00
41 TOTAL PA OBLIGATIONS (LINE 37 + LINE 38 - LINE 39 +LINE 40)	385,404.00
42 ENTITLEMENT GRANT	1,927,022.00
43 CURRENT YEAR PROGRAM INCOME	0.00

Office of Community Planning and Development U.S. Department of Housing and Urban Development Integrated Disbursement and Information System PR26 - CDBG Financial Summary Report

Program Year 2022 MORENO VALLEY, CA

LINE 17 DETAIL: ACTIVITIES TO CONSIDER IN DETERMINING THE AMOUNT TO ENTER ON LINE 17

DATE:

TIME:

PAGE:

09-25-23

20:29

2

No data returned for this view. This might be because the applied filter excludes all data.

LINE 18 DETAIL: ACTIVITIES TO CONSIDER IN DETERMINING THE AMOUNT TO ENTER ON LINE 18

No data returned for this view. This might be because the applied filter excludes all data.

LINE 19 DETAIL: ACTIVITIES INCLUDED IN THE COMPUTATION OF LINE 19

Plan Year	IDIS Project	IDIS Activity	Voucher Number	Activity Name	Matrix Code	National Objective	Drawn Amount
2021	17	1092	6745423	Pavement Rehab for Various Local Streets - Construction (2021)	03K	LMA	\$1,623,859.80
2021	17	1092	6801028	Pavement Rehab for Various Local Streets - Construction (2021)	03K	LMA	\$85,017.07
2021	17	1093	6745510	Pavement Rehab for Various Local Streets - Design (2021)	03K	LMA	\$393.20
2022	15	1109	6801098	Pavement Rehab for Various Local Streets - (2022)	03K	LMA	\$1,147,721.91
					03K	Matrix Code	\$2,856,991.98
2022	6	1100	6729825	Operation Safehouse Emergency Shelter for Youth (2022)	03T	LMC	\$5,760.00
2022	6	1100	6770133	Operation Safehouse Emergency Shelter for Youth (2022)	03T	LMC	\$5,120.00
2022	6	1100	6796421	Operation Safehouse Emergency Shelter for Youth (2022)	03T	LMC	\$2,560.00
2022	6	1100	6802270	Operation Safehouse Emergency Shelter for Youth (2022)	03T	LMC	\$1,560.00
					03T	Matrix Code	\$15,000.00
2022	5	1099	6784840	FAMILY SERVICE ASSOCIATION SENIOR NUTRITION PROGRAM 2022	05A	LMC	\$20,000.00
2022	9	1103	6729825	Friends of Moreno Valley Senior Center - MoVan 2022	05A	LMC	\$70,000.00
					05A	Matrix Code	\$90,000.00
2022	7	1101	6784971	MVSS Community Betterment and Problem Oriented Policing (2022)	051	LMA	\$20,534.88
2022	7	1101	6800828	MVSS Community Betterment and Problem Oriented Policing (2022)	051	LMA	\$20,343.12
2022	11	1102	6729825	Riverside Area Rape Crisis Center, Safe Communities Project (2022)	051	LMA	\$3,198.42
2022	11	1102	6784840	Riverside Area Rape Crisis Center, Safe Communities Project (2022)	051	LMA	\$3,469.68
2022	11	1102	6796421	Riverside Area Rape Crisis Center, Safe Communities Project (2022)	051	LMA	\$2,582.44
2022	11	1102	6802270	Riverside Area Rape Crisis Center, Safe Communities Project (2022)	051	LMA	\$1,632.64
2022	11	1102	6804853	Riverside Area Rape Crisis Center, Safe Communities Project (2022)	051	LMA	\$4,116.82
					051	Matrix Code	\$55,878.00
2022	13	1097	6729825	Fair Housing Council of Riverside County 2022	05K	LMC	\$20,071.49
2022	13	1097	6770123	Fair Housing Council of Riverside County 2022	05K	LMC	\$29,957.15
2022	13	1097	6784840	Fair Housing Council of Riverside County 2022	05K	LMC	\$5,269.16
2022	13	1097	6796421	Fair Housing Council of Riverside County 2022	05K	LMC	\$12,783.71
					05K	Matrix Code	\$68,081.51
2022	10	1096	6729825	Assistance League of Riverside 2022	05M	LMC	\$30,000.00
				·	05M	Matrix Code	\$30,000.00
2022	12	1104	6729825	Voices for Children Court Appointed Special Advocates (CASA) Program 2022	05N	LMC	\$9,624.49
2022	12	1104	6770135	Voices for Children Court Appointed Special Advocates (CASA) Program 2022	05N	LMC	\$14,363.63
2022	12	1104	6784840	Voices for Children Court Appointed Special Advocates (CASA) Program 2022	05N	LMC	\$3,044.62
2022	12	1104	6796421	Voices for Children Court Appointed Special Advocates (CASA) Program 2022	05N	LMC	\$2,967.26
					05N	Matrix Code	\$30,000.00
2020	17	1069	6784555	The Salvation Army - Neighborhood Cleanup 2020	06	LMA	\$4,216.21
				,	06	Matrix Code	\$4,216.21
2020	16	1054	6706109	Habitat for Humanity - A Brush with Kindness CDBG Program 2020	14A	LMH	\$179.88
2020	16	1054	6736475	Habitat for Humanity - A Brush with Kindness CDBG Program 2020	14A	LMH	\$2,428.86
				,	14A	Matrix Code	\$2,608.74
2021	16	1077	6731898	Grid Alternatives - Solar Energy Assistance Program (2021)	14F	LMH	\$16,862.98
2021	16	1077	6802270	Grid Alternatives - Solar Energy Assistance Program (2021)	14F	LMH	\$79,352.65
					14F	Matrix Code	\$96,215.63
Total							\$3,248,992.07
iotai							45,240,772.01

LINE 27 DETAIL: ACTIVITIES INCLUDED IN THE COMPUTATION OF LINE 27



Office of Community Planning and Development U.S. Department of Housing and Urban Development Integrated Disbursement and Information System PR26 - CDBG Financial Summary Report

DATE: TIME: PAGE: 09-25-23 20:29 3

Program Year 2022 MORENO VALLEY , CA

Plan Year	IDIS Project	IDIS Activity	Voucher Number	Activity to prevent, prepare for, and respond	Activity Name	Grant Number	Fund Type	Matrix Code	National Objective	
				Coronavirus						Drawn Amount
2022	6	1100	6729825	No	Operation Safehouse Emergency Shelter for Youth (2022)	B22MC060567	EN	03T	LMC	\$5,760.00
2022	6	1100	6770133	No	Operation Safehouse Emergency Shelter for Youth (2022)	B22MC060567	EN	03T	LMC	\$5,120.00
2022	6	1100	6796421	No	Operation Safehouse Emergency Shelter for Youth (2022)	B22MC060567	EN	03T	LMC	\$2,560.00
2022	6	1100	6802270	No	Operation Safehouse Emergency Shelter for Youth (2022)	B22MC060567	EN	03T	LMC _	\$1,560.00
								03T	Matrix Code	\$15,000.00
2022	5	1099	6784840	No	FAMILY SERVICE ASSOCIATION SENIOR NUTRITION PROGRAM 2022	B22MC060567	EN	05A	LMC	\$20,000.00
2022	9	1103	6729825	No	Friends of Moreno Valley Senior Center - MoVan 2022	B22MC060567	EN	05A	LMC _	\$70,000.00
								05A	Matrix Code	\$90,000.00
2022	7	1101	6784971	No	MVSS Community Betterment and Problem Oriented Policing (2022)	B22MC060567	EN	051	LMA	\$20,534.88
2022	7	1101	6800828	No	MVSS Community Betterment and Problem Oriented Policing (2022)	B22MC060567	EN	051	LMA	\$20,343.12
2022	11	1102	6729825	No	Riverside Area Rape Crisis Center, Safe Communities Project (2022)	B22MC060567	EN	051	LMA	\$3,198.42
2022	11	1102	6784840	No	Riverside Area Rape Crisis Center, Safe Communities Project (2022)	B22MC060567	EN	051	LMA	\$3,469.68
2022	11	1102	6796421	No	Riverside Area Rape Crisis Center, Safe Communities Project (2022)	B22MC060567	EN	051	LMA	\$2,582.44
2022	11	1102	6802270	No	Riverside Area Rape Crisis Center, Safe Communities Project (2022)	B22MC060567	EN	051	LMA	\$1,632.64
2022	11	1102	6804853	No	Riverside Area Rape Crisis Center, Safe Communities Project (2022)	B22MC060567	EN	051	LMA	\$4,116.82
								051	Matrix Code	\$55,878.00
2022	13	1097	6729825	No	Fair Housing Council of Riverside County 2022	B22MC060567	EN	05K	LMC	\$20,071.49
2022	13	1097	6770123	No	Fair Housing Council of Riverside County 2022	B22MC060567	EN	05K	LMC	\$29,957.15
2022	13	1097	6784840	No	Fair Housing Council of Riverside County 2022	B22MC060567	EN	05K	LMC	\$5,269.16
2022	13	1097	6796421	No	Fair Housing Council of Riverside County 2022	B22MC060567	EN	05K	LMC	\$12,783.71
								05K	Matrix Code	\$68,081.51
2022	10	1096	6729825	No	Assistance League of Riverside 2022	B22MC060567	EN	05M	LMC	\$30,000.00
								05M	Matrix Code	\$30,000.00
2022	12	1104	6729825	No	Voices for Children Court Appointed Special Advocates (CASA) Program 2022	B22MC060567	EN	05N	LMC	\$9,624.49
2022	12	1104	6770135	No	Voices for Children Court Appointed Special Advocates (CASA) Program 2022	B22MC060567	EN	05N	LMC	\$14,363.63
2022	12	1104	6784840	No	Voices for Children Court Appointed Special Advocates (CASA) Program 2022	B22MC060567	EN	05N	LMC	\$3,044.62
2022	12	1104	6796421	No	Voices for Children Court Appointed Special Advocates (CASA) Program 2022	B22MC060567	EN	05N	LMC	\$2,967.26
								05N	Matrix Code_	\$30,000.00
				No	Activity to prevent, prepare for, and respond to Coronavirus				_	\$288,959.51
Total										\$288,959.51
					LINE 37 DETAIL: ACTIVITIES INCLUDED IN THE COMPUTATION	ON OF LINE 37				
Plan Year	IDIS Project	IDIS Activity	Voucher Number	Activity Nar	ne			Matrix Code	National Objective	Drawn Amount
2022	4	1098	6729569	CDRC Admin	stration (2022)			21A	SSJECTIVE	\$164,911.25
2022 2022	4		6738474		stration (2022)			21A 21A		\$93,324.31
2022	4	1098 1098	6738474		stration (2022)			21A 21A		\$93,324.31 \$51,387.17
2022	4	1098	6804333		stration (2022)					\$75,781.27
2022	4	1098	08U4333	CDRG Admin	stration (2022)			21A	Motrix Cod	
								21A	Matrix Code_	\$385,404.00

PR26 - Activity Summary by Selected Grant

Date Generated: 09/25/2023 Grantee: MORENO VALLEY

Grant Year: 2022

Formula and Competitive Grants only

	·					Total Grar	nt Amount for	CDBG 2022 Grant yea	r = \$1,927,022	2.00				
State	Grantee	Grant	Grant	Activity	Matrix	National	IDIS	Activity to prevent,	Activity	Amount Funded	Amount Drawn	% of CDBG Drawn	Total CDBG Funded	Total CDBG Drawn
	Name	Year	Number	Group	Code	Objective	Activity	prepare for, and	Status	From Selected Grant	From Selected Grant	From Selected	Amount	Amount
			'					respond to Coronavirus	;			Grant/Grant	(All Years All Sources)	(All Years All Sources)
CA	MORENO VALLEY	2022	B22MC060567	Administrative And Planning	21A		1098	No	Completed	\$385,404.00	\$385,404.00		\$385,404.00	\$385,404.00
				Total Administrative And Planning						\$385,404.00	\$385,404.00	20.00%	\$385,404.00	\$385,404.00
CA	MORENO VALLEY	2022	B22MC060567	Housing	14F	LMH	1105	No	Open	\$100,000.00	\$0.00		\$100,000.00	
				Total Housing		_		_		\$100,000.00	\$0.00	0.00%	\$100,000.00	\$0.00
CA	MORENO VALLEY	2022	B22MC060567	Public Improvements	03K	LMA	1109	No	Completed	\$1,097,721.91	\$1,097,721.91		\$1,147,721.91	\$1,147,721.91
				Total Public Improvements						\$1,097,721.91	\$1,097,721.91	56.96%	\$1,147,721.91	\$1,147,721.91
CA	MORENO VALLEY	2022	B22MC060567	Public Services	03T	LMC	1100	No	Completed	\$15,000.00	\$15,000.00		\$15,000.00	\$15,000.00
CA	MORENO VALLEY	2022	B22MC060567	Public Services	05A	LMC	1099	No	Completed	\$20,000.00	\$20,000.00		\$20,000.00	\$20,000.00
CA	MORENO VALLEY	2022	B22MC060567	Public Services	05A	LMC	1103	No	Completed	\$70,000.00	\$70,000.00		\$70,000.00	\$70,000.00
CA	MORENO VALLEY	2022	B22MC060567	Public Services	051	LMA	1101	No	Completed	\$40,878.00	\$40,878.00		\$40,878.00	\$40,878.00
CA	MORENO VALLEY	2022	B22MC060567	Public Services	051	LMA	1102	No	Completed	\$15,000.00	\$15,000.00		\$15,000.00	\$15,000.00
CA	MORENO VALLEY	2022	B22MC060567	Public Services	05K	LMC	1097	No	Completed	\$68,081.51	\$68,081.51		\$68,081.51	\$68,081.51
CA	MORENO VALLEY	2022	B22MC060567	Public Services	05M	LMC	1096	No	Completed	\$30,000.00	\$30,000.00		\$30,000.00	\$30,000.00
CA	MORENO VALLEY	2022	B22MC060567	Public Services	05N	LMC	1104	No	Completed	\$30,000.00	\$30,000.00		\$30,000.00	\$30,000.00
				Non CARES Related Public Services		•	_			\$288,959.51	\$288,959.51	15.00%	\$288,959.51	\$288,959.51
				Total 2022 - CDBG						\$1,872,085.42	\$1,772,085.42	91.96%	\$1,922,085.42	\$1,822,085.42
										,				
				Total 2022						\$1,872,085.42	\$1,772,085.42	91.96%	\$1,922,085.42	\$1,822,085.42
				Grand Total						\$1,872,085.42	\$1,772,085.42	91.96%	\$1,922,085.42	\$1,822,085.42



20 CDBG-CV GRANT

21 PERCENT OF FUNDS DISBURSED FOR PA ACTIVITIES (LINE 19/LINE 20)

Office of Community Planning and Development U.S. Department of Housing and Urban Development Integrated Disbursement and Information System PR26 - CDBG-CV Financial Summary Report

DATE: 09-25-23 TIME: 20:33 PAGE: 1

2,293,351.00

6.50%

MORENO VALLEY, CA

PART I: SUMMARY OF CDBG-CV RESOURCES	
01 CDBG-CV GRANT	2,293,351.00
02 FUNDS RETURNED TO THE LINE-OF-CREDIT	0.00
03 FUNDS RETURNED TO THE LOCAL CDBG ACCOUNT	0.00
04 TOTAL CDBG-CV FUNDS AWARDED	2,293,351.00
PART II: SUMMARY OF CDBG-CV EXPENDITURES	
05 DISBURSEMENTS OTHER THAN SECTION 108 REPAYMENTS AND PLANNING/ADMINISTRATION	1,855,360.26
06 DISBURSED IN IDIS FOR PLANNING/ADMINISTRATION	149,011.19
07 DISBURSED IN IDIS FOR SECTION 108 REPAYMENTS	0.00
08 TOTAL EXPENDITURES (SUM, LINES 05 - 07)	2,004,371.45
09 UNEXPENDED BALANCE (LINE 04 - LINE8)	288,979.55
PART III: LOWMOD BENEFIT FOR THE CDBG-CV GRANT	
10 EXPENDED FOR LOW/MOD HOUSING IN SPECIAL AREAS	0.00
11 EXPENDED FOR LOW/MOD MULTI-UNIT HOUSING	0.00
12 DISBURSED FOR OTHER LOW/MOD ACTIVITIES	1,855,360.26
13 TOTAL LOW/MOD CREDIT (SUM, LINES 10 - 12)	1,855,360.26
14 AMOUNT SUBJECT TO LOW/MOD BENEFIT (LINE 05)	1,855,360.26
15 PERCENT LOW/MOD CREDIT (LINE 13/LINE 14)	100.00%
PART IV: PUBLIC SERVICE (PS) CALCULATIONS	
16 DISBURSED IN IDIS FOR PUBLIC SERVICES	1,174,733.00
17 CDBG-CV GRANT	2,293,351.00
18 PERCENT OF FUNDS DISBURSED FOR PS ACTIVITIES (LINE 16/LINE 17)	51.22%
PART V: PLANNING AND ADMINISTRATION (PA) CAP	
19 DISBURSED IN IDIS FOR PLANNING/ADMINISTRATION	149,011.19



Office of Community Planning and Development U.S. Department of Housing and Urban Development Integrated Disbursement and Information System PR26 - CDBG-CV Financial Summary Report MORENO VALLEY, CA

DATE: 09-25-23 TIME: 20:33 PAGE: 2

LINE 10 DETAIL: ACTIVITIES TO CONSIDER IN DETERMINING THE AMOUNT TO ENTER ON LINE 10

No data returned for this view. This might be because the applied filter excludes all data.

LINE 11 DETAIL: ACTIVITIES TO CONSIDER IN DETERMINING THE AMOUNT TO ENTER ON LINE 11

No data returned for this view. This might be because the applied filter excludes all data.

LINE 12 DETAIL: ACTIVITIES INCLUDED IN THE COMPUTATION OF LINE 12

Plan Year	IDIS Project	IDIS Activity	Voucher Number	Activity Name	Matrix Code	National Objective	Drawn Amount
2019	27	1044	6447019	CV - Expand Public WiFi Network 2019	05H	LMA	\$30,000.00
		1087	6669492	CDBG-CV Expand Public WiFi Network Two Parks	03Z	LMA	\$133,088.46
			6675418	CDBG-CV Expand Public WiFi Network Two Parks	03Z	LMA	\$5,994.88
			6758316	CDBG-CV Expand Public WiFi Network Two Parks	03Z	LMA	\$67,481.61
			6802227	CDBG-CV Expand Public WiFi Network Two Parks	03Z	LMA	\$91,152.84
	28	1045	6447019	CV - Senior Nutrition Program 2019	05M	LMC	\$5,086.87
			6474736	CV - Senior Nutrition Program 2019	05M	LMC	\$26,913.13
		1094	6588166	CV Family Service (FSA) Senior Nutrition Program	05A	LMC	\$15,145.90
			6622528	CV Family Service (FSA) Senior Nutrition Program	05A	LMC	\$44,199.90
			6632663	CV Family Service (FSA) Senior Nutrition Program	05A	LMC	\$18,285.72
			6642293	CV Family Service (FSA) Senior Nutrition Program	05A	LMC	\$10,746.55
			6652175	CV Family Service (FSA) Senior Nutrition Program	05A	LMC	\$8,667.93
			6658618	CV Family Service (FSA) Senior Nutrition Program	05A	LMC	\$38,318.74
			6669492	CV Family Service (FSA) Senior Nutrition Program	05A	LMC	\$14,635.26
	30	1048	6412793	CDBG-CV MoVal Meals	05M	LMC	\$266,017.01
			6417612	CDBG-CV MoVal Meals	05M	LMC	\$109,270.99
			6474736	CDBG-CV MoVal Meals	05M	LMC	\$60,048.00
	31	1070	6588166	CDBG-CV MoVal Rental Rescue Subsistence Payments Program	05Q	LMC	\$99,607.54
			6622507	CDBG-CV MoVal Rental Rescue Subsistence Payments Program	05Q	LMC	\$38,465.98
			6669925	CDBG-CV MoVal Rental Rescue Subsistence Payments Program	05Q	LMC	\$11,926.48
	32	1071	6561360	CDBG-CV Senior Eats - Extension	05M	LMC	\$76,000.00
	37	1051	6425506	CDBG-CV Forward MoVal Small Business Grants	18A	LMA	\$52,500.00
			6430441	CDBG-CV Forward MoVal Small Business Grants	18A	LMA	\$150,000.00
			6434609	CDBG-CV Forward MoVal Small Business Grants	18A	LMA	\$67,500.00
			6451197	CDBG-CV Forward MoVal Small Business Grants	18A	LMA	\$60,000.00
			6496376	CDBG-CV Forward MoVal Small Business Grants	18A	LMA	\$52,909.47
	38	1052	6425506	CDBG-CV Strive MoVal	05H	LMC	\$94,998.69
			6434948	CDBG-CV Strive MoVal	05H	LMC	\$25,706.31
		1095	6659249	CV Strive MoVal	05H	LMC	\$150,000.00
	39	1082	6627218	CDBG-CV Rising Stars Business Academy	05H	LMC	\$7,964.40
			6642293	CDBG-CV Rising Stars Business Academy	05H	LMC	\$5,254.80
			6658618	CDBG-CV Rising Stars Business Academy	05H	LMC	\$6,833.20
			6669492	CDBG-CV Rising Stars Business Academy	05H	LMC	\$10,639.60
Total							\$1,855,360.26



Office of Community Planning and Development U.S. Department of Housing and Urban Development Integrated Disbursement and Information System PR26 - CDBG-CV Financial Summary Report

09-25-23 DATE: TIME: 20:33 PAGE:

3

MORENO VALLEY, CA

Plan Year	IDIS Project	IDIS Activity	Voucher Number	Activity Name	Matrix Code	National Objective	Drawn Amount
2019	27	1044	6447019	CV - Expand Public WiFi Network 2019	05H	LMA	\$30,000.00
	28	1045	6447019	CV - Senior Nutrition Program 2019	05M	LMC	\$5,086.87
			6474736	CV - Senior Nutrition Program 2019	05M	LMC	\$26,913.13
		1094	6588166	CV Family Service (FSA) Senior Nutrition Program	05A	LMC	\$15,145.90
			6622528	CV Family Service (FSA) Senior Nutrition Program	05A	LMC	\$44,199.90
			6632663	CV Family Service (FSA) Senior Nutrition Program	05A	LMC	\$18,285.72
			6642293	CV Family Service (FSA) Senior Nutrition Program	05A	LMC	\$10,746.55
			6652175	CV Family Service (FSA) Senior Nutrition Program	05A	LMC	\$8,667.93
			6658618	CV Family Service (FSA) Senior Nutrition Program	05A	LMC	\$38,318.74
			6669492	CV Family Service (FSA) Senior Nutrition Program	05A	LMC	\$14,635.26
	30	1048	6412793	CDBG-CV MoVal Meals	05M	LMC	\$266,017.01
			6417612	CDBG-CV MoVal Meals	05M	LMC	\$109,270.99
			6474736	CDBG-CV MoVal Meals	05M	LMC	\$60,048.00
	31	1070	6588166	CDBG-CV MoVal Rental Rescue Subsistence Payments Program	05Q	LMC	\$99,607.54
			6622507	CDBG-CV MoVal Rental Rescue Subsistence Payments Program	05Q	LMC	\$38,465.98
			6669925	CDBG-CV MoVal Rental Rescue Subsistence Payments Program	05Q	LMC	\$11,926.48
	32	1071	6561360	CDBG-CV Senior Eats - Extension	05M	LMC	\$76,000.00
	38	1052	6425506	CDBG-CV Strive MoVal	05H	LMC	\$94,998.69
			6434948	CDBG-CV Strive MoVal	05H	LMC	\$25,706.31
		1095	6659249	CV Strive MoVal	05H	LMC	\$150,000.00
	39	1082	6627218	CDBG-CV Rising Stars Business Academy	05H	LMC	\$7,964.40
			6642293	CDBG-CV Rising Stars Business Academy	05H	LMC	\$5,254.80
			6658618	CDBG-CV Rising Stars Business Academy	05H	LMC	\$6,833.20
			6669492	CDBG-CV Rising Stars Business Academy	05H	LMC	\$10,639.60
Total							\$1,174,733.00

LINE 19 DETAIL: ACTIVITIES INCLUDED IN THE COMPUTATION OF LINE 19

Plan Year	IDIS Project	IDIS Activity	Voucher Number	Activity Name	Matrix Code	National Objective	Drawn Amount
2212				ODDO OVD		Objective	
2019	29	1047	6425506	CDBG-CV Program Administration	21A		\$10,017.50
			6434948	CDBG-CV Program Administration	21A		\$2,866.25
			6447019	CDBG-CV Program Administration	21A		\$20,868.79
			6464022	CDBG-CV Program Administration	21A		\$19,068.21
			6474736	CDBG-CV Program Administration	21A		\$2,010.69
			6496376	CDBG-CV Program Administration	21A		\$14,410.34
			6522987	CDBG-CV Program Administration	21A		\$10,444.94
			6561360	CDBG-CV Program Administration	21A		\$8,786.40
			6588166	CDBG-CV Program Administration	21A		\$9,526.25
			6632663	CDBG-CV Program Administration	21A		\$17,593.58
			6642293	CDBG-CV Program Administration	21A		\$3,405.00
			6658618	CDBG-CV Program Administration	21A		\$255.17
			6675418	CDBG-CV Program Administration	21A		\$757.64
			6687297	CDBG-CV Program Administration	21A		\$7,271.25
			6703039	CDBG-CV Program Administration	21A		\$4,232.50
			6706662	CDBG-CV Program Administration	21A		\$5,806.35
			6805081	CDBG-CV Program Administration	21A		\$11,690.33
Total						•	\$149,011.19

U.S. Department of Housing and Urban Development Office of Community Planning and Development Integrated Disbursement and Information System Home Matching Liability Report

DATE:

TIME:

PAGE:

09-25-23

20:37

1

MORENO VALLEY, CA

Match Liability Amount	Disbursements Requiring Match	Total Disbursements	Match Percent	Fiscal Year
\$11,920.75	\$47,683.00	\$47,683.00	25.0%	1997
\$23,364.00	\$93,456.00	\$174,445.51	25.0%	1998
\$183,772.16	\$735,088.64	\$807,013.83	25.0%	1999
\$20,365.59	\$81,462.38	\$122,282.04	25.0%	2000
\$20,662.20	\$82,648.83	\$125,052.31	25.0%	2001
\$42,088.77	\$168,355.10	\$213,839.76	25.0%	2002
\$0.00	\$371,175.57	\$412,911.22	0.0%	2003
\$0.00	\$224,323.89	\$294,157.39	0.0%	2004
\$0.00	\$907,143.78	\$976,636.58	0.0%	2005
\$0.00	\$237,590.62	\$303,426.82	0.0%	2006
\$0.00	\$993,505.20	\$1,050,817.23	0.0%	2007
\$0.00	\$921,683.15	\$981,506.58	0.0%	2008
\$0.00	\$187,090.00	\$236,000.26	0.0%	2009
\$0.00	\$757,799.80	\$787,484.32	0.0%	2010
\$0.00	\$32,850.00	\$49,639.79	0.0%	2011
\$0.00	\$172,915.75	\$199,413.59	0.0%	2012
\$0.00	\$387,853.00	\$434,750.00	0.0%	2013

IDIS - PR33	U.S	. Department of Housing and Urba	n Development	DATE:	09-25-23
	(Office of Community Planning and	Development	TIME:	20:37
	Ir	ntegrated Disbursement and Inforr	nation System	PAGE:	2
		Home Matching Liability Re	eport		
2014	0.0%	\$1,517,033.44	\$1,495,130.70	\$	0.00
2015	0.0%	\$288,898.40	\$278,325.40	\$	00.00
2016	0.0%	\$132,016.85	\$93,614.60	\$	00.00
2017	0.0%	\$449,580.11	\$385,583.32	\$	00.00
2018	12.5%	\$604,996.33	\$423,263.81	\$52,90	7.97
2019	12.5%	\$411,767.54	\$361,784.46	\$45,22	3.05
2020	12.5%	\$294,827.76	\$245,405.37	\$30,67	5.67
2021	12.5%	\$526,180.01	\$422,269.29	\$52,78	3.66
2022	12.5%	\$849,560.22	\$775,936.00	\$96,99	2.00



DATE: 09-25-23 TIME: 20:39 PAGE: 1

MORENO VALLEY, CA

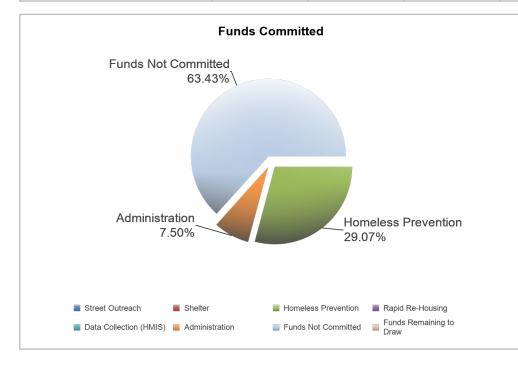
2022

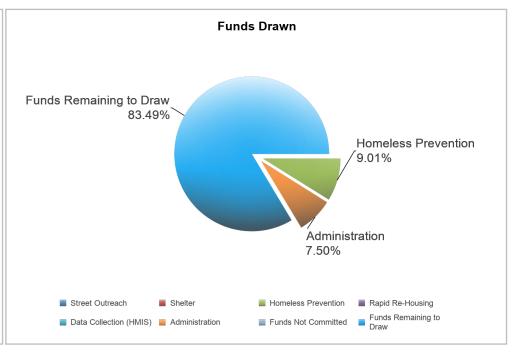
ESG Program Level Summary

Grant Number	Total Grant Amount	Total Funds Committed	Total Funds Available to Commit	% of Grant Funds Not Committed	Grant Funds Drawn	% of Grant Funds Drawn	Available to Draw	% Remaining to Draw	
E22MC060567	\$171,973.00	\$62,897.00	\$109,076.00	63.43%	\$28,392.58	16.51%	\$143,580.42	83.49%	

ESG Program Components

Activity Type	Total Committed to Activities	% of Grant Committed	Drawn Amount	% of Grant Drawn
Street Outreach	\$0.00	0.00%	\$0.00	0.00%
Shelter	\$0.00	0.00%	\$0.00	0.00%
Homeless Prevention	\$50,000.00	29.07%	\$15,495.58	9.01%
Rapid Re-Housing	\$0.00	0.00%	\$0.00	0.00%
Data Collection (HMIS)	\$0.00	0.00%	\$0.00	0.00%
Administration	\$12,897.00	7.50%	\$12,897.00	7.50%
Funds Not Committed	\$109,076.00	63.43%	\$0.00	0.00%
Funds Remaining to Draw	\$0.00	0.00%	\$143,580.42	83.49%
Total	\$171,973.00	100.00%	\$171,973.00	100.00%







DATE: 09-25-23 TIME: 20:39 PAGE: 2

MORENO VALLEY, CA

2022

24-Month Grant Expenditure Deadline

All of the recipient's grant must be expended for eligible activity costs within 24 months after the date HUD signs the grant agreement with the recipient. Expenditure means either an actual cash disbursement for a direct charge for a good or service or an indirect cost or the accrual of a direct charge for a good or service or an indirect cost. This report uses draws in IDIS to measure expenditures. HUD allocated Fiscal Year 2011 ESG funds in two allocations. For FY2011, this Obligation Date is the date of the first allocation. This report does not list the Obligation Date, does not calculate the Expenditure Deadline, and does not track the Days Remaining for the FY 2011 second allocation.

Grant Amount: \$171,973.00

Grant Number	Draws to Date	HUD Obligation Date	Expenditure Deadline	Days Remaining to Meet Requirement Date	Expenditures Required
E22MC060567	\$28,392.58	09/14/2022	09/14/2024	357	\$143,580.42

60% Cap on Emergency Shelter and Street Outreach

The cap refers to the total amount of the recipient's fiscal year grant, allowed for emergency shelter and street outreach activities, is capped at 60 percent. This amount cannot exceed the greater of: (1) 60% of the overall grant for the year; or, (2) the amount of Fiscal Year 2010 ESG funds committed for homeless assistance activities. (Note: the HESG-CV grants are currently exempt from the 60% funding cap restrictions.)

Amount Committed to Shelter	Amount Committed to Street Outreach	Total Amount Committed to Shelter and Street Outreach	% Committed to Shelter and Street Outreach	2010 Funds Committed to Homeless Assistance Activities	Total Drawn for Shelter and Street Outreach	% Drawn for Shelter and Street Outreach
\$0.00	\$0.00	\$0.00	0.00%		\$0.00	0.00%

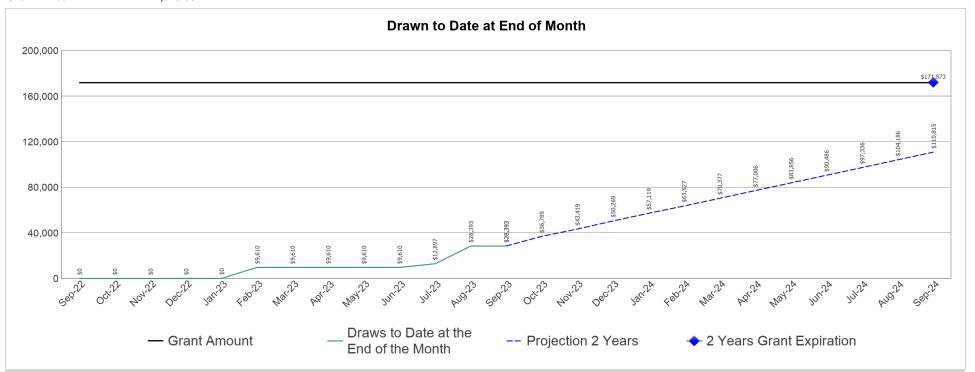


DATE: 09-25-23 TIME: 20:39 PAGE: 3

MORENO VALLEY, CA 2022

ESG Draws By Month (at the total grant level):

Grant Amount: 171,973.00



ESG Draws By Quarter (at the total grant level):

Quarter End Date	Draws for the Quarter	Draws to Date at the End of the Quarter	% Drawn for the Quarter	% Drawn to Date at End of Quarter
09/30/2022	\$0.00	\$0.00	0.00%	0.00%
12/31/2022	\$0.00	\$0.00	0.00%	0.00%
03/31/2023	\$9,610.00	\$9,610.00	5.59%	5.59%
06/30/2023	\$0.00	\$9,610.00	0.00%	5.59%
09/30/2023	\$18,782.58	\$28,392.58	10.92%	16.51%



DATE: 09-25-23 TIME: 20:39 PAGE: 4

MORENO VALLEY, CA

2022

ESG Subrecipient Commitments and Draws by Activity Category:

Subecipient	Activity Type	Committed	Drawn
	Homeless Prevention	\$50,000.00	\$15,495.58
LUTHERAN SOCIAL SERVICES OF SOUTHERN	Total	\$50,000.00	\$15,495.58
CALIFORNIA	Total Remaining to be Drawn	\$0.00	\$34,504.42
	Percentage Remaining to be Drawn	\$0.00	69.01%
	Administration	\$12,897.00	\$12,897.00
City of Marana Vallay	Total	\$12,897.00	\$12,897.00
City of Moreno Valley	Total Remaining to be Drawn	\$0.00	\$0.00
	Percentage Remaining to be Drawn	\$0.00	0.00%



DATE: 09-25-23 TIME: 20:39 PAGE: 5

MORENO VALLEY, CA 2022

ESG Subrecipients by Activity Category

Activity Type	Subecipient
Homeless Prevention	LUTHERAN SOCIAL SERVICES OF SOUTHERN CALIFORNIA
Administration	City of Moreno Valley



PR91 - ESG-CV Financial Summary MORENO VALLEY, CA

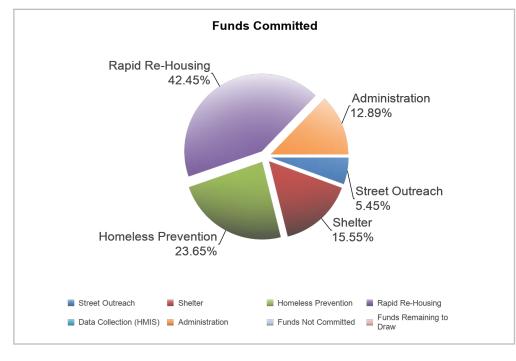
2020

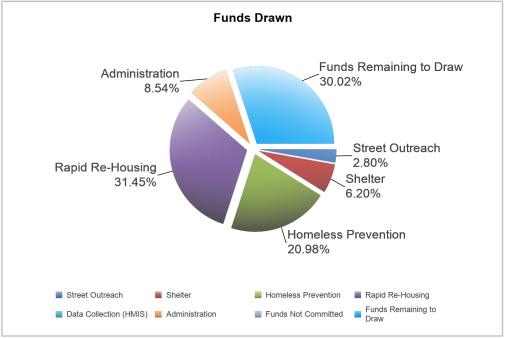
ESG-CV Program Level Summary

Grant Number	Total Grant Amount	Total Funds Committed	Total Funds Available to Commit	% of Grant Funds Not Committed	Grant Funds Drawn	% of Grant Funds Drawn	Available to Draw	% Remaining to Draw
E20MW060567	\$1,841,203.96	\$1,841,203.96	\$0.00	0.00%	\$1,288,422.73	69.98%	\$552,781.23	30.02%

ESG-CV Program Components

Activity Type	Total Committed to Activities	% of Grant Committed	Drawn Amount	% of Grant Drawn
Street Outreach	\$100,422.01	5.45%	\$51,612.47	2.80%
Shelter	\$286,393.30	15.55%	\$114,156.94	6.20%
Homeless Prevention	\$435,426.24	23.65%	\$386,322.20	20.98%
Rapid Re-Housing	\$781,564.41	42.45%	\$579,052.88	31.45%
Data Collection (HMIS)	\$0.00	0.00%	\$0.00	0.00%
Administration	\$237,398.00	12.89%	\$157,278.24	8.54%
Funds Not Committed	\$0.00	0.00%	\$0.00	0.00%
Funds Remaining to Draw	\$0.00	0.00%	\$552,781.23	30.02%
Total	\$1,841,203.96	100.00%	\$1,841,203.96	100.00%





DATE:

TIME:

PAGE:

09-25-23

21:23



DATE: 09-25-23 TIME: 21:23

PAGE:

2020

24-Month Grant Expenditure Deadline

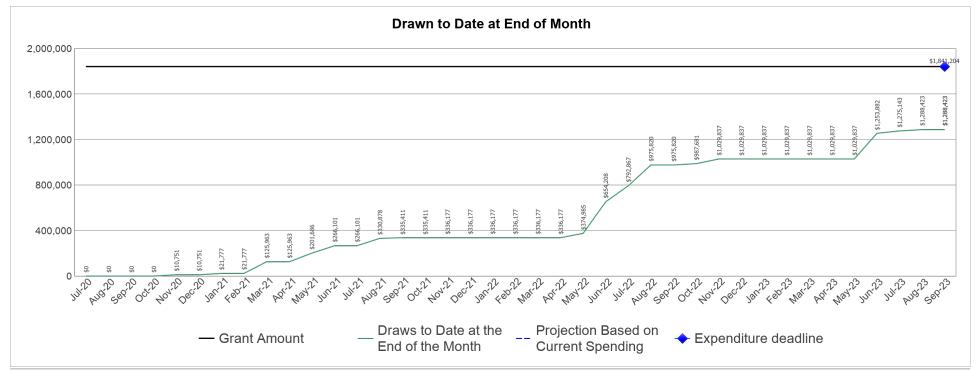
All of the recipient's grant must be expended for eligible activity costs within 24 months after the date HUD signs the grant agreement with the recipient. Expenditure means either an actual cash disbursement for a direct charge for a good or service or an indirect cost or the accrual of a direct charge for a good or service or an indirect cost. This report uses draws in IDIS to measure expenditures. HUD allocated Fiscal Year 2011 ESG funds in two allocations. For FY2011, this Obligation Date is the date of the first allocation. This report does not list the Obligation Date, does not calculate the Expenditure Deadline, and does not track the Days Remaining for the FY 2011 second allocation.

\$1,841,203.96 **Grant Amount:**

Grant Number	Draws to Date	HUD Obligation Date	Expenditure Deadline	Days Remaining to Meet Requirement Date	Expenditures Required	
E20MW060567	\$1,288,422.73	07/24/2020	09/30/2023	7	\$552,781.23	

ESG Draws By Month (at the total grant level):

Grant Amount: 1.841.203.96



ESG-CV Draws By Quarter (at the total grant level):

Quarter End Date	Draws for the Quarter	Draws to Date at the End of the Quarter	% Drawn for the Quarter	% Drawn to Date at End of Quarter
09/30/2020	\$0.00	\$0.00	0.00%	0.00%
12/31/2020	\$10,750.95	\$10,750.95	0.58%	0.58%
03/31/2021	\$115,212.16	\$125,963.11	6.26%	6.84%



DATE:

TIME:

PAGE:

09-25-23

21:23

PR91 - ESG-CV Financial Summary MORENO VALLEY, CA

2020

Quarter End Date	Draws for the Quarter	Draws to Date at the End of the Quarter	% Drawn for the Quarter	% Drawn to Date at End of Quarter
06/30/2021	\$140,137.55	\$266,100.66	7.61%	14.45%
09/30/2021	\$69,309.86	\$335,410.52	3.76%	18.22%
12/31/2021	\$766.56	\$336,177.08	0.04%	18.26%
03/31/2022	\$0.00	\$336,177.08	0.00%	18.26%
06/30/2022	\$318,031.38	\$654,208.46	17.27%	35.53%
09/30/2022	\$321,611.58	\$975,820.04	17.47%	53.00%
12/31/2022	\$54,017.12	\$1,029,837.16	2.93%	55.93%
03/31/2023	\$0.00	\$1,029,837.16	0.00%	55.93%
06/30/2023	\$224,045.32	\$1,253,882.48	12.17%	68.10%
09/30/2023	\$34,540.25	\$1,288,422.73	1.88%	69.98%



DATE:

TIME:

PAGE:

09-25-23

21:23

PR91 - ESG-CV Financial Summary MORENO VALLEY, CA

2020

ESG-CV Subrecipient Commitments and Draws by Activity Category:

Subecipient	Activity Type	Committed	Drawn			
	Administration	\$237,398.00	\$157,278.24			
MORENO VALLEY	Total	\$237,398.00	\$157,278.24			
WORENO VALLEY	Total Remaining to be Drawn	\$0.00	\$80,119.76			
	Percentage Remaining to be Drawn	\$0.00	33.75%			
	Homeless Prevention	\$25,000.00	\$25,000.00			
LUTHERAN SOCIAL SERVICES OF SOUTHERN	Total	\$25,000.00	\$25,000.00			
CALIFORNIA	Total Remaining to be Drawn	\$0.00	\$0.00			
	Percentage Remaining to be Drawn	\$0.00	0.00%			
	Street Outreach	\$50,586.00	\$1,776.46			
	Shelter	\$240,000.00	\$67,763.64			
Calvation Army Diverside Corne	Rapid Re-Housing	\$655,626.96	\$453,115.43			
Salvation Army - Riverside Corps	Total	\$946,212.96	\$522,655.53			
	Total Remaining to be Drawn	\$0.00	\$423,557.43			
	Percentage Remaining to be Drawn	\$0.00	44.76%			
	Street Outreach	\$49,836.01	\$49,836.01			
	Shelter	\$46,393.30	\$46,393.30			
United States Veteran Initiative	Homeless Prevention	\$33,323.69	\$33,323.69			
United States veteran initiative	Total	\$129,553.00	\$129,553.00			
	Total Remaining to be Drawn	\$0.00	\$0.00			
	Percentage Remaining to be Drawn	\$0.00	0.00%			
	Homeless Prevention	\$99,000.00	\$71,246.91			
	Rapid Re-Housing	\$117,000.00	\$117,000.00			
The Salvation Army	Total	\$216,000.00	\$188,246.91			
	Total Remaining to be Drawn	\$0.00	\$27,753.09			
	Percentage Remaining to be Drawn	\$0.00	12.85%			
	Homeless Prevention	\$278,102.55	\$256,751.60			
	Rapid Re-Housing	\$8,937.45	\$8,937.45			
United Way of the Inland Valley	Total	\$287,040.00	\$265,689.05			
	Total Remaining to be Drawn	\$0.00	\$21,350.95			
	Percentage Remaining to be Drawn	\$0.00	7.44%			
	Street Outreach	\$0.00	\$0.00			
Romant of Life Warship Center	Total	\$0.00	\$0.00			
Remnant of Life Worship Center	Total Remaining to be Drawn	\$0.00	\$0.00			
	Percentage Remaining to be Drawn	\$0.00	100.00%			



DATE: 09-25-23 TIME: 21:23 PAGE: 5

2020

ESG-CV Subrecipients by Activity Category

Activity Type	Subecipient
	Salvation Army - Riverside Corps
Street Outreach	United States Veteran Initiative
	Remnant of Life Worship Center
Shelter	Salvation Army - Riverside Corps
	United States Veteran Initiative
	LUTHERAN SOCIAL SERVICES OF SOUTHERN CALIFORNIA
Homeless Prevention	United States Veteran Initiative
	The Salvation Army
	United Way of the Inland Valley
	Salvation Army - Riverside Corps
Rapid Re-Housing	The Salvation Army
	United Way of the Inland Valley
Administration	MORENO VALLEY



U.S. Department of Housing and Urban Development

Office of Community Planning and Development Integrated Disbursement and Information System

09-25-23

20:34

DATE:

TIME:

PAGE:

Section 3 Report

Grantee: MORENO VALLEY

REPORT FOR CPD PROGRAM

CDBG, HESG, HOME, HOME-ARP, HOPWA, HOPWA-C, HTF

PGM YR 2022

Section 3 Total By Program	CDBG
Total Number of Activities	2
Total Labor Hours	5,222
Section 3 Worker Hours	0
Targeted Section 3 Worker Hours	0
Qualitative Efforts	
A Outreach efforts to generate job applicants who are Public Housing Targeted Workers	0
B Outreach efforts to generate job applicants who are Other Funding Targeted Workers	0
C Direct, on-the job training (including apprenticeships)	0
D Indirect training such as arranging for, contracting for, or paying tuition for, off-site training	0
E Technical assistance to help Section 3 workers compete for jobs (e.g., resume assistance, coaching)	0
F Outreach efforts to identify and secure bids from Section 3 business concerns	2
G Technical assistance to help Section 3 business concerns understand and bid on contracts	1
H Division of contracts into smaller jobs to facilitate participation by Section 3 business concerns	0
I Provided or connected residents with assistance in seeking employment including: drafting resumes, preparing for interviews, finding job opportunities, connecting residents to job placement services	0
J Held one or more job fairs	0
K Provided or connected residents with supportive services that can provide direct services or referrals	0
L Provided or connected residents with supportive services that provide one or more of the following: work readiness health screenings, interview clothing, uniforms, test fees, transportation	0
M Assisted residents with finding child care	0
N Assisted residents to apply for/or attend community college or a four year educational institution	0
O Assisted residents to apply for or attend vocational/technical training	0
P Assisted residents to obtain financial literacy training and/or coaching	0
Q Bonding assistance, guaranties, or other efforts to support viable bids from Section 3 business concerns	0
R Provided or connected residents with training on computer use or online technologies	0
S Promoting the use of a business registry designed to create opportunities for disadvantaged and small businesses	0
T Outreach, engagement, or referrals with the state one-stop system, as designed in Section 121(e)(2) of the Workforce Innovation and Opportunity Act	0
U Other	0



U.S. Department of Housing and Urban Development

Office of Community Planning and Development

Integrated Disbursement and Information System

Section 3 Report

Grantee: MORENO VALLEY

Section 3 Details By Program, Program Year & Activity

09-25-23

20:34

DATE:

TIME:

PAGE:

Program	n Program Year	Field Office	Grantee	Activity ID	Activity Name	Qualitative Efforts - Other Effort Description	Total Labor Hours	S3 Worker Hours	S3W Benchmark Met (25%)	Targeted S3W Hours	Targeted S3W Benchmark Met (5%)	A	В	C D	E	F	G	н	I J	K	L	M N	0	Р (Q R	S	T U
CDBG	2022	LOS ANGELES	MORENO VALLEY	1092	Pavement Rehab for Various Local Streets - Construction (2021)		3,599	0	No	0	No)				x											
CDBG	2022	LOS ANGELES	MORENO VALLEY	1109	Pavement Rehab for Various Local Streets - (2022)		1,623	0	No	0	No)				Х	Х										
CDBG	2022	Total for 2022					5,222	0	0	0	0	0	0	0 0	0	2	1	0	0 0	0	0	0 (0 0	0	0 0	0	0 0
CDBG	Total						5,222	0	0	0	0	0	0	0 0	0	2	1	0	0 0	0	0	0 (0 0	0	0 0	0	0 0

Legend

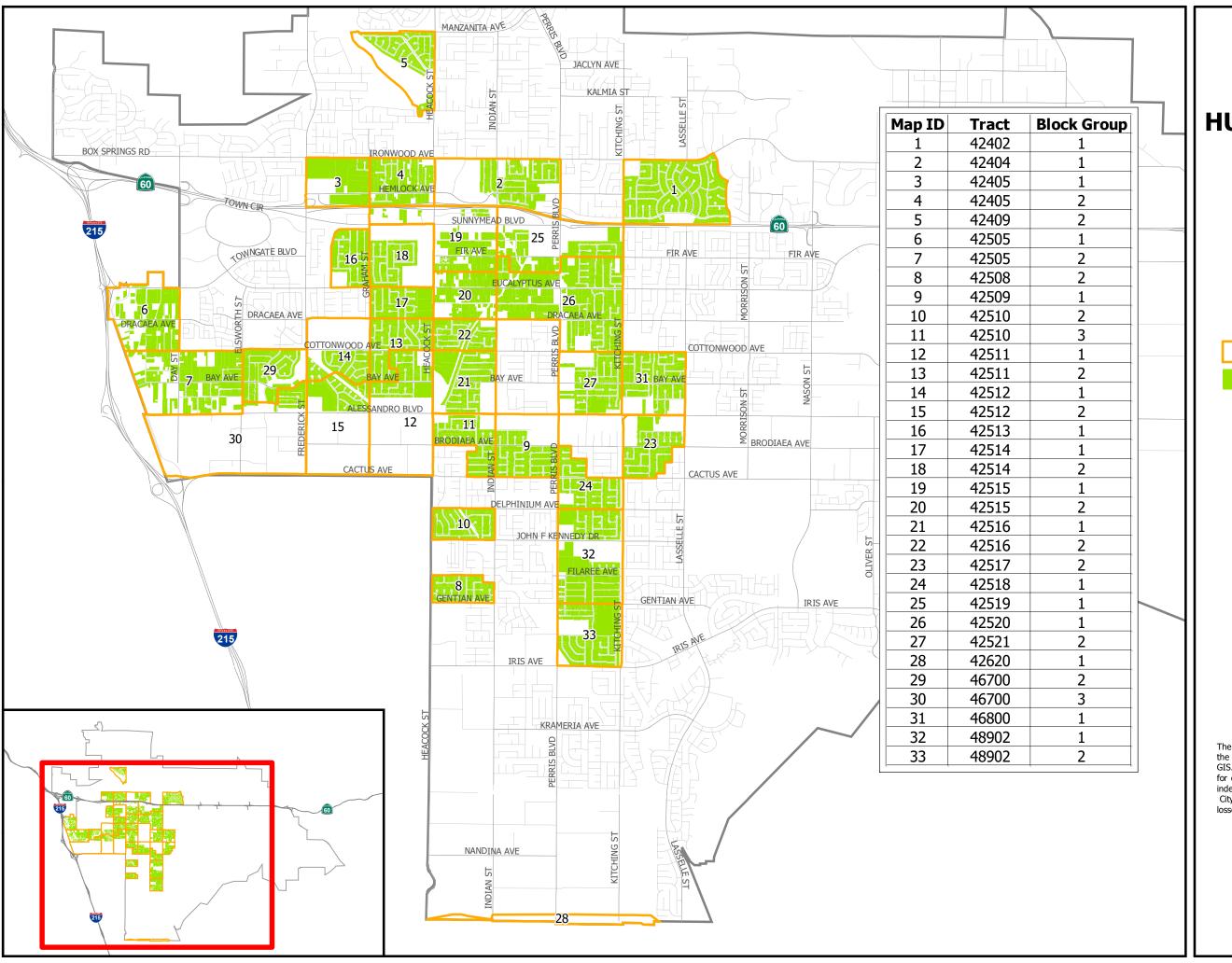
- A Outreach efforts to generate job applicants who are Public Housing Targeted Workers
- **B** Outreach efforts to generate job applicants who are Other Funding Targeted Workers.
- C Direct, on-the job training (including apprenticeships).
- D Indirect training such as arranging for, contracting for, or paying tuition for, off-site training.
- E Technical assistance to help Section 3 workers compete for jobs (e.g., resume assistance, coaching).
- F Outreach efforts to identify and secure bids from Section 3 business concerns.
- **G** Technical assistance to help Section 3 business concerns understand and bid on contracts.
- H Division of contracts into smaller jobs to facilitate participation by Section 3 business concerns.
- I Provided or connected residents with assistance in seeking employment including: drafting resumes, preparing for interviews, finding job opportunities, connecting residents to job placement services.
- J Held one or more job fairs.
- **K** Provided or connected residents with supportive services that can provide direct services or referrals.
- L Provided or connected residents with supportive services that provide one or more of the following: work readiness health screenings, interview clothing, uniforms, test fees, transportation.
- M Assisted residents with finding child care.
- N Assisted residents to apply for/or attend community college or a four year educational institution.
- Assisted residents to apply for or attend vocational/technical training.
- P Assisted residents to obtain financial literacy training and/or coaching.
- **Q** Bonding assistance, guaranties, or other efforts to support viable bids from Section 3 business concerns.
- R Provided or connected residents with training on computer use or online technologies.
- S Promoting the use of a business registry designed to create opportunities for disadvantaged and small businesses.
- T Outreach, engagement, or referrals with the state one-stop system, as designed in Section 121(e)(2) of the Workforce Innovation and Opportunity Act.
- **U** Other

City of Moreno Valley

FY 22/23 Consolidated Annual Performance Evaluation Report (CAPER) Attachments

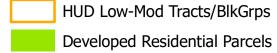
Attachment 3

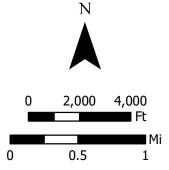
Community Development Block Grant (CDBG) Map FY20-21 Affordable Housing Compliance Monitoring Report



City of Moreno Valley HUD Low-Mod Census Tracts/Blocks 2022

Effective Date: July 1, 2023
Note: Subject to update by HUD





Map Produced by Moreno Valley Geographic Information System

Geographic Information in:
State Plane NAD 83 California Zone 6 Feet
G:\Divisions\Finance\2022\MXD\
CDBG_HUD_DevResParcels_112122B.mxd
21 November 2022

The information shown on this map was compiled from the Riverside County GIS and the City of Moreno Valley GIS. The land base and facility information on this map is for display purposes only and should not be relied upon without independent verification as to its accuracy. Riverside County and City of Moreno Valley will not be held responsible for any claims, losses or damages resulting from the use of this map.



City of Moreno Valley FY20-21 Affordable Housing Compliance Monitoring Report

		·					Allorado		Compliance Monit	toring report			
#	Project Name	Address	Total Affordable Units	Inspected Units	Inspection Frequency	Visited Year	Funding Source	Desk Audit	App. Notice Date	Analysis Completion Date	File Due Date	Final Report Date	Comments
1	Hemlock Family Apartments	24919 Hemlock Ave.	78	8	Annual	2018	HCD and HOME	N	3/2/2020	N/A	6/12/2020	7/24/2020	Property Complied and report is completed
2	Rancho Dorado North	25105 John F. Kennedy Drive	79	8	Annual	2018	HCD & HOME	N	3/2/2020	4/8/2020	4/28/2020	7/82020	Property Complied and report is completed
3	Rancho Dorado South	25105 John F. Kennedy Drive	71	7	3 Years	2018	HCD	N	3/2/2020	4/8/2020	4/28/2020	6/8/2020	Property Complied and report is completed
4	Oakwood Apts	15170 Perris Blvd.	118	12	3 Years	2018	HCD	N	3/20/2020	N/A	7/12/2020	7/10/2020	Property Complied and report is completed
5	Eucalyptus Towers	24169 Eucalyptus Ave.	69	7	Annual	2018	НОМЕ	N	4/1/2020	N/A	5/19/2020	7/24/2020	Property Complied and report is completed
6	TELACU	25105 Fir Ave.	74	7	Annual	2018	НОМЕ	N	4/1/2020	4/28/2020	7/24/2020	7/24/2020	Property Complied and report is completed
7	Cottonwood Place I	24115 Cottonwood	108	11	Annual	2018	TCAC and HOME	N	4/2/2020	4/24/2020	5/20/2020	7/24/2020	Property Complied and report is completed
8	Cottonwood Place II	24115 Cottonwood	60	6	Annual	2018	TCAC and HOME	N	4/2/2020	4/24/2020	5/20/2020	7/24/2020	Property Complied and report is completed
9	Cottonwood Place III	24115 Cottonwood	58	6	Annual	2018	TCAC and HOME	N	4/2/2020	4/24/2020	5/20/2020	7/24/2020	Property Complied and report is completed
10	Cottonwood Place IV	24115 Cottonwood	45	5	Annual	2018	TCAC and HOME	N	4/2/2020	4/24/2020	5/20/2020	7/24/2020	Property Complied and report is completed
11	Moreno Valley Apartment	24545 Bay Ave.	24	4	2 Years	2018	HUD and HOME	N	5/15/2020	7/20/2020	8/14/2020	7/24/2020	Property not in compliance for AFHM Plan and report is completed
12	Casitas Del Valle	12318 Lamos PI	40	4	3 Years	2018	TCAC and HCD	N	5/15/2020	7/20/2020	7/13/2020	7/22/2020	Property Complied and report is completed
13	Elevate At Towngate	13400 Elsworth	45	5	2 Years	2018	HCD	N	5/15/2020	7/20/2020	7/30/2020	10/2/2020	Property Complied and report is completed
14	Meyer Park Apartments	24410 Myers Ave.	27	3	Annual	2018	HOME	N	6/30/2020	8/4/2020	7/30/2020	10/2/2020	Property Complied and report is completed
15	Perris Isle Sr Apartments	12960 Perris Blvd.	189	19	Annual	2018	HCD/ HOME	Y	6/30/2020	8/30/2020	7/28/2020	10/2/2020	Property Complied and report is completed
16	Bay Family Apartments	22717 Bay Ave.	29	3	3 Years	2018	HCD	Υ	6/30/2020	8/30/2020	7/28/2020	10/2/2020	Property Complied and report is completed
17	Sunridge	22862 Adrienne	4	2	3 Years	2019	NSP, TCAC & HOME	N	7/8/2020	8/30/2020	7/31/2020	10/8/2020	Property Complied and report is completed
18	Sunridge	22791 & 22801 Allies	8	4	3 Years	2019	HCD	Y	7/8/2020	8/30/2020	7/31/2020	10/8/2020	Property not in compliance missing data; report is completed
19	Sunridge	22801 Adrienne & 22898 Allies	8	4	3 Years	2019	НОМЕ	Y	7/8/2020	8/30/2020	7/31/2020	10/8/2020	Property Complied and report is completed
20	Sunridge	15359 & 15385 Sheila	8	4	3 Years	2019	НОМЕ	Y	7/8/2020	8/30/2020	7/31/2020	10/8/2020	Property Complied and report is completed
21	Sunridge	15414 & 15360 Perris Blvd	8	4	3 Years	2019	НОМЕ	Y	7/8/2020	8/30/2020	7/31/2020	10/8/2020	Property Complied and report is completed
22	Sunridge	22839 Bay	4	2	3 Years	2019	HCD	Y	7/8/2020	8/30/2020	7/31/2020	10/8/2020	Property Complied and report is completed
23	Sunridge	22877 Allies	4	2	3 Years	2019	НОМЕ	Y	7/8/2020	8/30/2020	7/31/2020	10/8/2020	Property Complied and report is completed
24	Sunridge	22813 & 22827 Adrienne	8	4	3 Years	2019	НОМЕ	Y	7/8/2020	8/30/2020	7/31/2020	10/8/2020	Property Complied and report is completed
25	Sunridge	22889 Allies Place -New	4	2	3 Years	2019	номе		7/8/2020	8/30/2020	7/312020	10/8/2020	Property not in compliance for rent issues; report is completed
26	Bevia Apartments	13260 Heacock St.	15	2	2 Years	2018	HOME	N	8/3/2020	8/30/2020	8/15/2020	10/8/2020	Property not in compliance for rent issues; report is completed

City of Moreno Valley

FY 22/23 Consolidated Annual Performance Evaluation Report (CAPER) Attachments

Attachment 4

Citizen Participation, Proof of Public Notice

Local Services Directory

By advertising in the Local Service Directory, your ad will be seen by more than 500,000 readers.

> call 800-788-1200 Option 3 for more info

Open 8 Days a Week!

(951) 565-7184 🚾 📻 Call Joe



951-392-9343

Acoustical Ceilings

Artistic Drywall **Complete Acoustic Ceilings** and Drywall Service Interior/Exterior Painting

Call Matt for: FREE ESTIMATES (909) 920-0243 **Best Prices in Town!**

Since 1968

REMOVAL • WALL TEXTURE

ACOUSTIC CEILINGS

DRYWALL REPAIR Ask for Bob

(909) 985-5613 acousticalceilingsinc.com

BAIL BONDS

Rebecca Tenwick's **BAILBONDS** 0% Down/\$100-a-Month With Collateral

951.273.9933 Call Now / Call Collect nce/Bail Lic. 1843408

NOTICE

Repair. Exchange & Service

The Southern California News Group recommends its readers confirm the validity of any advertiser including confirmation of appropriate licenses and insurance. Contractor State License Board 800-321-2752 • www.cslb.ca.gov

NEWS GROUP

NOTICE INVITING SEALED BIDS

NOTICE IS HEREBY GIVEN that sealed bids will be received electronically on PlanetBids until 2:00 pm local time on September 13, 2023, for furnishing all labor, material, tax, transportation, equipment, and services necessary for the:

2022/23 Annual Asphalt Concrete Overlay Project, Project #93018-2022/23

Immediately after 2:00 o'clock, on said September 13, 2023, the bids results will automatically be made public in the bid management system upon bid closing. Bids shall be prepared in strict conformance with the Instructions to Bidders. No hard copies of bid proposals will be accepted by the City of Eastvale.

A-1. Description of Work
The proposed work shall be performed in accordance with the plans, specifications and other contract documents and shall consist of the following:

Asphalt concrete shall be placed on existing roads within the City.

specifications and other contract documents and shall consist of the following:
Asphalt concrete shall be placed on existing roads within the City of Eastvale. Improvements include grinding of pavement, 1-1/2" placement of rubberized asphalt concrete, street reconstruction, curb ramp improvements for accessibility, traffic loop replacement, concrete sidewalk replacements, utility cover adjustments and replacement of traffic striping, markers and markings. Location of work includes various areas throughout the city of Eastvale A-2. Obtaining Contract Documents
Plans, specifications and other contract documents may be viewed on PlanetBids (www.planetbids.com . Interested bidders must register with PlanetBids to be placed on the Planholder list. A-3. Submission of Bids
Bids must be submitted on the City's Bid Forms available to registered vendors at www.eastvaleca.gov by selecting "RFP Postings" under "Business" on the home page. Plans, specifications and other contract documents may be downloaded with a fee. Electronic modifications to or withdrawal of bids may be made by the bidder prior to the bid closing deadline. All bids must be submitted no later than the time prescribed. The bidder is wholly responsible to submit their electronic bid on time. The City will only consider bids that have been transmitted successfully and have been issued an e-bid confirmation number with a time stamp from the Bid Management System indicating that bid was submitted successfully. Bids submitted by hard copy to the City will not be considered. Each bid must conform and be responsive to this notice and shall be made on the official proposal forms furnished with the contract documents.

be made on the official proposal forms furnished with the contract

documents.

Attention is directed to the provisions of Business and Professions Code section 7028.15, which makes it a misdemeanor for any person without a valid contractor's license (with specific exceptions) to submit a bid to act as a Contractor to a public agency.

A-4. Bid Guarantee
Prior to the close of the electronic submittal of the bid proposal, the City shall receive cash, a cashier's check, certified check or bid bond, executed on the prescribed form, in an amount not less than ten (10) percent of the total bid price payable to the City of Eastvale. The cash, cashier's check, certified check or bid bond shall be given as a guarantee that the successful hidder will enter into a written as a guarantee that the successful bidder will enter into a written contract within ten (10) days after being requested to do so and will be considered as the stipulated amount of liquidated damages in the event the bidder is unable to or refuses to execute a contract for the work. Upon an award to the successful bidder, the security of unsuccessful bidders shall be returned in a reasonable period of time. Bidders are hereby notified that in accordance with the provisions of Public Contracts Code section 22300, securities may be substituted for any monies, which the City may withhold pursuant to the terms of this Contract to ensure performance.

of this Contract to ensure performance.

If the bidder elects to provide a bid bond, the bond shall be furnished by a company that is authorized and licensed by the Insurance Commissioner as an "admitted surety insurer." Bid Security shall be submitted as follows:

submitted as follows:

• Paper Hard Copy Bid Bond. If the Bidder's Bid Security is in the form of a hard copy of the Bid Bond, the original copy Bid Bond, along with the Attorney-In-Fact Certificate and Surety Resolutions attesting to the appointment and authority of the Attorney-In-Fact must be mailed and received by the City of Eastvale before the latest date/time for submitting Bid Proposals. If the hard copy Bid Bond is received by the City after the latest date/time for submitting Bid Proposals will result in rejection of the Bidder's Bid Proposal for non-responsiveness. The submitted hard copy Bid Bond must include original signatures of the Bidder/Principal, Surety Attorney-In-Fact and Notary Public. Bid Security in the form of a hard copy Bid Bond must be mailed by the Bidder to the Public Works Department in a sealed envelope wit the exterior prominently marked with the Bidder's name, Project Name and Bid Number. The City of Eastvale Public Works Department address is:

12363 Limonite Ave Suite 910

Eastvale, CA 91752

• Electronic Bid Bond. Bid Security may be submitted in the form of a verified electronic Bid Bond. If an electronic Bid Bond is submitted as the Bid Security, the electronic Bid Bond will be accepted only if the electronically issued Bid Bond is in the form and content included with the Contract Documents and issuance of the electronic Bid Bond is verified through Sustavana (http://www.surety/2000.com/). with the Contract Documents and issuance of the electronic Bid Bond is verified through Surety2000 (http://www.surety2000.com/). Bidder submitting an electronic Bid Bond are solely responsible for completing Surety2000 registration requirements and payment of Surety2000 fees and charges. The City will accept electronic Bid Bonds in satisfaction of Bid Security requirements as an accommodation to Bidders. The City is not responsible to Bidders for: (i) Surety2000 acts or omissions; (ii) the complete/timely verification of electronically issued Bid Bonds; or (iii) any other errors in the electronically issued Bid Bond.

. Construction License The successful bidder must possess a current Class A Contractor's License issued by the State of California to cover all of the work to be performed under this project.

performed under this project.
A-6. Award
The award shall be made to the lowest responsible bidder submitting the lowest responsive <u>base</u> bid. The award of Contract will be made by the City Council. The Contractor shall execute the Contract within seven (7) calendar days of Council award. The City shall issue Notice to Proceed within ten (10) calendar days after the Council Award.
Project schedule is of the essence and Contractor shall make all efforts to meet contract construction completion as listed in this Project contract. To ensure that all documentation is completed for the Cal Recycle requirement described in the technical specifications, all asphalt rubber hot mix (ARHM) work shall be completed no later than December 31, 2023.
The City reserves the right to waive any irregularity in the proposals.

The City reserves the right to waive any irregularity in the proposals. No bid may be withdrawn for a period of sixty (60) days after the opening of bids.

A-7. Rejection of Bids
The City reserves the right to reject any and all bids. Any bid not conforming to the intent and purpose of the Contract documents may be rejected. The City reserves the right to make all awards in the best interest of the City.

A-8. Disqualification of Bidder

If there is a reason to believe that collusion exists among any bidders, none of the bids of the participants in such collusion will be considered and the City may likewise elect to reject all bids received.

ana The City may likewise elect to reject all bids received.
A-9. Relief of Bidder
Attention is directed to the provisions of Public Contracts Code section 5101 and following, concerning relief of bidders and in particular to the requirements therein that if the bidder claims a mistake was made in his bid, the bidder shall give the City written notice, within five (5) calendar days after the opening of bids of the alleged mistake, specifying in the notice, in detail, how the mistake occurred. occurred. A-10. Bonds

The successful bidder will be required to furnish, prior to the performance of any work hereunder, a payment bond in an amount equal to one hundred percent (100.0%) of the Contract price, and a equal to one hundred percent (100.0%) of the Contract price, and a faithful performance bond in an amount equal to one hundred percent (100.0%) of the Contract price. The bonds must be approved by the City. Each bond must be furnished by a company, acceptable to the City, that is authorized and licensed by the Insurance Commissioner as an "admitted surety insurer" and which maintains at least one officer in California for conducting business. Prior to such approval, the Surety shall provide the City with at least one of the following: (1) a print-out of information from the web-site of the Department of Insurance confirming the Surety is an admitted surety insurer and attaching it to the bond; or (2) a certificate from the Riverside County Clerk that the certificate of authority of the Surety has not been surrendered, revoked, cancelled, annulled or suspended and confirming that the Surety is an admitted surety and attaching the certificate to the bond. (See Cal. Code Civ. Proc. Code § 995.311).

The Press-Enterprise Published: 9/1, 9/8/23

NOTICE OF PREPARATION (NOP) FOR AN ENVIRONMENTAL IMPACT REPORT

A Notice of Preparation (NOP) has been prepared by the City of Wildomar for the City of Wildomar Proposed General Plan Environmental Impact Report (EIR) (proposed project). The NOP is available for public review and can be downloaded from the City of Wildomar's website at https://envisionwildomar?

of Wildomar's website at https://envisionwildomar2040.com/. The purpose of this NOP is to fulfill legal notification requirements, and to inform the public and Responsible and Trustee Agencies that an EIR is being prepared for the City's Proposed General Plan. This NOP solicits agency and interested party concerns regarding the potential environmental effects of implementing the proposed Project and EIR

his NOP solicits agency and interested party concerns regarding the potential environmental effects of implementing the proposed Project and EIR.

Proposed Project.
The City of Wildomar's proposed General Plan will provide the concommodate the City's growing population over the 20-year planning framework for the improvements needed to accommodate the City's growing population over the 20-year planning of accommodate the City's growing population over the 20-year planning of accommodate the City's growing population over the 20-year planning of accommodate the City's growing population over the 20-year planning of accommodate the City's growing population over the 20-year planning of accommodate the City could potentially result in a growth of 8,992 dwelling of accommodate the City of wildow year). The proposed General Plan will identify loops to 2040 (buildout year). The proposed General Plan will identify ground rules for development. The City has elected to include in its proposed General Plan:

(1) Land Use and Design, (2) Circulation and Mobility, (3) Recreation and Community Services, (4) Open Space and Conservation, (5) Noise, and (6) Economic Development. The Zoning Ordinance and map will also be updated to reflect the changes in the proposed General Plan.

This transmittal constitutes the official NOP for the EIR and Serves as a request for environmental information that you or your organization believe should be included or addressed in the proposed Project. Purpose of this NOP is to fulfill legal notification requirements and inform the public and CEQA Responsible and Trustee Agencies and the proposed of the Notice of Preparation (NOP):

The purpose of this NOP is to fulfill legal notification requirements and inform the public and CEQA Responsible and Trustee Agencies and the proposed project. Responses to this NOP that specifically focus on tenvironmental issues are of particular interested party concerns and party concerns and the proposed project. Responses to this NOP should be submitted to the p

(951) 677-7751, Ext. 213; mbassi@cityofwildomar.org Public Scoping Meeting:
A public scoping meeting will be conducted to provide the public with the opportunity to learn more about the proposed project and to provide an opportunity for a full discussion of the environmental issues that are important to the community. The scoping meeting will include a presentation of the proposed project and a summary of the environmental issues to be analyzed in the EIR. Following the presentation, interested agencies, organizations, and members of the public will be encouraged to present views concerning the environmental issues that should be included in the EIR.

environmental issues that should be included in the EIR.

The oral and written comments provided during the meeting will assist the City in scoping the potential environmental effects of the project to be addressed by the EIR. The scoping meeting will be held via Zoom on Monday, September 25, 2023, at 5:00 PM:

Join from a PC, Mac, iPad, iPhone, or Android device:

Please click this URL to join: https://us06web.zoom.us/j/84353777805 Meeting ID: 84353777805#

Or iPhone one-tap: + 1- 669-444-9171 Published: September 6, 2023 The Press-Enterprise

The Press-Enterprise Published: 9/8/23



CITY OF MORENO VALLEY NOTICE OF PUBLIC COMMENT PERIOD 2022/2023 CAPER

As a recipient of Community Development Block Grant (CDBG), HOME Investment Partnerships Program (HOME) and Emergency Solutions Grants Program (ESG) funds, the City of Moreno Valley (City) is required to prepare a Consolidated Annual Performance Evaluation Report (CAPER) for the period of July 1, 2022, through June 30, 2023. Pursuant to 24 CFR 91.520, the City will submit the CAPER to the U.S. Department of Housing and Urban Development (HUD) by September 28, 2023. The purpose of the CAPER is to provide the City of Moreno Valley with an opportunity to annually evaluate its overall progress in carrying out priorities and objectives identified in the City's HUD-approved 2018-2023 Consolidated Plan and 2022 Annual Action Plan and to report the progress to HUD and the citizens of Moreno Valley.

The City actively encourages ongoing citizen participation and feedback. The CAPER is available for public review and comment for fifteen (15) days from September 8, 2023, through September 22, 2023, ending at 5 p.m. PST. To view the CAPER in its entirety, please visit the City's website at www.moval.org and click on Departments/ Financial & Management Services and under the Grants & Programs Financial & Management Services and under the Grants & Programs menu click on the Grants Monitoring and Administration link and choose the Grant Reports tab to find the 2022-23 Consolidated Annual Performance Evaluation Report . All residents are invited to comment on the CAPER by phone or e-mail during the fifteen-day comment period of September 8, 2023, through September 22, 2023. During the fifteen-day period, comments must be submitted to the Grants Division at grantadmin@moval.org. Anyone interested in providing comments or additional information may contact the City of Moreno Valley's Grants Division as provided below:

City of Moreno Valley City Manager's Office Aftn: Grants Division 14177 Frederick Street Moreno Valley, CA 92553 Phone: 951.413.3450 Email: grantadmin@moval.org

Upon completion of the fifteen-day comment period, the CAPER will be revised to include a summary of comments received and forwarded to the regional HUD Office.

Upon request, this invitation public notice will be made available in appropriate alternative formats to persons with disabilities, in compliance with the Americans with Disabilities Act of 1990. Any person with a disability who requires a modification or accommodation in order to participate in these activities should direct such requests to, James Verdugo, Building Division Manager/
Chief Building Official, at 951.413.3350 at least 72 hours before
the activity. The 72-hour notification will enable the City to make
reasonable arrangements to ensure accessibility and participation.

The Press-Enterprise
Published: 9/8/23

NOTICE OF PETITION TO ADMINISTER ESTATE OF Roy or Theresa Reed **CASE NO. PRR12202564**

To all heirs, beneficiaries, creditors, contingent creditors, and persons who may otherwise be interested in the will or estate, or both, of: Roy or Theresa Reed

A PETITION FOR PROBATE has been filed by Royce Reed in the Superior Court of California, County of Riverside.

THE PETITION FOR PROBATE requests that Royce Reed be appointed as personal representative to administer the estate of the decedent. THE PETITION requests authority

to administer the estate under the Independent Administration Estates Act with full authority . (This authority will allow the personal representative to take actions without obtaining many approval. Before taking court certain very important actions, however, the personal representative will be required to give notice to interested persons unless they have waived notice or consented to the proposed action.) The independent administration authority will be granted unless an interested person files an objection to the petition and shows good cause why the court should not grant the authority.

A HEARING on the petition will be held on 10/23/2023 at 8 am in Dept. Probate Room No: 8 located at 4050 MAIN STREET RIVERSIDE CA 92501 Probate

IF YOU OBJECT to the granting of the petition, you should appear at the hearing and state your objections or file written objections with the court before the hearing. Your appearance may be in person or by your attorney.

IF YOU ARE A CREDITOR or a

contingent creditor of the decedent, you must file your claim with the court and mail a copy to the personal representative appointed by the court within the later of either (1) four months from the date of first issuance of letters to a general Probate Code.

Other California statutes and legal authority may affect your rights as a creditor. You may want to consult with an attorney knowledgeable in California law.
YOU MAY EXAMINE the file kept

by the court. If you are a person interested in the estate, you may file with the court a Request for Special Notice (DE-154) of the filing of an inventory and appraisal of estate assets or of any petition or account as provided in Probate Code section 1250. A Request for Special Notice form is available from the court clerk.

Petitioner In Pro Per: Royce Reed 5716 Newton Jurupa valley California 92509,

Telephone: (951) 232-9891 9/8, 9/9, 9/15/23 **PE-3735186#**

THE PRESS ENTERPRISE

NOTICE OF REQUEST FOR PROPOSALS/QUALIFICATIONS

Notice is hereby given that proposals will be accepted by the South Coast Air Quality Management District, 21865 Copley Drive, Diamond Bar, CA 91765 for

Management District, 21865 Copley Drive, Diamond Bar, CA 91765 for the following:

P2024-03 Management Firm to Operate South Coast AQMD's Diamond Bar Headquarters Cafeteria Mandatory Bidder's Conference 9/21/23. Please contact Alice Yang at 909- 396-2366 by close of business on Wednesday 9/20/23, if you plan to attend. Closing Date: 10/4/23 2:00 PM Contact: Alice Yang (Staff Specialist) 909-396-2366 / Vickie Leung (Business Services Manager) 909-396-3027

Q2024-02 Mailing Services Closing Date: 10/4/23 2:00 PM Contact: Eric Washington, Mail (Subscriptions Services Supervisor) 909-396-2290

The RFP/RFQ may be obtained through the Internet at: http://www.aqmd.gov/nav/grants-bids

If you have questions or would like a copy of the RFP/RFQ mailed to you, call the contact person.

It is the policy of the South Coast AQMD to ensure that all businesses including a principle of the south country of the including minority-owned businesses, women-owned businesses, disabled veteran-owned including

businesses, and small businesses have a fair and equitable opportunity to compete for and participate in South Coast AQMD contracts.

South Coast AQMD Procurement Unit

9/8, 9/13/23 PE-3736115# THE PRESS ENTERPRISE

Place a classified ad 24/7 https://marketplace.socal adsonline.com/scnq

excelsiorcalifornia.com

Redacción de Excélsion

Ya es una tradición para quienes viven lejos del suelo azteca y del istmo centroamericano: El celebrar a lo grande sus fiestas patrias. Este 2023 no es la excepción y las celebraciones no se hacen cenere.

Este 2023 no es la excepción y las celebraciones no se hacen esperar. Desde el tradicional grito
en el Ayuntamiento de Los
Angeles, los coloridos desfiles patrios en el Este de LA
y en Pico Union, además los
conciertos en los recintos
musicales del área se avecinan para este fin de semana y el siguiente.
En su edición número 77,
el Desfile y Festival Anual
del Día de la Independencia
de México en el Este de Los
Angeles se llevará a cabo el
domingo 10 de septiembre
de 2023 a las 10:00 A.M., de
acuerdo a un comunicado
en
Este año el festival tendrá la temática de empode-

Este año el festival ten-drá la temática de empode-ramiento a la mujer latina dedicado al legado de la Su-pervisora del Distrito 1 Glo-ria Molina. El festival es organizado por el Comité Mexicano Cí-vico Patriótico (CMCP), el

vico Patriótico (CMCP), e cual celebra 92 años de ha etial celebra 92 anos de na-berse fundado, y que este año calculan la participa-ción de 1,500 personas y más de 100 módulos en la alineación del desfile.

El grito

El 15 de septiembre en
la ciudad de Los Ángeles
se realizará la celebración
anual de El Grito, conmemoración de la Independencia de México. Este
evento es organizado por
Mônica Rodríguez, nativa
de Los Ángeles y Madrina
de este año, y conceja del
Distrito 7.
El evento, que estará

Distrito 7.

El evento, que estará abierto al público y de forma gratuita, se llevará a cabo en las históricas escaleras del Ayuntamiento de Los Ángeles ubicado en

iA celebrar las fiestas patrias!

Con gritos, desfiles y hasta conciertos

Guía de eventos para celebrar la independencia de México y Centroamérica en el Sur de California



Asistentes sostiene banderas de El Salvador durante el desfile de la Independencia Centroamericana 2017.

200 North Spring Street, Los Ángeles y en Gloria Molina Grand Park de 5

pm a 11 pm.
Esta tradición recrea el
histórico Grito de Dolores por parte del consul mexi-cano en Los Ángeles y fun-cionarios de la ciudad, con-memorando el llamado a las armas de Miguel Hi-

dalgo en 1810 que inició la Guerra de Independencia de

Guerra de Independencia de México. El Grito contará con presentaciones en vivo de Banda Machos, Las Coli-brí, Las Cafeteras y Banda Las Angelinas.

Centro America unida



Ángeles, California. Este año se llevará a cabo el domingo 10 de septiembre de 2023 a las 10:00 A.M.

por su parte, llenarán de m Los Ángeles. Concluye música alegre, bailes y ma- non un Festival centroamenifestaciones culturales ricano en el Parque MacArpropias de sus pueblos el thur.

próximo domingo i'r de ser.

próximo doningo il caste-tiembre. El desfile como es cos-tumbre arranca a las 11:00 a.m. en las intersecciones del bulevar Pico y las ca-lles Normandie y Vermont

Conciertos

Y aunado a la Banda Machos en el tradicional Grito, ahora parte de las tradiciones por la inde-pendencia mexicana in-

FL DATO:

Esta es la lista de conciertos locales: **Quién:** Carin Leon Cuándo: 7 de Dónde: Honda Center

Quién: Maluma Cuándo: 9 de Septiembre Dónde: Kia Forum

Quién: Los Angeles Azules

Septiembre Dónde: Toyota Arena Quién: Alejandro

Cuándo: 10 de Dónde: Honda Center

Quién: Los Angeles

Cuándo: 14 de Septiembre Dónde: YouTube

Quién: Maluma Cuándo: 15 de Septiembre Dónde: Toyota Arena

Quién: Los Temerarios

Septiembre Dónde: Toyota Arena Quién: Carin Leon

Cuándo: 16 de Dónde: Crypto Arena

cluye las celebraciones mu-sicales que en esta ocasión traen a varios artistas al Sur de California. Los artistas mexicanos Alejandro Fernandez, Ca-rin León, Los Ángeles Azu-les, Los Temerarios y hasta el colombiano, Maluma, ten-dran conciertos en el Sur de Califórnia para celebrar la independencia de México.

ortunidades de empleo

In Sayma Ana, contact Michael at romanental Engineer (ide environmental and geotechnicz meering services, Mail resume to lo narch Drive, Irvine, CA 92618, No calls stment Associate in Irvine, CA Minnt: Bach deg, in Bus. Admin, Fin or, or, rel. Mail resume to Antaloh more of the Control of t

25. No calls

26. No calls

26. No calls

26. Stage of the call of

Trouble Architectural designs for various inhabitural designs for various inhabiturature sand engineering projects and pro

TECHNICAL

Nobody Beats Our Coverage.

REGISTER

ocregister.com/subscribe

Noticias legales | Noticias lega

Ciudad de Hemet AVISO DE DISPONIBILIDAD

La Ciudad de Hemet anuncia la disponibilidad del Informe Preliminar de Desempeño Anual Consolidado y de Evaluación (CAPER). El CAPER balo el programa de Community Development Black Grant (CDBC), administrado por el Departamento de Vivienda y Desarrollo Urbano conocido como (HUD). El CAPER cubre el periodo 1 de julio 2022 al 30 de junto de 2023. [Unio de 2023.]

El CAPER describe el progreso realizado en el logro de las metas establecidas en el Plan Consolidado del Año 2020-2024 y el Plan de Acción para el Programa del Año 2022/23. El Informe preliminar CAPER incluirá: 1) información sobre la carridad de tondes invertidas en los traves de la inversión de estas fondes; 3) meditas adoptadas para fomentar atirmativamente la vivienda justa; y 4) atra información pertinente al a situación del los proyectos financiados con subsidios administrados por la Ciudad de Hemet que afectan las necesidades de vivienad y desarrolla comunitario local.

El informe preliminar de CAPER estará disponible al público durante 15 dias a portir del 12 de septiembre 2023 hasta el 26 de septiembre 2023. Ciudadans pueden ver cosìos del informe a la poglind de inferente de la Ciudadans pueden ver cosìos del informe a la poglind de inferente de la Subvencion de Bioque de Desarrollo de Comunidad o en el edificio de la ciudad de Hemert, 445 E. Florida Avenue, Hemer, California, 2523.

se invita al pública a remitir comentarios por escrito sobra el desamacio de la Ciudad bolo este programa de subvenciones. Todos los comentarios escritos deben ser recibidos a más tardar a las 12 del mediodia del martes 26 de septiembre del presente en 46 E. Florida Avenue, Hemel, Ciudad, incluyendo todos los comentarios recibidos por el público, serán enviados a 140 a más tardar el 28 de septiembre del 2023.

Sites ...

Sites ... **ESTATE SALE**

RIVERSIDE APTS 1BR from \$1 400 ISA 951-784-1128 2BR from \$1850 Shirlen 951.680.994: Katelynn 686.0186 Se Habla Espanol. Free Credit Check * (951) 264-6296

coverage in Sports

IF YOU'RE **BUYING OR SELLING** A CAR IN ORANGE COUNTY,

Beats Our Coverage.



OC's Best Interactive Tools to Buy and Self

OCREGISTER.COM/CARS OC's Foremost Automotive Expert

AVISO DE PERIODO D MORENO VALLEY E COMENTARIOS PÚBLICOS

Como receptora de fondos de la Subvención en Bloque para el Desarrollo Comunitario (CDBG), Programa de la Asociación de Inversión HOME (CDBG), Programa de la Asociación de Inversión HOME (CBG) la Cludad de More al Cubra de Carlo (CBG) la Cludad de More al Cubra de Carlo (CBG) la Cludad de More al Carlo (CBG) la Cludad de More al Carlo (CBG) la Cludad de More al Carlo (CBG) la Cludad de 2023. Conforme con 24 CR per aporta de la Cludad de Carlo (CBG) (CB

de Moreno Valley.

La Ciudad fomenta activamente los comentarios y la participación continua de los ciudadanos. El CAPER está disponible para revisión y comentarios publicos durante quince (15) días desde el 8 de septiembre de 2023 hasta el 27 de septiembre de 2023, finalizando a los 5 p.m. PST. Para ver el CAPER en su totalladad, visite la pedina web de la Ciudad en Services y en la opción Grants & Programs haga clic en el enlace Grants Monitorina and Administration y ellía la pestaná titulada "Grant Reports" para encontrar el Informe Anual Consolidada de Evaluación del Desembero 2022. Se invitar a todas los residentes a comentar sobre de comentarios de quince dios del 8 de septiembre de 2023 de comentarios deben enviarse a la División de Subvenciones a grantadmingimoval cras información del consolidado de la Cudad de Subvenciones de la Ciudad de Moreno Valley como se indica a Continuación:

City of Moreno Valley City Manager's Office Attn: Grants Division 14177 Frederick Street Moreno Valley, CA 92553 Phone: 951.413.3450 Email: grantadmin@moval.org

apletado el período de comentarios de quince días, el CAPER lo para incluir un resumen de los comentarios recibidos y a Oficina regional de HUD.

Al pedirlo, este viso público de invitación estará disponible en formatos alternativos apropiados para las personas con discapacidades, en conformidad con Americana with Disabilities Act of 1996. Cualquier conformidad con Americana with Disabilities Act of 1996. Cualquier adaptación para participar en estas actividades debe dirigir dichas solicitudes a James Verdugo, Building División Manager/Chief Building conformativa de la conformación de 72 horas permitirá a la Ciudad hacer arregles razanables para participar la accessibilidad y la participación en esta reunino a



To subscribe, call 1.877.450.5772